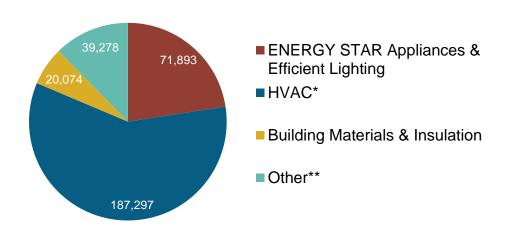
# California Energy Efficiency Jobs in America



#### What are EE Jobs?

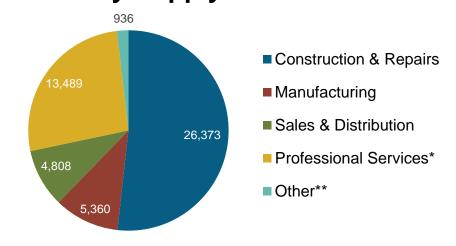
Delivery of goods and services that lower energy use by improving technologies, appliances, buildings, and energy systems.

## **Jobs by Sector**



<sup>\*</sup>Heating, Ventilation, Air Conditioning of higher than standard efficiency/renewable heating & cooling \*\*Other such as energy audits, building certifications, and software services

Firms by Supply Chain



<sup>\*</sup>Professional services includes finance/accounting, architecture, engineering, R&D, etc.

In California, EE Jobs Comprise:

19% of All Construction Jobs

34% of All Energy Sector Jobs

11% of California residents employed in EE are Veterans

Presented by:



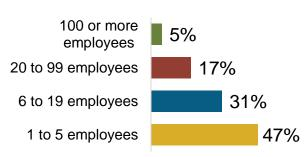


1

<sup>\*\*</sup>Other such as maintenance, and business and nonprofit organizations

## 50,967 Energy Efficiency Businesses

### Firm Size





## Where are EE Jobs?

| Congressional |        |          |        | Metropolitan Areas                |        |  |
|---------------|--------|----------|--------|-----------------------------------|--------|--|
| District      | Jobs   | District | Jobs   | Area                              | Jobs   |  |
| 1             | 8,428  | 28       | 8,420  | Bakersfield                       | 4,706  |  |
| 2             | 11,789 | 29       | 2,638  | Chico                             | 2,050  |  |
| 3             | 6,585  | 30       | 6,214  | El Centro                         | 796    |  |
| 4             | 7,406  | 31       | 2,506  | Fresno                            | 6,454  |  |
| 5             | 4,424  | 32       | 3,839  | Hanford-Corcoran                  | 442    |  |
| 6             | 6,402  | 33       | 11,583 | Los Angeles-Long Beach-Santa Ana  | 99,368 |  |
| 7             | 3,624  | 34       | 5,514  | Madera                            | 771    |  |
| 8             | 4,558  | 35       | 5,526  | Merced                            | 921    |  |
| 9             | 4,688  | 36       | 4,727  | Modesto                           | 3,222  |  |
| 10            | 3,836  | 37       | 4,094  | Napa                              | 1,619  |  |
| 11            | 9,753  | 38       | 4,207  | Oxnard-Thousand Oaks-Ventura      | 6,679  |  |
| 12            | 16,313 | 39       | 7,636  | Redding                           | 1,927  |  |
| 13            | 8,112  | 40       | 2,464  | Riverside-San Bernardino-Ontario  | 24,317 |  |
| 14            | 6,940  | 41       | 5,359  | Sacramento-Arden-Arcade-Roseville | 19,321 |  |
| 15            | 5,308  | 42       | 3,429  | Salinas                           | 3,132  |  |
| 16            | 5,089  | 43       | 3,246  | San Diego-Carlsbad-San Marcos     | 34,364 |  |
| 17            | 10,006 | 44       | 1,867  | San Francisco-Oakland-Fremont     | 54,308 |  |
| 18            | 6,571  | 45       | 14,140 | San Jose-Sunnyvale-Santa Clara    | 18,954 |  |
| 19            | 3,161  | 46       | 2,721  | San Luis Obispo-Paso Robles       | 4,539  |  |
| 20            | 3,884  | 47       | 3,821  | Santa Barbara-Santa Maria-Goleta  | 5,850  |  |
| 21            | 4,128  | 48       | 5,360  | Santa Cruz-Watsonville            | 2,389  |  |
| 22            | 2,795  | 49       | 12,029 | Santa Rosa-Petaluma               | 6,086  |  |
| 23            | 3,317  | 50       | 5,022  | Stockton                          | 3,775  |  |
| 24            | 10,959 | 51       | 5,964  | Vallejo-Fairfield                 | 2,192  |  |
| 25            | 5,148  | 52       | 9,133  | Visalia-Porterville               | 2,027  |  |
| 26            | 3,699  | 53       | 1,702  | Yuba City                         | 874    |  |
| 27            | 8,456  |          |        | Rural                             | 7,461  |  |





