ENERGY EFFICIENCY JOBS IN AMERICA

2.25 MILLION AMERICANS WORK IN ENERGY EFFICIENCY



SEPTEMBER 2018



#EEJOBSINAMERICA



Energy Efficiency Jobs in America

September 2018



Contents

Introduction and Overview Alabama Alaska Arizona Arkansas California Colorado Connecticut Delaware **District of Columbia** Florida Georgia Hawaii Idaho Illinois Indiana lowa Kansas Kentucky Louisiana Maine Maryland Massachusetts Michigan Minnesota Mississippi

Missouri Montana Nebraska Nevada **New Hampshire New Jersey New Mexico** New York North Carolina North Dakota Ohio Oklahoma Oregon Pennsylvania Rhode Island South Carolina South Dakota Tennessee Texas Utah Vermont Virginia Washington West Virginia Wisconsin Wyoming

ENERGY EFFICIENCY JOBS IN AMERICA¹ 2.25 MILLION AMERICANS WORK IN ENERGY EFFICIENCY

ENERGY EFFICIENCY—AMERICA'S JOB POWERHOUSE

Across every time zone, state, county, and even zip code, energy efficiency solutions are creating new economic opportunities. Whether it's new efficient technologies spurring brand-new companies or established businesses expanding, America's job growth is being powered by energy efficiency.

Energy efficiency added the most new jobs in 2017 of the entire energy sector. Its workers now outnumber elementary and middle school teachers and are nearly double those in U.S. law enforcement. In fact, there are now as many energy efficiency workers as there are waitstaff in U.S. bars and restaurants.

A BIGGER PICTURE

This report focuses solely on the energy sector of the economy. Jobs in retail trade, vehicle efficiency-related work, and the 4.2 million jobs related to efficient manufacturing processes are excluded from these numbers.

	IN PERSPECTIVE
No. 1	Energy efficiency is the fastest growing jobs sector in energy, accounting for half of the entire energy industry's job growth (133,000) in 2017
11 %	of energy efficiency jobs held by veterans, greater than the national average of veterans in the workforce (6%)
315	manufacturing jobs in energy efficiency, an increase of nearly 10% in 2017 alone
2X	Energy efficiency employs twice as many workers in the USA as all fossil fuel sectors combined

PRESENTED BY



WWW.E2.ORG @E2ORG #EEJOBSINAMERICA



WWW.E4THEFUTURE.ORG @E4THEFUTURE #FACESOFEE

TOP 10 STATES FOR ENERGY EFFICIENCY JOBS

RANK	STATE	TOTAL	ENERGY STAR & EFFICIENT LIGHTING	HVAC, RENEWABLE HEATING & COOLING	ADVANCED BUILDING MATERIALS/ INSULATION	OTHER*
1	California	310,433	69,011	183,278	18,677	39,468
2	Texas	154,565	57,203	63,074	20,152	14,135
3	New York	117,339	35,184	38,030	7,305	12,666
4	Florida	112,620	30,757	66,614	31,167	8,236
5	Illinois	86,916	12,416	7,619	7,440	13,782
6	Massachusetts	84,556	13,637	58,558	10,811	8,501
7	Michigan	84,052	14,009	41,252	48,643	18,856
8	North Carolina	84,020	42,223	34,206	5,885	10,243
9	Ohio	79,653	15,487	31,034	19,718	4,878
10	Virginia	76,621	19,939	30,092	10,568	16,022

ENERGY EFFICIENCY NOW EMPLOYS MORE WORKERS THAN THE FOSSIL FUEL INDUSTRY IN 40 STATES AND THE DISTRICT OF COLUMBIA



*Other such as energy audits, building certifications, and software services

SEPTEMBER 2018 E2FS: 18-08-B

ENERGY EFFICIENCY JOBS IN AMERICA

POLICY LEADERSHIP

To continue creating hundreds of thousands of jobs for Americans across all states and counties,

CONGRESS MUST:

- 1. Properly fund smart efficiency policies (which historically enjoy robust bipartisan support)
- 2. Invest in infrastructure, e.g., interval meters to enable data analytics and boost grid resilience
- 3. Renew the Commercial and Residential building tax credits
- 4. Fund strong State Energy Program and Weatherization Assistance Programs
- 5. Maintain and protect high quality ENERGY STAR brand

State leadership on energy efficiency plays a vital role in driving America's energy economy.

STATE POLICYMAKERS MUST SUPPORT:

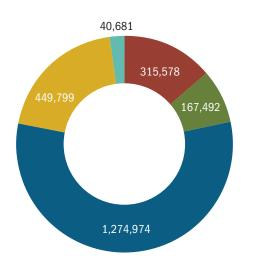
- 1. Strong energy efficiency standards with consistent funding
- 2. Broader use of performance contracting in public buildings
- 3. Innovative commercial and residential PACE programs
- 4. Modernization of utility regulation with revenue protection, decoupling, performance rates and ability to earn a profit on procurement of energy efficiency as a service.

ENERGY EFFICIENCY JOBS—WHERE ARE THEY?

Energy efficiency workers do much more than reduce energy use. They improve operations of existing buildings, and they design and build a better future. Consumers, municipalities, and business owners incorporate lower energy consumption options into everyday procurement decisions; in homes, offices, schools, and municipal infrastructure. Squeezing out waste drives EE job creation.



To meet "real people" working in energy efficiency jobs around the country, follow #FacesOfEE on social media channels, and tweets by @FacesOfEE



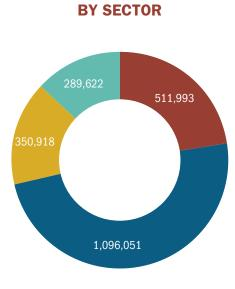
ACROSS INDUSTRIES

BY SUPPLY CHAIN

- Manufacturing 14%
- Sales & Distribution 7%
- Construction & Repairs 57%
- Professional Services* 20%
- Other** 2%

*Professional Services includes finance/accounting, architecture, engineering, R&D, etc

****Other** such as maintenance, and business and nonprofit organizations



ACROSS TECHNOLOGIES

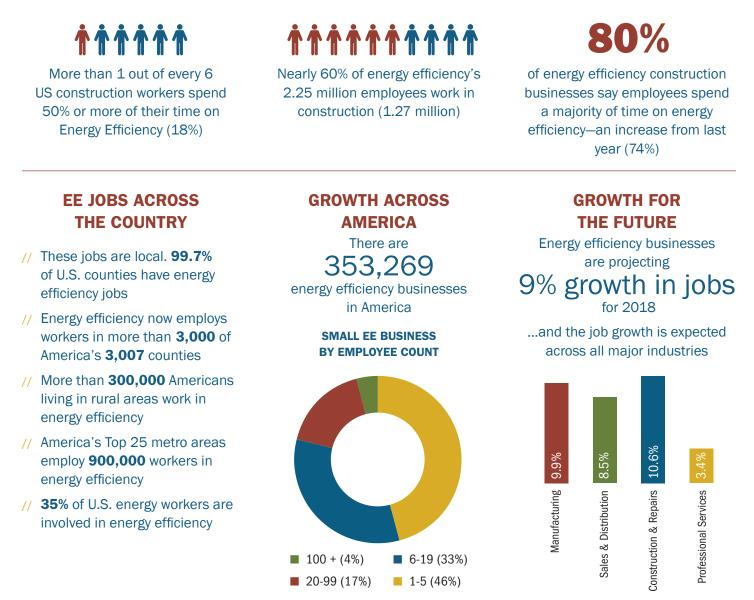
- ENERGY STAR Appliances & Efficient Lighting – 23%
- HVAC* 49%
- Building Materials & Insulation 16%
- Other** 13%

*Heating, Ventilation, Air Conditioning of higher than standard efficiency/renewable heating & cooling

**Other such as energy audits, building certifications, and software services

ENERGY EFFICIENCY JOBS IN AMERICA

MORE ENERGY EFFICIENCY = MORE CONSTRUCTION JOBS



WHAT DO ENERGY EFFICIENCY WORKERS DO?

Among other vital tasks and endeavors that are essential across the U.S., energy efficiency workers:

- // Manufacture and install high efficiency systems, windows, and insulation in existing & new homes, commercial & industrial buildings
- // Construct high performance buildings meeting LEED Certification
- // Upgrade and repair heating, air conditioning and ventilation (HVAC) and water heating equipment
- // Install energy-saving LED lighting
- // Manufacture and install ENERGY STAR-certified appliances, lighting, ceiling fans, commercial cooking equipment, refrigerators, boilers
- // Save money for businesses, homeowners, schools, states, counties, municipalities, U.S. armed forces, and more

ENERGY EFFICIENCY JOBS IN AMERICA

511,933 JOBS

ENERGY STAR Appliances & Efficient Lighting

- // +7% growth rate
- // Includes household and commercial appliances, e.g., refrigerators, dishwashers, ceiling fans, and various advanced lighting types; ENERGY STAR market penetration continues to increase
- // More jobs than real estate brokers and sales agents combined

350,918 JOBS

Building Materials & Insulation

- // 270,000+ jobs in construction and manufacturing
- // Advanced materials create higherperformance buildings; recycled materials mitigate waste stream issues, among other benefits
- // Outnumbers all U.S. pharmacists

1,096,051 JOBS

HVAC (Heating Ventilation & Air Conditioning)

- // +5.6% growth rate
- // Heating, Ventilation, Air Conditioning of higher than standard efficiency. Includes renewable heating and cooling technologies
- // More than all of America's legal workers combined, including lawyers, court reporters, judges, and paralegals

289,622 JOBS

Vital Energy Efficiency Services

- 7 208,000 jobs in construction and manufacturing
- // Includes energy audits, building certifications, and software services
- // More than all athletes, coaches, umpires and referees, scouts, and other sports officials combined

ABOUT THE REPORT

The job numbers come from the national <u>2018 U.S. Energy and Employment Report</u> (USEER), which focuses on all energy jobs. The USEER analyzes data from the U.S. Bureau of Labor Statistics (BLS) Quarterly Census of Employment and Wages (QCEW) to track employment across many energy production, transmission, and distribution subsectors. In addition, the 2018 USEER relies on a unique supplemental survey of 23,000 business representatives across the U.S. Created and conducted by BW Research and approved by the Office of Management and Budget and U.S. Department of Energy (DOE), this survey is used to identify energy-related employment within key subsectors of the broader industries as classified by the BLS and to assign them into their component energy and energy efficiency sectors.

For further questions regarding this report, visit the Energy Efficiency Jobs in America FAQ at www.e2.org/eejobsamerica/faq or contact E4TheFuture or E2 directly.



ABOUT E4TheFuture

E4TheFuture is dedicated to bringing clean, efficient energy home for every American and promotes energy solutions to advance climate protection and economic fairness. Visit www.E4TheFuture.org



ABOUT E2

E2 is a national, nonpartisan group of business leaders, investors and others who advocate for smart policies that are good for the environment and good for the economy. Visit www.e2.org

[OW] RESEARCH PARTNERSHIP

ABOUT BW Research

BW Research Partnership is a full-service, economic and workforce research consulting firm with offices in Carlsbad, California and Wrentham, Massachusetts. It is the nation's leading provider of accurate, comprehensive energy and clean energy research studies, including the United States Energy and Employment Report (USEER), National Solar Jobs Census, wind industry analyses for the National Renewable Energy Laboratory and the Natural Resources Defense Council, and state-level clean energy reports for Massachusetts, New York, Illinois, Vermont, Iowa, Rhode Island, Florida, and Missouri, among others.

ENDNOTES

1 Unless otherwise stated, all data are from the 2018 U.S. Energy and Employment Report, May 2018, by NASEO and EFI (see Pages 15-17 for methodology details). This methodology -- adopted by the U.S. Dept. of Energy for its 2017 U.S. Energy and Employment Report, approved by the Office of Management and Budget and grounded on data collected by the Bureau of Labor Statistics -- provides the broadly accepted best accounting of all U.S. energy workers.

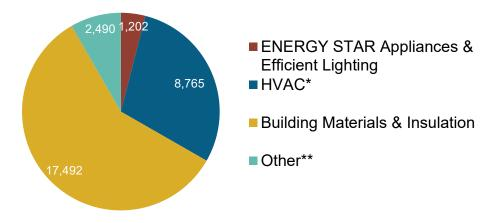
Alabama Energy Efficiency Jobs in America



What are EE Jobs?

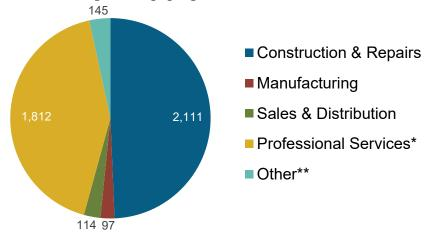
Delivery of goods and services that lower energy use by improving technologies, appliances, buildings, and energy systems.

Jobs by Sector



*Heating, Ventilation, Air Conditioning of higher than standard efficiency/renewable heating & cooling **Other such as energy audits, building certifications, and software services

Firms by Supply Chain



*Professional services includes finance/accounting, architecture, engineering, R&D, etc. **Other such as maintenance, and business and nonprofit organizations

In Alabama, EE Jobs Comprise:

of All Construction Jobs

20% of All Energy Sector Jobs

8% of Alabama residents employed in EE are **Veterans**

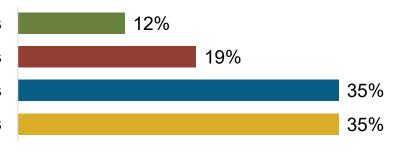
Presented by:



4,278 Energy Efficiency Businesses

Firm Size

- 100 or more employees
 - 20 to 99 employees
 - 6 to 19 employees
 - 1 to 5 employees



Where are EE Jobs?

511

3,098

3,261

2,625

1,182

6,013

Congressional		Metropolitan Areas		
District	Jobs	Area	Jobs	
1	5,247	Anniston-Oxford	541	
2	4,547	Auburn-Opelika	680	
3	3,421	Birmingham-Hoover	9,032	
4	3,462	Columbus	213	
5	4,444	Decatur	855	
6	6,305	Dothan	996	
		Florence-Muscle Shoals	941	

Gadsden Huntsville

Mobile

Rural

Montgomery

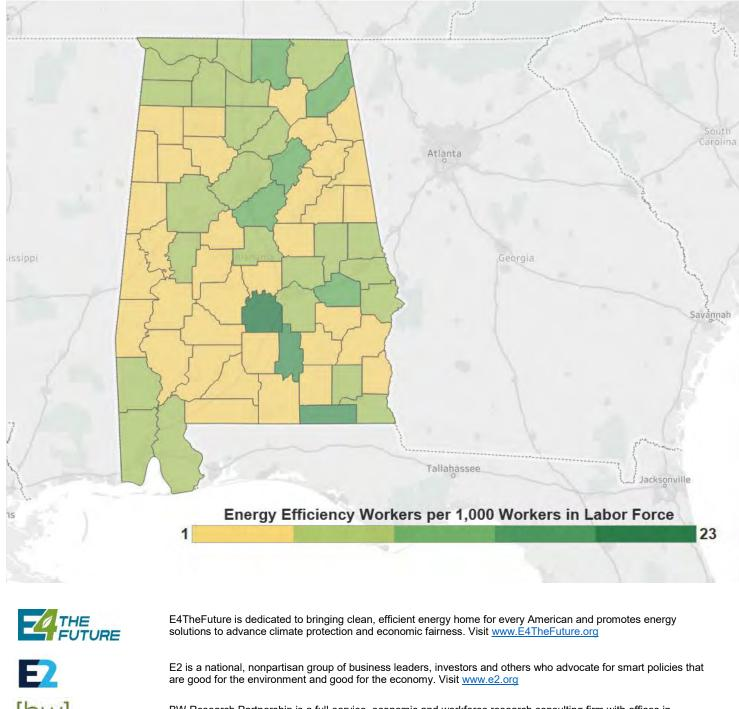
Tuscaloosa





	State Upper House								
District	Jobs	District	Jobs	District	Jobs	District	Jobs		
1	1,593	11	1,566	21	904	31	100		
2	733	12	540	22	1,334	32	786		
3	1,111	13	1,055	23	452	33	33		
4	884	14	954	24	171	34	704		
5	713	15	2,842	25	2,236	35	345		
6	387	16	152	26	65				
7	1,094	17	533	27	273				
8	523	18	2,542	28	1,060				
9	455	19	106	29	542				
10	655	20	3	30	342				

				State Lowe	er I	House				
District	Jobs		District	Jobs		District	Jobs		District	Jobs
1	559	Ĩ	28	510	-	52	697		79	355
2	292	Ī	29	98	-	53	-		80	32
3	432	ľ	30	245		54	1,629		81	68
4	803	ľ	31	421		55	113		82	94
5	29		32	690		56	184	_	83	10
6	1,159	ľ	33	81		57	13	-	84	205
7	74	Ī	34	68		58	-	-	85	758
8	-	Ī	32	690		59	-	-	86	142
9	377		33	81		60	3	_	87	161
10	299	Ī	34	68	-	61	743		88	-
11	558	Ī	35	19	-	62	287		89	284
12	32	Ī	36	58	-	63	-		90	132
13	303	Ī	37	232		64	1,031	-	91	19
14	65	Ī	38	494		65	319	-	92	148
15	925	ľ	39	74		66	225		93	10
16	436	Ī	40	-	-	67	243		94	229
17	71	Ī	41	804		68	71		95	232
18	61	ľ	42	342		69	342		96	316
19	229		43	1,320		70	-		97	1,265
20	1,023		44	652		71	68		98	110
21	35	Ī	45	474		72	29		99	419
22	174		46	768		73	-		100	330
23	119		47	-		74	1,058		101	342
24	242		48	-		75	13		102	10
25	-		49	81		76	648		103	387
26	90		50	68		77	68		104	45
27	19		51	110		78	10		105	35



BW Research Partnership is a full-service, economic and workforce research consulting firm with offices in Carlsbad, California and Wrentham, Massachusetts. It is the nation's leading provider of accurate, comprehensive energy and clean energy research studies. Visit <u>www.bwresearch.com</u>

Data Source: Unless otherwise stated, all data are from the 2018 U.S. Energy and Employment Report, May 2018, by NASEO and EFI (see pages 15-17 for methodology details). This methodology -- adopted by the U.S. Dept. of Energy for its 2017 U.S. Energy and Employment Report, approved by the Office of Management and Budget and grounded on data collected by the Bureau of Labor Statistics -- provides the broadly accepted best accounting of all U.S. energy workers.

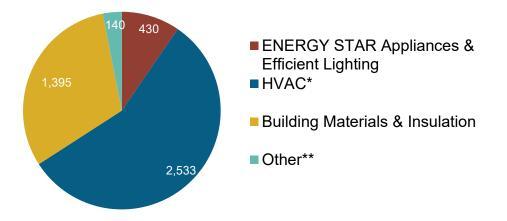
ALASKA Energy Efficiency Jobs in America



What are EE Jobs?

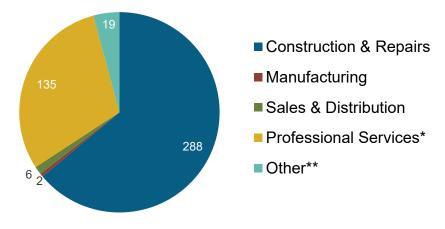
Delivery of goods and services that lower energy use by improving technologies, appliances, buildings, and energy systems.

Jobs by Sector



*Heating, Ventilation, Air Conditioning of higher than standard efficiency/renewable heating & cooling **Other such as energy audits, building certifications, and software services

Firms by Supply Chain



*Professional services includes finance/accounting, architecture, engineering, R&D, etc. **Other such as maintenance, and business and nonprofit organizations In Alaska, EE Jobs Comprise:

19% of All Construction Jobs

16% of All Energy Sector Jobs

of Alaska residents employed in EE are Veterans

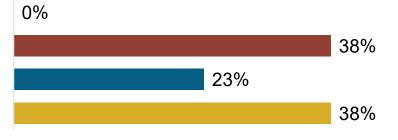
Presented by:



450 Energy Efficiency Businesses

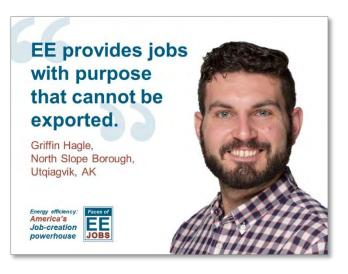
Firm Size

- 100 or more employees
 - 20 to 99 employees
 - 6 to 19 employees
 - 1 to 5 employees



Where are EE Jobs?

Congressional			Metropolitan Areas			
District	Jobs		Area	Jobs		
1	4,497	ĺ	Anchorage	2,635		
			Fairbanks	562		
			Rural	1,299		



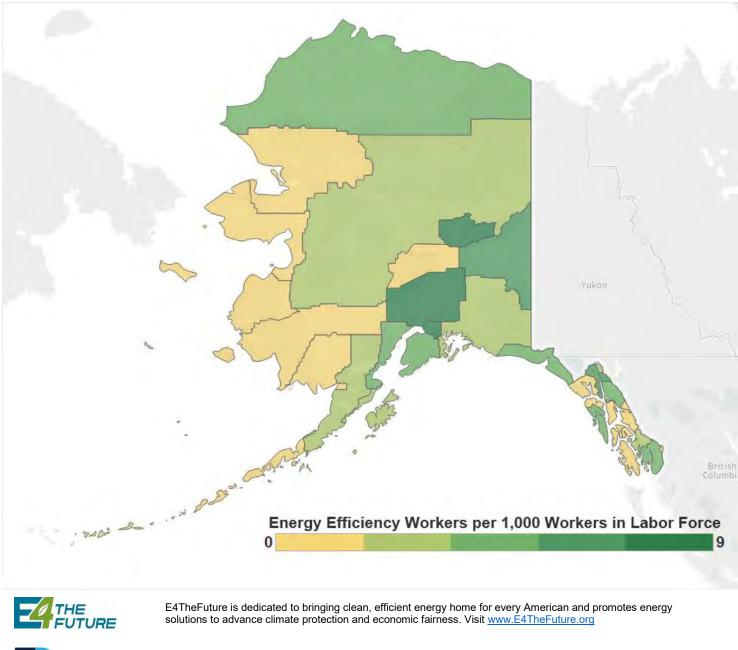


State Upper House						
District	Jobs		District	Jobs		
00H	862		00T	115		
001	519		00A	539		
00D	471		00B	7		
00L	254		00C	89		
00G	201		000	272		
00K	219		00P	186		
00M	81		00Q	297		
00E	18		00R	234		
00N	10		00S	90		
00F	32					

State Lower House						
District	Jobs	District	Jobs			
1	421	28	10			
2	118	29	272			
3	-	30	-			
4	7	31	90			
5	3	32	95			
6	86	33	297			
7	437	34	-			
8	33	32	117			
9	13	33	117			
10	4	34	55			
11	-	35	35			
12	32	36	43			
13	201	37	72			
14	-	38	10			
15	603	39	272			
16	258	40	-			
17	-					
18	519					
19	-					
20	3					
21	83					
22	136					
23	254					
24	-					
25	-					
26	81					
~7						

27

-





E2 is a national, nonpartisan group of business leaders, investors and others who advocate for smart policies that are good for the environment and good for the economy. Visit <u>www.e2.org</u>

BW Research Partnership is a full-service, economic and workforce research consulting firm with offices in Carlsbad, California and Wrentham, Massachusetts. It is the nation's leading provider of accurate, comprehensive energy and clean energy research studies. Visit www.bwresearch.com

Data Source: Unless otherwise stated, all data are from the 2018 U.S. Energy and Employment Report, May 2018, by NASEO and EFI (see pages 15-17 for methodology details). This methodology -- adopted by the U.S. Dept. of Energy for its 2017 U.S. Energy and Employment Report, approved by the Office of Management and Budget and grounded on data collected by the Bureau of Labor Statistics -- provides the broadly accepted best accounting of all U.S. energy workers.

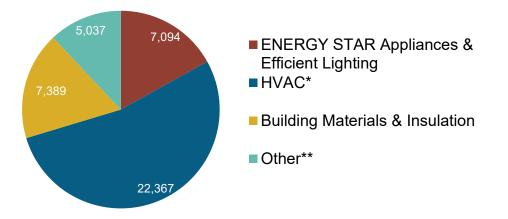
ARIZONA Energy Efficiency Jobs in America



What are EE Jobs?

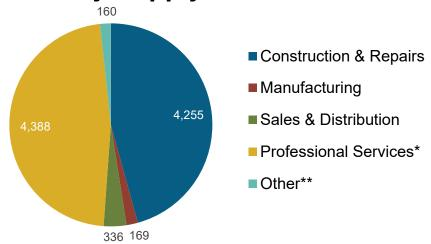
Delivery of goods and services that lower energy use by improving technologies, appliances, buildings, and energy systems.

Jobs by Sector



*Heating, Ventilation, Air Conditioning of higher than standard efficiency/renewable heating & cooling **Other such as energy audits, building certifications, and software services

Firms by Supply Chain



*Professional services includes finance/accounting, architecture, engineering, R&D, etc. **Other such as maintenance, and business and nonprofit organizations In Arizona, EE Jobs Comprise:

of All Construction Jobs

36% of All Energy Sector Jobs

14% of Arizona residents employed in EE are Veterans

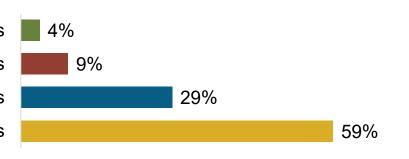
Presented by:



9,308 Energy Efficiency Businesses

Firm Size

- 100 or more employees
 - 20 to 99 employees
 - 6 to 19 employees
 - 1 to 5 employees



Where are EE Jobs?

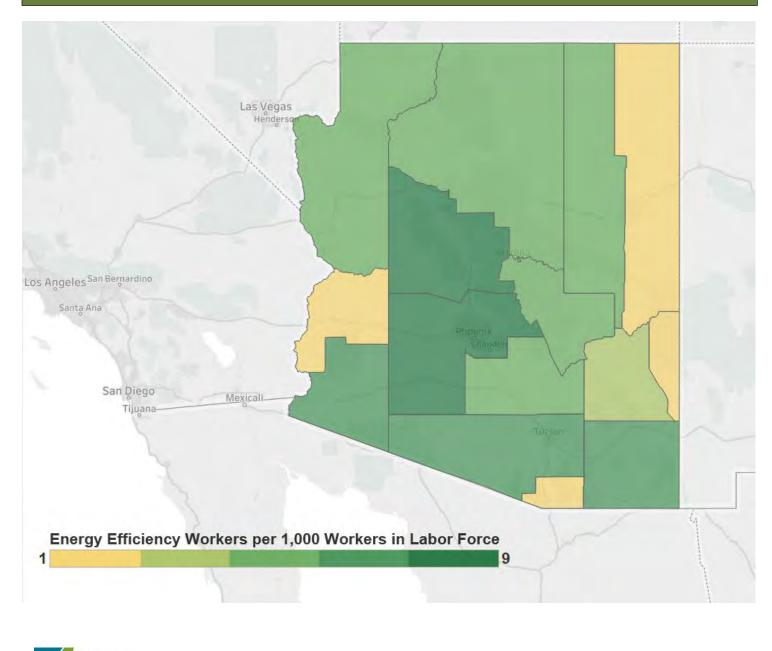
Congr	essional	Metropolitan Areas		
District	Jobs	Area	Jobs	
1	5,054	Phoenix-Mesa-Scottsdale	28,920	
2	4,822	Tucson	6,303	
3	2,771	Yuma	711	
4	4,635	Flagstaff	1,047	
5	4,101	Lake Havasu City-Kingman	1,304	
6	12,041	Prescott	1,595	
7	6,674	Rural	2,006	
8	1,202			
9	586			





	State Upper House						
District	Jobs	District	Jobs	District	Jobs		
1	2,865	11	181	21	476		
2	2,423	12	2,489	22	123		
3	1,440	13	625	23	3,761		
4	1,133	14	839	24	5,776		
5	1,394	15	2,986	25	628		
6	1,501	16	719	26	1,114		
7	356	17	765	27	-		
8	1,214	18	2,434	28	702		
9	2,121	19	962	29	427		
10	333	20	1,756	30	343		

State Lower House						
District	Jobs		District	Jobs		
1	2,865		28	702		
2	2,423		29	427		
3	1,440		30	343		
4	1,133					
5	1,394					
6	1,501					
7	356					
8	1,214					
9	2,121					
10	333					
11	181					
12	2,489					
13	625					
14	839					
15	2,986					
16	719					
17	765					
18	2,434					
19	962					
20	1,756					
21	476					
22	123					
23 24	3,761 5,776					
24	628					
25	1,114					
27	-					





E4TheFuture is dedicated to bringing clean, efficient energy home for every American and promotes energy solutions to advance climate protection and economic fairness. Visit <u>www.E4TheFuture.org</u>

E2 is a national, nonpartisan group of business leaders, investors and others who advocate for smart policies that are good for the environment and good for the economy. Visit <u>www.e2.org</u>

BW Research Partnership is a full-service, economic and workforce research consulting firm with offices in Carlsbad, California and Wrentham, Massachusetts. It is the nation's leading provider of accurate, comprehensive energy and clean energy research studies. Visit <u>www.bwresearch.com</u>

Data Source: Unless otherwise stated, all data are from the 2018 U.S. Energy and Employment Report, May 2018, by NASEO and EFI (see pages 15-17 for methodology details). This methodology -- adopted by the U.S. Dept. of Energy for its 2017 U.S. Energy and Employment Report, approved by the Office of Management and Budget and grounded on data collected by the Bureau of Labor Statistics -- provides the broadly accepted best accounting of all U.S. energy workers.

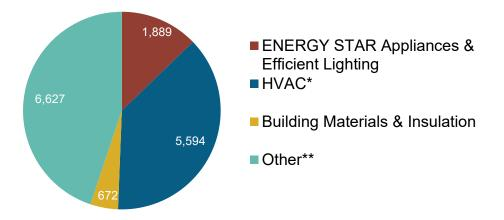
ARKANSAS Energy Efficiency Jobs in America



What are EE Jobs?

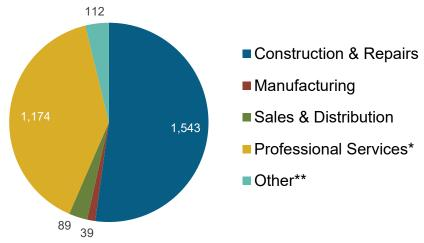
Delivery of goods and services that lower energy use by improving technologies, appliances, buildings, and energy systems.

Jobs by Sector



*Heating, Ventilation, Air Conditioning of higher than standard efficiency/renewable heating & cooling **Other such as energy audits, building certifications, and software services

Firms by Supply Chain



*Professional services includes finance/accounting, architecture, engineering, R&D, etc. **Other such as maintenance, and business and nonprofit organizations

In Arkansas, EE Jobs Comprise:

20% of All Construction Jobs

24% of All Energy Sector Jobs

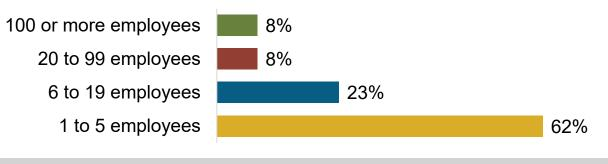
11% of Arkansas residents employed in EE are **Veterans**

Presented by:



2,956 Energy Efficiency Businesses

Firm Size



Where are EE Jobs?

Congressional				
District	Jobs			
1	3,680			
2	4,326			
3	4,332			
4	2,445			
-				

Metropolitan Areas	S
Area	Jobs
Fayetteville-Springdale-Rogers	2,615
Fort Smith	1,017
Hot Springs	601
Jonesboro	758
Little Rock-North Little Rock-Conway	4,333
Memphis	388
Pine Bluff	352
Texarkana	221
Rural	4,497

I ensure that all [EE] measures were [installed] in the correct manner.

Michael Escalera, Better Community Development, Conway, AR

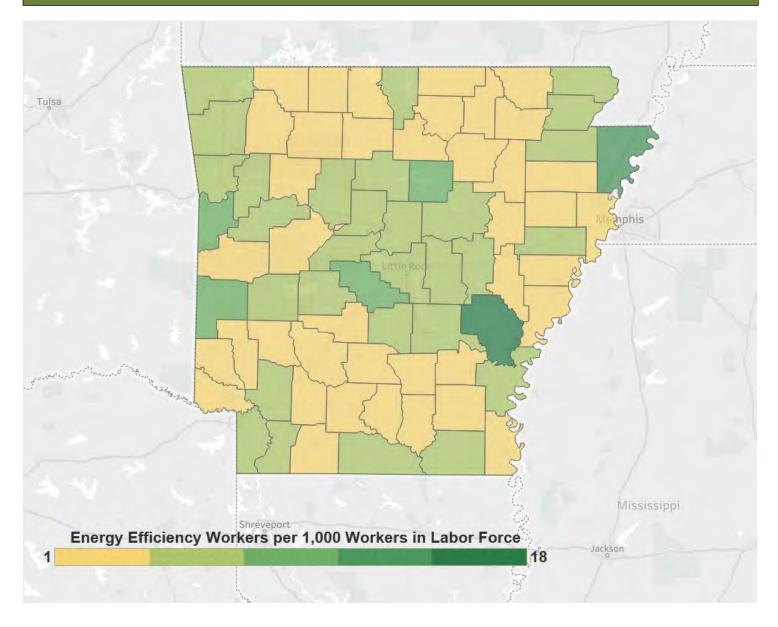






	State Upper House												
District	Jobs	District	Jobs	District	Jobs	District	Jobs						
1	1,422	11	319	21	149	31	246						
2	173	12	278	22	318	32	306						
3	365	13	942	23	318	33	-						
4	611	14	113	24	270	34	125						
5	447	15	1,244	25	522	35	-						
6	234	16	479	26	342	36	246						
7	-	17	278	27	238								
8	753	18	467	28	141								
9	72	19	342	29	149								
10	354	20	761	30	2,002								

			State Lowe	r House			
District	Jobs	District	Jobs	District	Jobs	District	Jobs
1	206	28	-	52	358	79	-
2	201	29	286	53	624	80	519
3	161	30	499	54	213	81	615
4	72	31	165	55	-	82	68
5	68	32	129	56	193	83	314
6	242	33	1,144	57	-	84	345
7	12	34	-	58	-	85	-
8	298	32	-	59	-	86	-
9	24	33	-	60	93	87	-
10	183	34	569	61	161	88	-
11	138	35	121	62	93	89	-
12	226	36	-	63	-	90	686
13	306	37	403	64	213	91	32
14	524	38	-	65	141	92	72
15	217	39	4	66	36	93	278
16	173	40	-	67	-	94	-
17	-	41	48	68	117	95	32
18	338	42	16	69	89	96	-
19	16	43	-	70	-	97	36
20	72	44	121	71	133	98	8
21	274	45	153	72	-	99	72
22	403	46	97	73	60	100	16
23	77	47	205	74	85		
24	-	48	-	75	234		
25	-	49	-	76	326		
26	-	50	286	77	298		
27	28	51	499	78	-		





E4TheFuture is dedicated to bringing clean, efficient energy home for every American and promotes energy solutions to advance climate protection and economic fairness. Visit <u>www.E4TheFuture.org</u>

E2 is a national, nonpartisan group of business leaders, investors and others who advocate for smart policies that are good for the environment and good for the economy. Visit <u>www.e2.org</u>

BW Research Partnership is a full-service, economic and workforce research consulting firm with offices in Carlsbad, California and Wrentham, Massachusetts. It is the nation's leading provider of accurate, comprehensive energy and clean energy research studies. Visit <u>www.bwresearch.com</u>

Data Source: Unless otherwise stated, all data are from the 2018 U.S. Energy and Employment Report, May 2018, by NASEO and EFI (see pages 15-17 for methodology details). This methodology -- adopted by the U.S. Dept. of Energy for its 2017 U.S. Energy and Employment Report, approved by the Office of Management and Budget and grounded on data collected by the Bureau of Labor Statistics -- provides the broadly accepted best accounting of all U.S. energy workers.

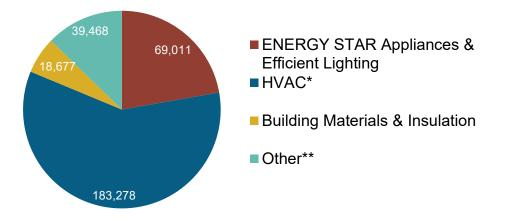
California Energy Efficiency Jobs in America



What are EE Jobs?

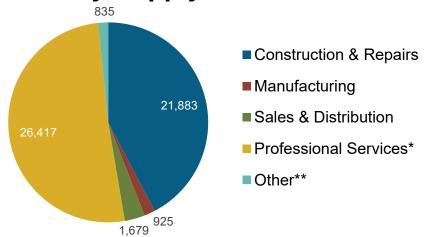
Delivery of goods and services that lower energy use by improving technologies, appliances, buildings, and energy systems.

Jobs by Sector



*Heating, Ventilation, Air Conditioning of higher than standard efficiency/renewable heating & cooling **Other such as energy audits, building certifications, and software services

Firms by Supply Chain



*Professional services includes finance/accounting, architecture, engineering, R&D, etc. **Other such as maintenance, and business and nonprofit organizations In California, EE Jobs Comprise:

20% of All Construction Jobs

33% of All Energy Sector Jobs

12% of California residents employed in EE are Veterans

Presented by:

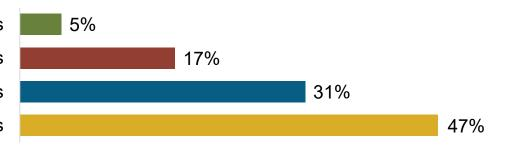


51,739 Energy Efficiency Businesses

Firm Size

100 or more employees

- 20 to 99 employees
 - 6 to 19 employees
 - 1 to 5 employees



Where are EE Jobs?

Congressional									
District	Jobs	District	Jobs						
1	8,334	28	8,753						
2	10,887	29	2,661						
3	6,368	30	6,605						
4	6,759	31	2,385						
5	4,218	32	3,483						
6	6,248	33	2,628						
7	3,620	34	5,277						
8	4,730	35	5,889						
9	4,752	36	3,932						
10	3,599	37	4,111						
11	8,565	38	4,022						
12	11,637	39	6,907						
13	6,661	40	1,701						
14	6,717	41	4,774						
15	5,014	42	3,043						
16	5,290	43	2,860						
17	10,173	44	1,865						
18	7,101	45	4,683						
19	3,161	46	2,669						
20	4,305	47	3,890						
21	4,432	48	5,158						
22	2,926	49	2,834						
23	3,099	50	5,336						
24	10,910	51	6,709						
25	5,746	52	7,888						
26	4,010	53	1,649						
27	9,457								

Metropolitan Areas	
Area	Jobs
Bakersfield	4,828
Chico	2,084
El Centro	807
Fresno	6,766
Hanford-Corcoran	448
Los Angeles-Long Beach-Santa Ana	102,586
Madera	829
Merced	954
Modesto	3,445
Napa	1,752
Oxnard-Thousand Oaks-Ventura	7,144
Redding	2,097
Riverside-San Bernardino-Ontario	24,571
Sacramento-Arden-Arcade-Roseville	18,158
Salinas	3,436
San Diego-Carlsbad-San Marcos	32,756
San Francisco-Oakland-Fremont	45,240
San Jose-Sunnyvale-Santa Clara	18,373
San Luis Obispo-Paso Robles	3,158
Santa Barbara-Santa Maria-Goleta	6,178
Santa Cruz-Watsonville	2,546
Santa Rosa-Petaluma	5,332
Stockton	3,907
Vallejo-Fairfield	2,435
Visalia-Porterville	2,035
Yuba City	921
Rural	7,646

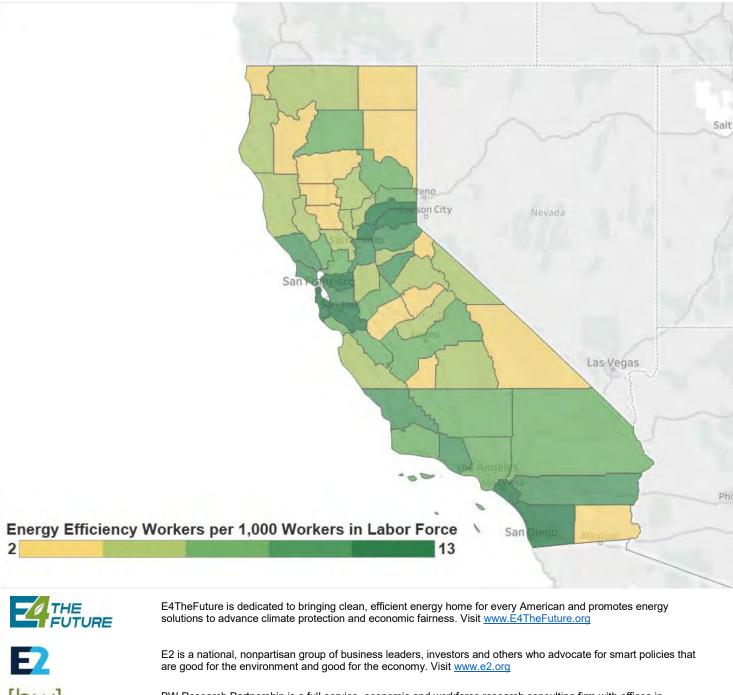




	State Upper House												
District	Jobs	District	Jobs	District	Jobs	District	Jobs						
1	12,162	11	12,694	21	4,313	31	3,196						
2	11,932	12	3,935	22	7,883	32	3,613						
3	9,733	13	9,471	23	4,690	33	4,220						
4	5,301	14	5,695	24	7,817	34	9,593						
5	6,224	15	5,301	25	5,671	35	2,585						
6	6,330	16	3,576	26	13,818	36	13,052						
7	8,430	17	8,748	27	8,674	37	9,273						
8	8,973	18	8,003	28	7,086	38	10,408						
9	8,012	19	9,811	29	8,044	39	13,245						
10	11,849	20	9,227	30	5,056	40	2,788						

State Lower House

District	Jobs	District	Jobs	District	Jobs
1	7,084	31	1,318	61	697
2	5,494	32	1,944	62	-
3	2,264	33	2,993	63	1,629
4	6,604	34	1,854	64	113
5	4,071	35	4,677	65	184
6	5,298	36	2,678	66	13
7	6,952	37	8,216	67	-
8	1,246	38	4,995	68	-
9	1,128	39	2,928	69	3
10	4,681	40	3,431	70	743
11	2,642	41	6,219	71	287
12	4,157	42	3,852	72	-
13	1,880	43	3,884	73	1,031
14	6,920	44	2,386	74	319
15	3,651	45	6,826	75	225
16	2,651	46	2,368	76	243
17	10,698	47	1,392	77	71
18	4,157	48	2,909	78	342
19	2,070	49	2,224	79	-
20	3,911	50	9,772	80	68
21	1,349	51	2,805		
22	4,502	52	5,457		
23	5,582	53	3,326		
24	6,040	54	3,259		
25	7,646	55	4,483		
26	3,055	56	1,005		
27	1,842	57	3,042		
28	3,108	58	909		
29	5,139	59	527		
30	2,049	60	2,411		



BW Research Partnership is a full-service, economic and workforce research consulting firm with offices in Carlsbad, California and Wrentham, Massachusetts. It is the nation's leading provider of accurate, comprehensive energy and clean energy research studies. Visit <u>www.bwresearch.com</u>

Data Source: Unless otherwise stated, all data are from the 2018 U.S. Energy and Employment Report, May 2018, by NASEO and EFI (see pages 15-17 for methodology details). This methodology -- adopted by the U.S. Dept. of Energy for its 2017 U.S. Energy and Employment Report, approved by the Office of Management and Budget and grounded on data collected by the Bureau of Labor Statistics -- provides the broadly accepted best accounting of all U.S. energy workers.

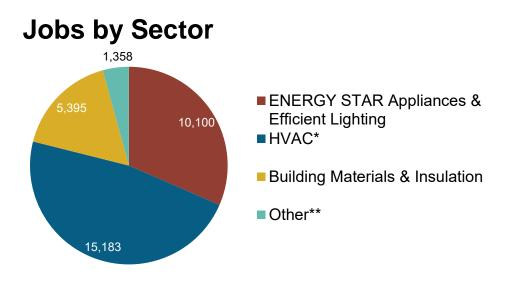
RESEARCH

Colorado Energy Efficiency Jobs in America



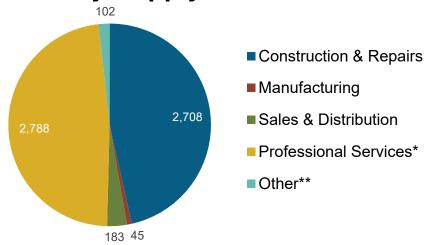
What are EE Jobs?

Delivery of goods and services that lower energy use by improving technologies, appliances, buildings, and energy systems.



*Heating, Ventilation, Air Conditioning of higher than standard efficiency/renewable heating & cooling **Other such as energy audits, building certifications, and software services

Firms by Supply Chain



*Professional services includes finance/accounting, architecture, engineering, R&D, etc. **Other such as maintenance, and business and nonprofit organizations In Colorado, EE Jobs Comprise:

of All Construction Jobs

21% of All Energy Sector Jobs

12% of Colorado residents employed in EE are Veterans

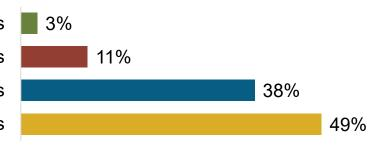
Presented by:



5,825 Energy Efficiency Businesses

Firm Size

- 100 or more employees
 - 20 to 99 employees
 - 6 to 19 employees
 - 1 to 5 employees



Where are EE Jobs?

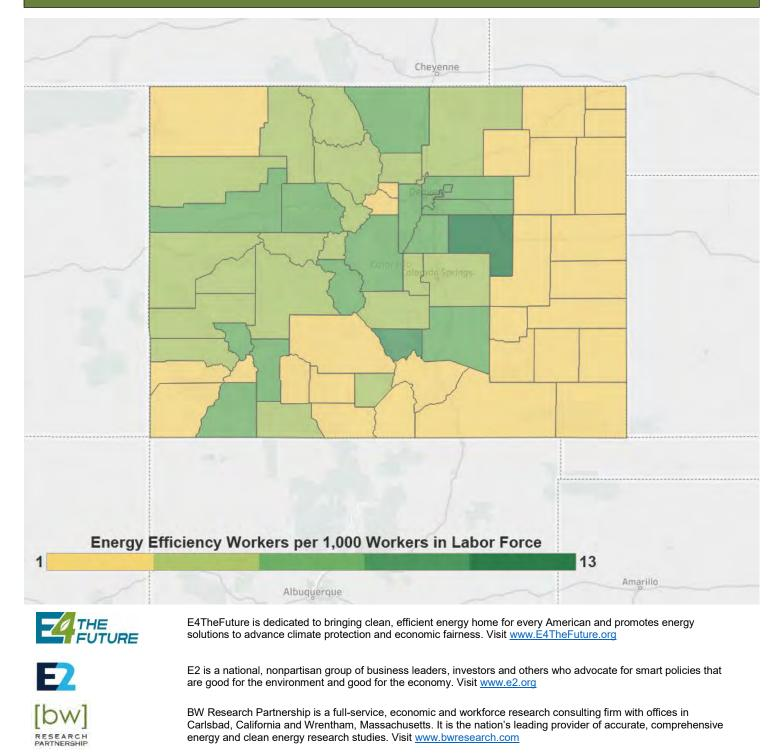
Congressional			Metropolitan A	reas	
District	District Jobs		Area	Jobs	
1	8,832		Boulder	2,377	
2	7,482		Colorado Springs	3,387	
3	4,990		Denver-Aurora	15,844	
4	4,627		Fort Collins-Loveland	2,114	
5	3,604		Grand Junction	870	
6	1,064		Greeley	1,424	
7	7 1,438		Pueblo	637	
		_	Rural	5,383	





	State Upper House											
District	Jobs	District	Jobs	District	Jobs	District	Jobs					
1	2,113	11	831	21	1,620	31	1,768					
2	1,200	12	27	22	-	32	1,076					
3	563	13	487	23	125	33	268					
4	1,685	14	755	24	49	34	1,557					
5	1,706	15	1,106	25	326	35	475					
6	1,144	16	2,626	26	2,174							
7	865	17	1,354	27	-							
8	1,311	18	768	28	138							
9	1,478	19	1,116	29	98							
10	291	20	670	30	268							

		State Lo	ower House		
District	Jobs	District	Jobs	District	Jobs
1	8,832	28	-	52	-
2	7,482	29	152	53	-
3	4,990	30	1,081	54	976
4	4,627	31	49	55	-
5	3,604	32	54	56	143
6	1,064	33	283	57	499
7	1,438	34	27	58	522
8	1,394	32	-	59	898
9	1,567	33	268	60	228
10	2,304	34	-	61	857
11	590	35	272	62	239
12	1,816	36	1,301	63	121
13	1,031	37	-	64	353
14	339	38	-	65	268
15	-	39	-		
16	339	40	-		
17	1,681	41	-		
18	594	42	-		
19	642	43	460		
20	541	44	301		
21	786	45	1,500		
22	469	46	1,482		
23	640	47	71		
24	961	48	-		
25	170	49	-		
26	290	50	152		
27	9	51	1,081		



Data Source: Unless otherwise stated, all data are from the 2018 U.S. Energy and Employment Report, May 2018, by NASEO and EFI (see pages 15-17 for methodology details). This methodology -- adopted by the U.S. Dept. of Energy for its 2017 U.S. Energy and Employment Report, approved by the Office of Management and Budget and grounded on data collected by the Bureau of Labor Statistics -- provides the broadly accepted best accounting of all U.S. energy workers.

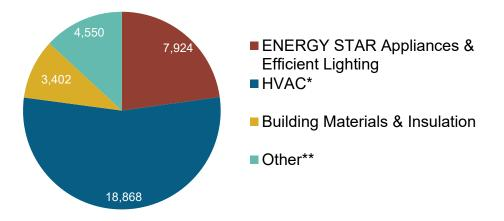
Connecticut **Energy Efficiency Jobs in America**



What are EE Jobs?

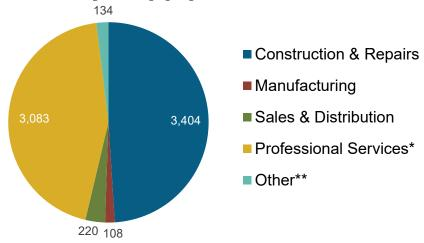
Delivery of goods and services that lower energy use by improving technologies, appliances, buildings, and energy systems.

Jobs by Sector



leating, Ventilation, Air Conditioning of higher than standard efficiency/renewable heating & cooling **Other such as energy audits, building certifications, and software services

Firms by Supply Chain



*Professional services includes finance/accounting, architecture, engineering, R&D, etc, **Other such as maintenance, and business and nonprofit organizations

In Connecticut, **EE Jobs Comprise:**

28% of All **Construction** Jobs

47% of All Energy Sector Jobs

6% of Connecticut residents employed in EE are Veterans

Presented by:

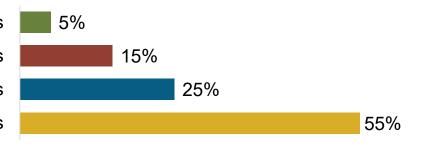


Good for the Environment.

6,949 Energy Efficiency Businesses

Firm Size

- 100 or more employees
 - 20 to 99 employees
 - 6 to 19 employees
 - 1 to 5 employees



Where are EE Jobs?

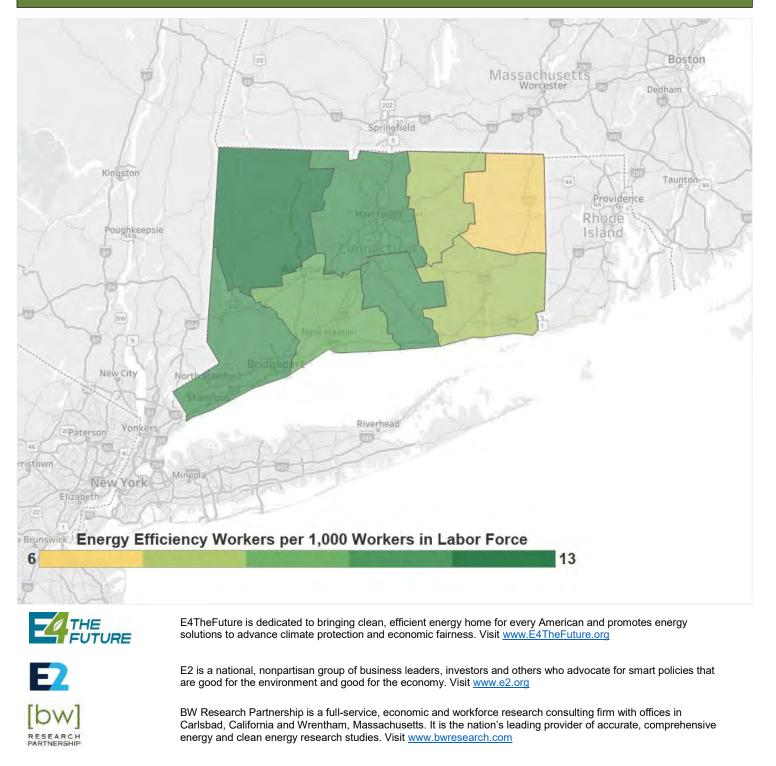
Congr	essional	Metropolitan Areas	S	66
District	Jobs	Area	Jobs	We manufacture glass interior
1	7,930	Bridgeport-Stamford-Norwalk	2,377	storm windows so people can save
2	5,370	Hartford-W. Hartford-E. Hartford	3,387	energy & money.
3	7,133	New Haven-Milford	15,844	Kimber Degling, Innerglass Window Systems, Granby, CT
4	8,752	Norwich-New London	2,114	Energy efficiency: Faces of
5	5,558	Rural	5,383	America's Job-creation powerhouse



	State Upper House										
District	Jobs	District	Jobs	District	Jobs	District	Jobs				
1	1,763	11	1,033	21	1,668	31	695				
2	550	12	1,069	22	668	32	828				
3	1,197	13	1,198	23	73	33	886				
4	878	14	985	24	1,841	34	-				
5	1,108	15	996	25	2,034	35	349				
6	454	16	447	26	1,163	36	1,313				
7	706	17	279	27	2,227						
8	1,205	18	891	28	1,210						
9	977	19	721	29	489						
10	1,218	20	1,092	30	534						

State Lower House

District	Jobs	District	Jobs	District	Jobs	District	Jobs	District	Jobs
1	206	32	195	63	614	94	-	125	607
2	1,593	33	370	64	267	95	149	126	172
3	496	34	286	65	-	96	-	127	I
4	859	35	198	66	481	97	111	128	141
5	195	36	408	67	298	98	386	129	I
6	-	37	130	68	198	99	-	130	-
7	65	38	527	69	290	100	-	131	176
8	375	39	-	70	215	101	229	132	821
9	706	40	382	71	137	102	-	133	-
10	-	41	-	72	313	103	-	134	794
11	452	42	257	73	164	104	191	135	130
12	-	43	130	74	-	105	149	136	-
13	485	44	183	75	-	106	99	137	908
14	-	45	43	76	84	107	275	138	-
15	290	46	308	77	405	108	95	139	27
16	443	47	225	78	88	109	-	140	-
17	187	48	118	79	-	110	-	141	332
18	444	49	31	80	95	111	373	142	-
19	366	50	238	81	99	112	229	143	-
20	-	51	107	82	294	113	481	144	1,620
21	80	52	107	83	-	114	302	145	607
22	202	53	15	84	-	115	218	146	-
23	436	54	4	85	805	116	-	147	-
24	458	55	160	86	401	117	519	148	-
25	-	56	-	87	-	118	164	149	1,103
26	-	57	179	88	433	119	-	150	210
27	-	58	256	89	504	120	462	151	-
28	202	59	-	90	-	121	69		
29	260	60	107	91	-	122	317		
30	416	61	221	92	603	123	-		
31	34	62	233	93	397	124	427		



Data Source: Unless otherwise stated, all data are from the 2018 U.S. Energy and Employment Report, May 2018, by NASEO and EFI (see pages 15-17 for methodology details). This methodology -- adopted by the U.S. Dept. of Energy for its 2017 U.S. Energy and Employment Report, approved by the Office of Management and Budget and grounded on data collected by the Bureau of Labor Statistics -- provides the broadly accepted best accounting of all U.S. energy workers.

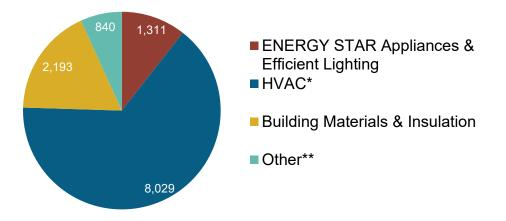
Delaware Energy Efficiency Jobs in America



What are EE Jobs?

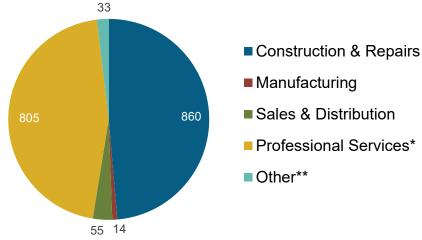
Delivery of goods and services that lower energy use by improving technologies, appliances, buildings, and energy systems.

Jobs by Sector



*Heating, Ventilation, Air Conditioning of higher than standard efficiency/renewable heating & cooling **Other such as energy audits, building certifications, and software services

Firms by Supply Chain



*Professional services includes finance/accounting, architecture, engineering, R&D, etc. **Other such as maintenance, and business and nonprofit organizations In Delaware, EE Jobs Comprise:

d4% of All Construction Jobs

57% of All Energy Sector Jobs

14% of Delaware residents employed in EE are **Veterans**

Presented by:



1,767 Energy Efficiency Businesses

Firm Size

- 100 or more employees
 - 20 to 99 employees
 - 6 to 19 employees
 - 1 to 5 employees



Where are EE Jobs?

Congr	essional	Metropolitan Ar	eas	66	
District	Jobs	Area	Jobs	I am proud to help low income	
1	12,372	Dover	1,604	[customers] achieve	
		Philadelphia-Camden- Wilmington	7,604	efficiency.	12
		Rural	3,165	Bether Moya, First State Community Action Agency,	



Millsboro, DE



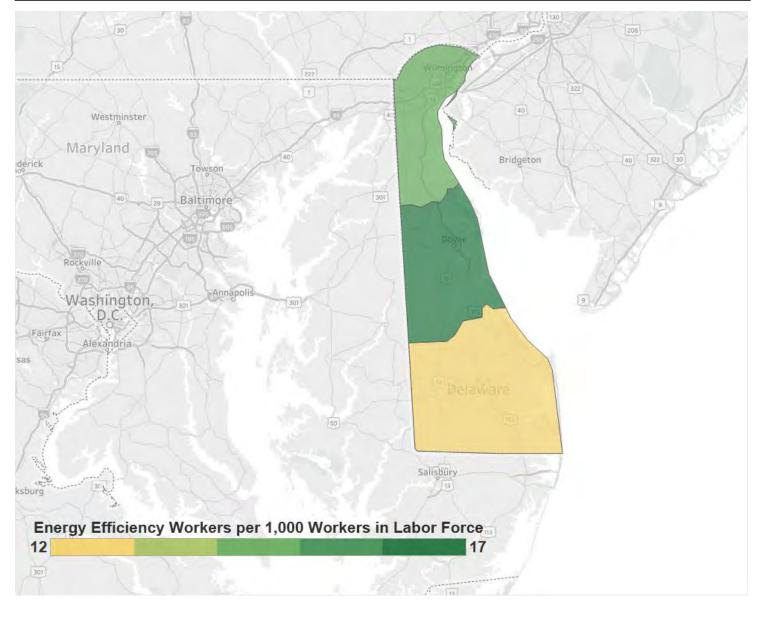
State Upper House								
District	Jobs	District	Jobs		District	Jobs		
1	1,588	11	-		21	236		
2	1,902	12	61					
3	553	13	-					
4	1,295	14	818					
5	255	15	859					
6	1,581	16	378					
7	-	17	-					
8	410	18	300					
9	452	19	258					
10	765	20	661					

State Lower House							
District	Jobs	District	Jobs				
1	12,372	28	437				
2	933	29	13				
3	2,819	30	679				
4	165	31	-				
5	724	32	77				
6	781	33	-				
7	381	34	-				
8	-	32	597				
9	513	33	-				
10	229	34	-				
11	-	35	661				
12	662	36	-				
13	6	37	77				
14	-	38	-				
15	742	39	437				
16	61	40	13				
17	-	41	679				
18	397						
19	-						
20	-						
21	839						
22	565						
23	-						
24	13						
25	-						
26	-						

27

-

:





PARTNERSHI

E4TheFuture is dedicated to bringing clean, efficient energy home for every American and promotes energy solutions to advance climate protection and economic fairness. Visit <u>www.E4TheFuture.org</u>

E2 is a national, nonpartisan group of business leaders, investors and others who advocate for smart policies that are good for the environment and good for the economy. Visit <u>www.e2.org</u>

BW Research Partnership is a full-service, economic and workforce research consulting firm with offices in Carlsbad, California and Wrentham, Massachusetts. It is the nation's leading provider of accurate, comprehensive energy and clean energy research studies. Visit <u>www.bwresearch.com</u>

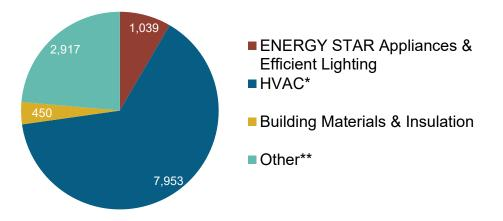
District of Columbia Energy Efficiency Jobs in America



What are EE Jobs?

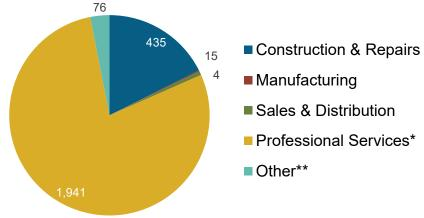
Delivery of goods and services that lower energy use by improving technologies, appliances, buildings, and energy systems.

Jobs by Sector



*Heating, Ventilation, Air Conditioning of higher than standard efficiency/renewable heating & cooling **Other such as energy audits, building certifications, and software services

Firms by Supply Chain



*Professional services includes finance/accounting, architecture, engineering, R&D, etc. **Other such as maintenance, and business and nonprofit organizations In DC, EE Jobs Comprise:

36% of All **Construction** Jobs

63% of All Energy Sector Jobs

16% of DC residents employed in EE are Veterans

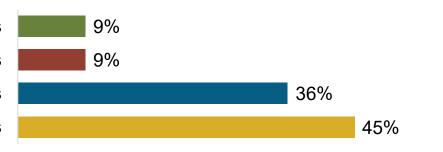
Presented by:



2,472 Energy Efficiency Businesses

Firm Size

- 100 or more employees
 - 20 to 99 employees
 - 6 to 19 employees
 - 1 to 5 employees



Where are EE Jobs?

Congre	essional	Metropolitan Areas	
District	Jobs	Area	Jobs
1	12,359	Washington-Arlington-Alexandria	12,359





State Upper House									
District	Jobs		District	Jobs		District	Jobs		
1	1,837		4	177		7	359		
2	2 8,489 5 335 8 135								
3	509		6	517					



E4TheFuture is dedicated to bringing clean, efficient energy home for every American and promotes energy solutions to advance climate protection and economic fairness. Visit <u>www.E4TheFuture.org</u>

E2 is a national, nonpartisan group of business leaders, investors and others who advocate for smart policies that are good for the environment and good for the economy. Visit <u>www.e2.org</u>

BW Research Partnership is a full-service, economic and workforce research consulting firm with offices in Carlsbad, California and Wrentham, Massachusetts. It is the nation's leading provider of accurate, comprehensive energy and clean energy research studies. Visit <u>www.bwresearch.com</u>

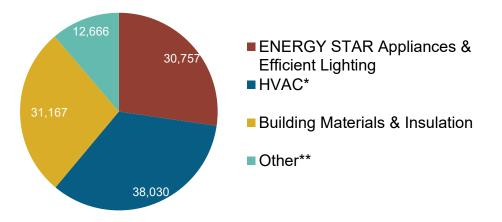
Florida Energy Efficiency Jobs in America



What are EE Jobs?

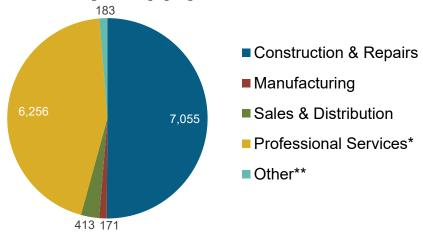
Delivery of goods and services that lower energy use by improving technologies, appliances, buildings, and energy systems.

Jobs by Sector



*Heating, Ventilation, Air Conditioning of higher than standard efficiency/renewable heating & cooling **Other such as energy audits, building certifications, and software services

Firms by Supply Chain



*Professional services includes finance/accounting, architecture, engineering, R&D, etc. **Other such as maintenance, and business and nonprofit organizations In Florida, EE Jobs Comprise:

17% of All Construction Jobs

35% of All Energy Sector Jobs

10% of Florida residents employed in EE are Veterans

Presented by:

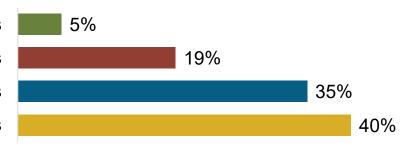


14,078 Energy Efficiency Businesses

Firm Size

100 or more employees

- 20 to 99 employees
 - 6 to 19 employees
 - 1 to 5 employees



Where are EE Jobs?

Congre	essional	Metropolitan Areas	
District	Jobs	Area	Job
1	4,126	Cape Coral-Fort Myers	4,704
2	3,928	Deltona-Daytona Beach-Ormond Beach	2,402
3	3,437	Fort Walton Beach-Crestview-Destin	1,249
4	5,903	Gainesville	1,344
5	5,356	Jacksonville	7,965
6	3,484	Lakeland	2,010
7	3,457	Miami-Fort Lauderdale-Pompano Beach	39,294
8	4,111	Naples-Marco Island	2,647
9	1,990	Ocala	1,512
10	2,161	Orlando-Kissimmee	11,415
11	2,624	Palm Bay-Melbourne-Titusville	3,045
12	4,535	Palm Coast	344
13	3,430	Panama City-Lynn Haven	1,009
14	5,118	Pensacola-Ferry Pass-Brent	2,394
15	1,659	Port St. Lucie	2,836
16	4,787	Punta Gorda	926
17	2,707	Sarasota-Bradenton-Venice	4,700
18	7,284	Sebastian-Vero Beach	977
19	6,206	Tallahassee	2,371
20	8,877	Tampa-St. Petersburg-Clearwater	14,588
21	2,062	Rural	4,888
22	5,131		
23	5,167		
24	4,085		
25	4,021		
26	3,273		





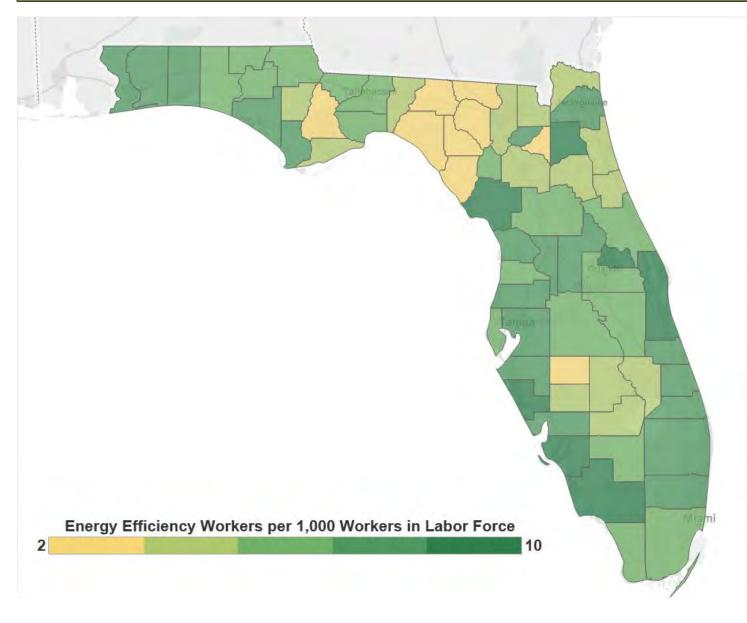
27

3,698

	State Upper House								
District	Jobs	District	Jobs	District	Jobs	District	Jobs		
1	2,943	11	2,128	21	2,368	31	4,819		
2	2,430	12	3,630	22	1,233	32	2,127		
3	2,729	13	2,099	23	4,515	33	2,970		
4	5,676	14	1,317	24	731	34	3,608		
5	2,231	15	1,638	25	4,523	35	7,953		
6	3,030	16	2,844	26	1,906	36	1,327		
7	1,793	17	3,941	27	3,244	37	2,193		
8	2,020	18	1,540	28	3,258	38	2,732		
9	430	19	4,909	29	4,209	39	2,252		
10	3,157	20	2,952	30	2,886	40	329		

State Lower House

District	Jobs	District	Jobs	District	Jobs	District	Jobs
1	1,118	32	994	60	3,088	91	94
2	885	33	391	61	386	92	3,529
3	589	34	1,010	62	753	93	2,424
4	928	32	381	63	5	94	1,746
5	993	33	971	64	815	95	601
6	861	34	814	65	683	96	682
7	845	35	485	66	1,172	97	706
8	1,262	36	1,534	67	701	98	669
9	612	37	316	68	993	99	1,572
10	757	38	169	69	386	100	1,162
11	1,540	39	852	70	1,828	101	427
12	1,685	40	42	71	668	102	1,097
13	1,194	41	970	72	997	103	1,837
14	546	42	522	73	367	104	28
15	391	43	1,558	74	795	105	877
16	958	44	974	75	1,068	106	833
17	992	45	184	76	2,065	107	658
18	447	46	452	77	828	108	1,142
19	421	47	278	78	1,842	109	767
20	1,713	48	1,229	79	235	110	235
21	301	49	1,315	80	1,417	111	790
22	678	50	278	81	1,601	112	4,512
23	202	51	1,172	82	2,708	113	471
24	1,224	52	656	83	1,264	114	969
25	856	53	325	84	268	115	1,346
26	461	54	1,028	85	1,402	116	212
27	298	55	1,517	86	1,484	117	358
28	1,595	56	66	87	733	118	-
29	776	57	994	88	1,064	119	61
30	1,530	58	391	89	2,488	120	789
31	640	59	1,010	90	146		





E4TheFuture is dedicated to bringing clean, efficient energy home for every American and promotes energy solutions to advance climate protection and economic fairness. Visit <u>www.E4TheFuture.org</u>

E2 is a national, nonpartisan group of business leaders, investors and others who advocate for smart policies that are good for the environment and good for the economy. Visit <u>www.e2.org</u>

BW Research Partnership is a full-service, economic and workforce research consulting firm with offices in Carlsbad, California and Wrentham, Massachusetts. It is the nation's leading provider of accurate, comprehensive energy and clean energy research studies. Visit <u>www.bwresearch.com</u>

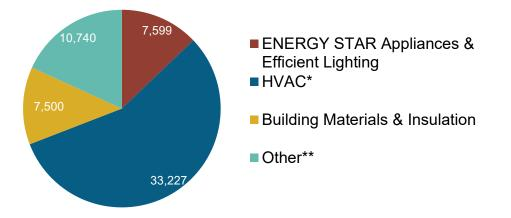
Georgia Energy Efficiency Jobs in America



What are EE Jobs?

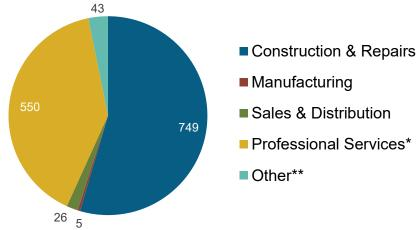
Delivery of goods and services that lower energy use by improving technologies, appliances, buildings, and energy systems.

Jobs by Sector



*Heating, Ventilation, Air Conditioning of higher than standard efficiency/renewable heating & cooling **Other such as energy audits, building certifications, and software services

Firms by Supply Chain



*Professional services includes finance/accounting, architecture, engineering, R&D, etc. **Other such as maintenance, and business and nonprofit organizations

In Georgia, EE Jobs Comprise:

20% of All Construction Jobs

31% of All Energy Sector Jobs

9% of Georgia residents employed in EE are **Veterans**

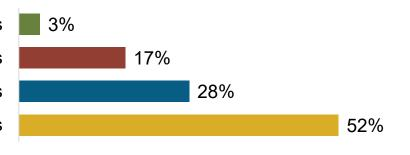
Presented by:



11,813 Energy Efficiency Businesses

Firm Size

- 100 or more employees
 - 20 to 99 employees
 - 6 to 19 employees
 - 1 to 5 employees



Where are EE Jobs?

537

7,612

Congr	essional	Metropolitan Area	S			
District	Jobs	Area	Jobs			
1	3,936	Albany	878			
2	4,364	Athens-Clark County	1,098			
3	4,064	Atlanta-Sandy Springs-Marietta	37,689			
4	5,480	Augusta-Richmond County	1,979			
5	7,915	Brunswick	792			
6	11,093	Chattanooga	533			
7	3,781	Columbus	1,089			
8	2,377	Dalton	681			
9	4,217	Gainesville	1,059			
10	1,938	Hinesville-Fort Stewart	156			
11	3,853	Macon	1,455			
12	2,915	Rome	493			
13	1,283	Savannah	2,154			
14	1,848	Valdosta	860			
		Warner Robins	537			



Dean Jurecic, Apogee Interactive, Inc., Conyers, GA



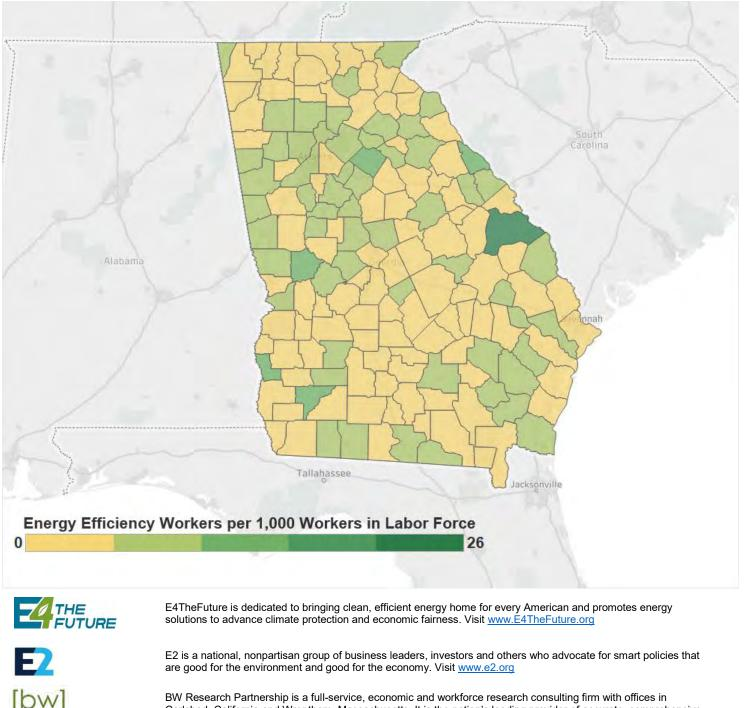


Rural

	State Upper House								
District	Jobs	District	Jobs	District	Jobs	District	Jobs		
1	1,593	15	942	29	267	43	486		
2	529	16	1,484	30	939	44	18		
3	1,049	17	907	31	444	45	547		
4	907	18	1,538	32	1,576	46	1,018		
5	3,037	19	377	33	885	47	225		
6	6,762	20	243	34	936	48	-		
7	820	21	3,169	35	365	49	1,130		
8	1,223	22	1,479	36	3,389	50	474		
9	1,835	23	422	37	170	51	688		
10	1,908	24	851	38	134	52	516		
11	687	25	951	39	128	53	516		
12	955	26	529	40	1,987	54	657		
13	298	27	1,519	41	537				
14	3,122	28	1,462	42	439				

State Lower House

District	Jobs	District	Jobs	District	Jobs	District	Jobs
1	346	46	-	91	342	136	-
2	516	47	1,373	92	310	137	43
3	6	48	-	93	687	138	86
4	293	49	-	94	213	139	219
5	298	50	-	95	498	140	249
6	6	51	1,312	96	-	141	486
7	982	52	1,173	97	-	142	236
8	377	53	857	98	729	143	486
9	194	54	1,045	99	-	144	555
10	109	55	1,106	100	243	145	-
11	24	56	1,430	101	310	146	24
12	310	57	380	102	-	147	6
13	30	58	298	103	200	148	158
14	597	59	225	104	159	149	128
15	474	60	723	105	97	150	170
16	182	61	353	106	-	151	298
17	444	62	316	107	-	152	875
18	292	63	798	108	-	153	-
19	313	64	492	109	61	154	12
20	1,013	65	49	110	279	155	437
21	188	66		111	-	156	152
22	1,675	67	43	112	243	157	214
23	-	68	12	113	-	158	407
24	310	69	642	114	182	159	231
25	1,039	70	122	115	-	160	97
26	170	71	109	116	6	161	779
27	650	72	18	117	726	162	419
28	310	73	328	118	6	163	516
29	55	74	407	119	-	164	194
30	620	75	24	120	231	165	73
31	325	76	322	121	611	166	67
32	352	77		122	292	167	788
33	425	78	18	123	352	168	12
34	2,614	79	1,406	124	538	169	103
35	-	80	237	125	73	170	109
36	-	81	1,307	126	134	171	334
37	97	82	531	127	43	172	348
38	407	83	200	128	292	173	73
39	626	84	152	129	231	174	790
40	1,318	85	500	130	55	175	346
41	-	86	49	131	115	176	6
42	784	87	352	132	18	177	-
43	-	88	-	133	370	178	97
44	-	89	-	134	662	179	6
45	838	90	656	135	49	180	103



Carlsbad, California and Wrentham, Massachusetts. It is the nation's leading provider of accurate, comprehensive energy and clean energy research studies. Visit <u>www.bwresearch.com</u>

Data Source: Unless otherwise stated, all data are from the 2018 U.S. Energy and Employment Report, May 2018, by NASEO and EFI (see pages 15-17 for methodology details). This methodology -- adopted by the U.S. Dept. of Energy for its 2017 U.S. Energy and Employment Report, approved by the Office of Management and Budget and grounded on data collected by the Bureau of Labor Statistics -- provides the broadly accepted best accounting of all U.S. energy workers.

PARTNERSHI

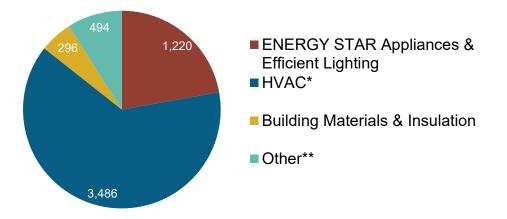
Hawaii Energy Efficiency Jobs in America



What are EE Jobs?

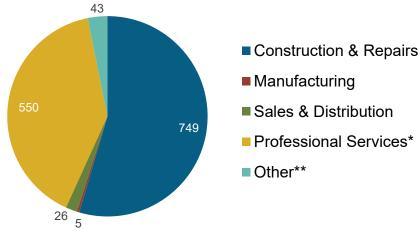
Delivery of goods and services that lower energy use by improving technologies, appliances, buildings, and energy systems.

Jobs by Sector



*Heating, Ventilation, Air Conditioning of higher than standard efficiency/renewable heating & cooling **Other such as energy audits, building certifications, and software services

Firms by Supply Chain



*Professional services includes finance/accounting, architecture, engineering, R&D, etc. **Other such as maintenance, and business and nonprofit organizations

In Hawaii, EE Jobs Comprise:

13% of All Construction Jobs

22% of All Energy Sector Jobs

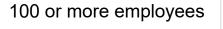
14% of Hawaii residents employed in EE are Veterans

Presented by:

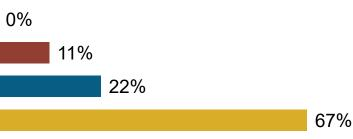


1,374 Energy Efficiency Businesses

Firm Size



- 20 to 99 employees
 - 6 to 19 employees
 - 1 to 5 employees



Where are EE Jobs?

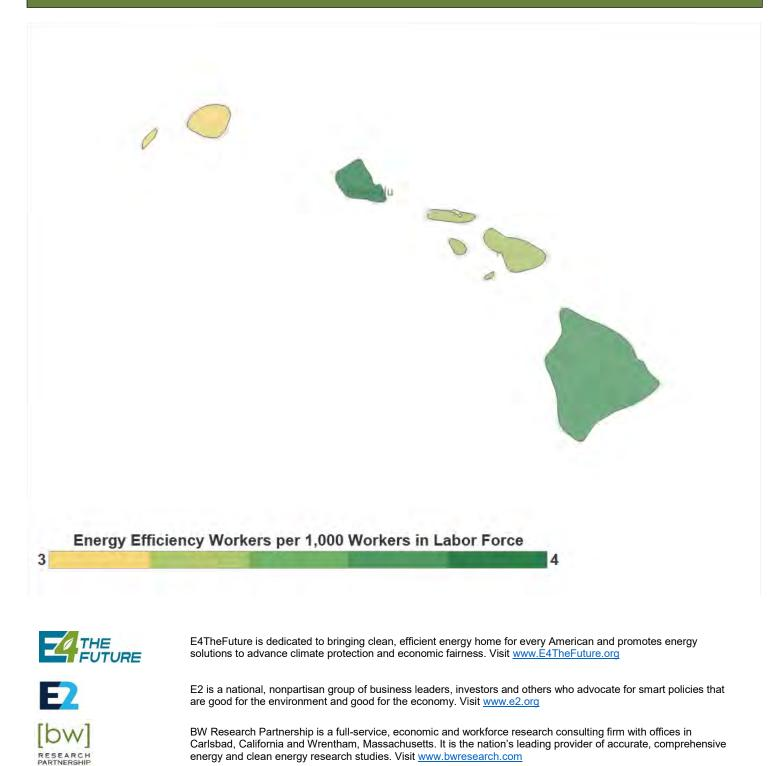
Congressional			Metropolitan Areas		
District	Jobs		Area	Jobs	
1	3,206		Honolulu	3,586	
2	2,289		Rural	1,910	





	State Upper House									
District	Jobs	District	Jobs	District	Jobs					
1	323	11	1,439	21	39					
2	48	12	-	22	35					
3	279	13	265	23	139					
4	200	14	469	24	161					
5	352	15	4	25	18					
6	243	16	151							
7	109	17	184							
8	343	18	78							
9	354	19	61							
10	113	20	87							

State Lower House								
District	Jobs		District	Jobs				
1	3,206		28	322				
2	2,289		29	-				
3	471		30	303				
4	-		31	-				
5	48		32	-				
6	-		33	-				
7	279		34	-				
8	-		32	184				
9	52		33	78				
10	352		34	-				
11	-		35	-				
12	222		36	148				
13	22		37	-				
14	87		38	-				
15	22		39	-				
16	100		40	39				
17	200		41	-				
18	43		42	48				
19	106		43	-				
20	178		44	126				
21	70		45	-				
22	-		46	161				
23	113		47	-				
24	1,395		48	18				
25	43		49	322				
26	-		50	-				
27	261		51	303				



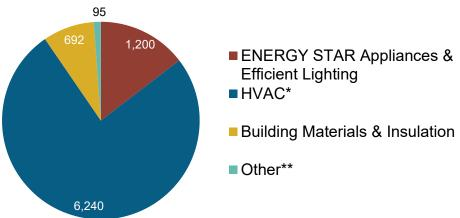
Idaho Energy Efficiency Jobs in America



What are EE Jobs?

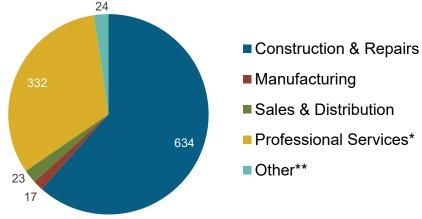
Delivery of goods and services that lower energy use by improving technologies, appliances, buildings, and energy systems.





*Heating, Ventilation, Air Conditioning of higher than standard efficiency/renewable heating & cooling **Other such as energy audits, building certifications, and software services

Firms by Supply Chain



*Professional services includes finance/accounting, architecture, engineering, R&D, etc. **Other such as maintenance, and business and nonprofit organizations In Idaho, EE Jobs Comprise:

13% of All Construction Jobs

26% of All Energy Sector Jobs

9% of Idaho residents employed in EE are Veterans

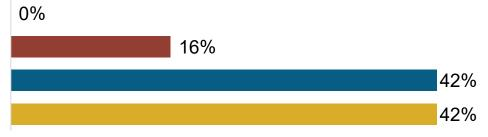
Presented by:



1,028 Energy Efficiency Businesses

Firm Size

- 100 or more employees
 - 20 to 99 employees
 - 6 to 19 employees
 - 1 to 5 employees



Where are EE Jobs?

466

2,559

Congressional			Metropolitan Areas			
District	Jobs		Area	Jobs		
1	4,862		Boise City-Nampa	3,306		
2	3,366		Coeur d'Alene	842		
			Idaho Falls	756		
			Lewiston	253		
			Logan	46		

Pocatello

Rural

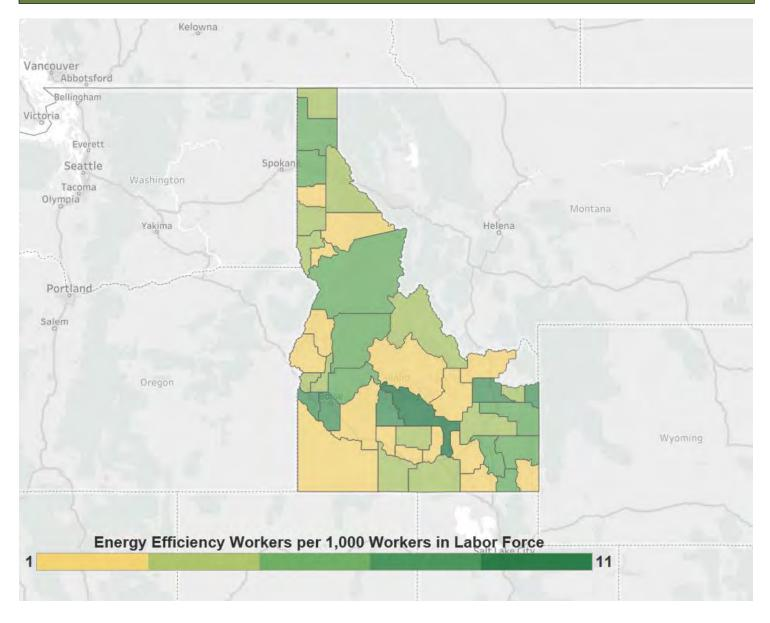




	State Upper House								
District	Jobs	District	Jobs	District	Jobs	District	Jobs		
1	333	11	215	21	-	31	88		
2	843	12	-	22	-	32	167		
3	-	13	-	23	134	33	-		
4	-	14	769	24	407	34	180		
5	140	15	398	25	167	35	121		
6	297	16	218	26	372				
7	213	17	167	27	176				
8	1,088	18	42	28	434				
9	171	19	-	29	-				
10	403	20	-	30	685				

		State L	ower House		
District	Jobs	District	Jobs	District	Jobs
1	4,862	28	434	52	-
2	3,366	29	-	53	-
3	333	30	685	54	-
4	843	31	88	55	-
5	-	32	167	56	-
6	-	33	-	57	-
7	140	34	180	58	-
8	297	32	121	59	-
9	213	33	-	60	-
10	1,088	34	-	61	-
11	171	35	-	62	-
12	403	36	-	63	-
13	215	37	-	64	-
14	-	38	-	65	-
15	-	39	-	66	-
16	769	40	-	67	-
17	398	41	-	68	-
18	218	42	-	69	-
19	167	43	-	70	-
20	42	44	-		
21		45	-		
22		46	-		
23 24		47	-		
24	- 134	48	- 434		
25	407	50	- 404		
20	167	51	685		

Energy Efficiency Jobs in America Idaho





RESEARCH

E4TheFuture is dedicated to bringing clean, efficient energy home for every American and promotes energy solutions to advance climate protection and economic fairness. Visit <u>www.E4TheFuture.org</u>

E2 is a national, nonpartisan group of business leaders, investors and others who advocate for smart policies that are good for the environment and good for the economy. Visit <u>www.e2.org</u>

BW Research Partnership is a full-service, economic and workforce research consulting firm with offices in Carlsbad, California and Wrentham, Massachusetts. It is the nation's leading provider of accurate, comprehensive energy and clean energy research studies. Visit <u>www.bwresearch.com</u>

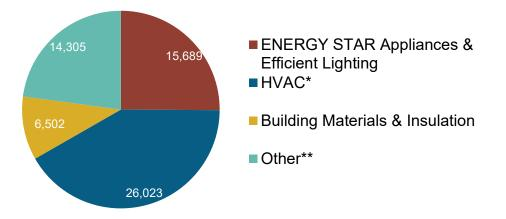
Illinois Energy Efficiency Jobs in America



What are EE Jobs?

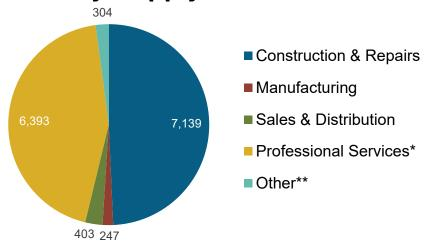
Delivery of goods and services that lower energy use by improving technologies, appliances, buildings, and energy systems.

Jobs by Sector



*Heating, Ventilation, Air Conditioning of higher than standard efficiency/renewable heating & cooling **Other such as energy audits, building certifications, and software services

Firms by Supply Chain



*Professional services includes finance/accounting, architecture, engineering, R&D, etc. **Other such as maintenance, and business and nonprofit organizations In Illinois, EE Jobs Comprise:

of All Construction Jobs

30% of All Energy Sector Jobs

6% of Illinois residents employed in EE are Veterans

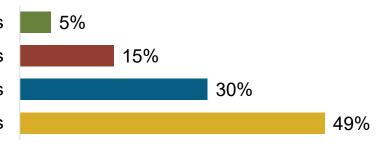
Presented by:



14,486 Energy Efficiency Businesses

Firm Size

- 100 or more employees
 - 20 to 99 employees
 - 6 to 19 employees
 - 1 to 5 employees



Where are EE Jobs?

Congr	essional	Metropolit
District	Jobs	Area
1	5,121	Bloomington-Norma
2	2,086	Cape Girardeau-Jacl
3	3,961	Champaign-Urbana
4	4,059	Chicago-Naperville-
5	7,321	Danville
6	10,558	Davenport-Moline-Ro
7	11,047	Decatur
8	3,007	Kankakee-Bradley
9	4,249	Peoria
10	4,287	Rockford
11	2,794	Springfield
12	5,189	St. Louis
13	5,330	Rural
14	2,771	
15	3,608	
16	4,738	
17	4,322	
18	2,470	

Metropolitan Areas							
Area	Jobs						
Bloomington-Normal	921						
Cape Girardeau-Jackson	7						
Champaign-Urbana	1,424						
Chicago-Naperville-Joliet	60,561						
Danville	511						
Davenport-Moline-Rock Isl.	1,335						
Decatur	715						
Kankakee-Bradley	592						
Peoria	2,621						
Rockford	2,265						
Springfield	1,711						
St. Louis	4,399						
Rural	9,853						



Zachary Katz, Agentis Energy, Chicago, IL

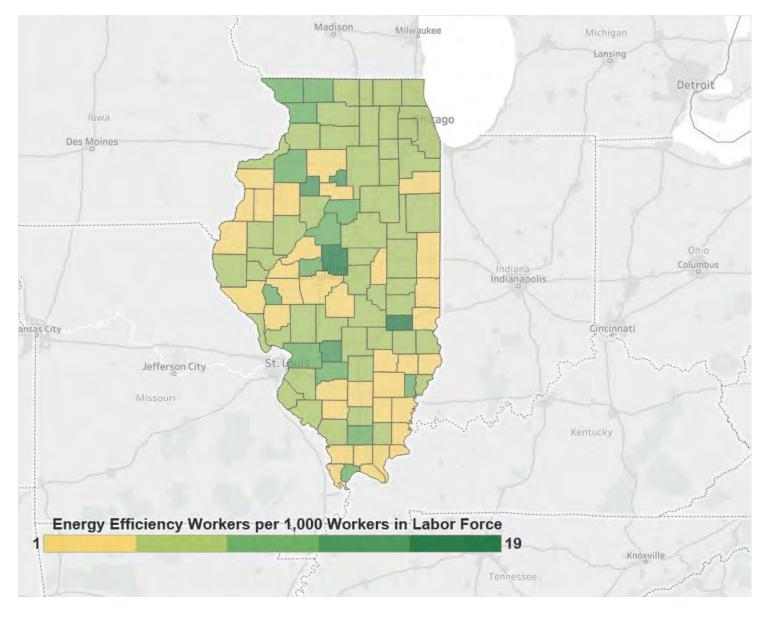






	State Upper House								
District	Jobs	District	Jobs	District	Jobs	District	Jobs		
1	1,336	16	547	31	748	46	782		
2	2,118	17	494	32	926	47	1,160		
3	11,126	18	185	33	384	48	2,364		
4	2,514	19	1,491	34	1,925	49	103		
5	601	20	-	35	775	50	803		
6	1,366	21	3,351	36	1,544	51	1,824		
7	632	22	2,746	37	2,402	52	982		
8	2,791	23	3,958	38	1,647	53	556		
9	2,732	24	2,148	39	387	54	1,852		
10	1,006	25	2,867	40	213	55	1,346		
11	288	26	3,777	41	611	56	865		
12	254	27	2,508	42	7	57	669		
13	137	28	-	43	652	58	1,309		
14	2,053	29	1,059	44	2,365	59	1,029		
15	1,441	30	350	45	810				

			State Lowe	r House			
District	Jobs	District	Jobs	District	Jobs	District	Jobs
1	876	32	-	60	158	91	268
2	461	33	-	61	521	92	515
3	1,222	34	494	62	226	93	535
4	896	32	185	63	878	94	624
5	7,854	33	-	64	48	95	1,133
6	3,272	34	1,299	65	384	96	1,231
7	1,997	35	192	66	-	97	103
8	517	36	-	67	1,294	98	-
9	601	37	-	68	631	99	309
10	-	38	1,944	69	322	100	494
11	1,085	39	1,407	70	453	101	748
12	281	40	1,848	71	1,208	102	1,076
13	426	41	899	72	336	103	502
14	206	42	2,601	73	1,696	104	480
15	2,454	43	1,357	74	707	105	151
16	336	44	2,148	75	1,173	106	405
17	2,252	45	-	76	473	107	763
18	480	46	1,577	77	7	108	1,089
19	261	47	1,290	78	381	109	858
20	745	48	2,677	79	213	110	488
21	69	49	1,100	80	-	111	405
22	220	50	1,325	81	446	112	460
23	254	51	1,182	82	165	113	487
24	-	52	-	83	-	114	182
25	137	53	-	84	7	115	835
26	-	54	-	85	240	116	473
27	1,514	55	1,059	86	412	117	666
28	539	56	192	87	1,458	118	364
29	1,262	57	-	88	908		
30	178	58	-	89	720		
31	547	59	494	90	89		





RESEARCH

E4TheFuture is dedicated to bringing clean, efficient energy home for every American and promotes energy solutions to advance climate protection and economic fairness. Visit <u>www.E4TheFuture.org</u>

E2 is a national, nonpartisan group of business leaders, investors and others who advocate for smart policies that are good for the environment and good for the economy. Visit <u>www.e2.org</u>

BW Research Partnership is a full-service, economic and workforce research consulting firm with offices in Carlsbad, California and Wrentham, Massachusetts. It is the nation's leading provider of accurate, comprehensive energy and clean energy research studies. Visit <u>www.bwresearch.com</u>

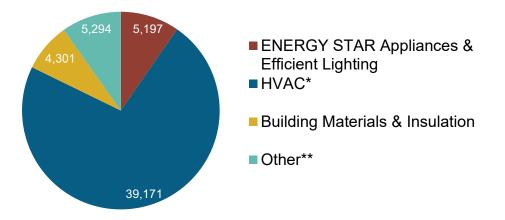
Indiana Energy Efficiency Jobs in America



What are EE Jobs?

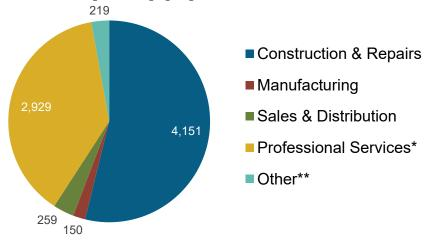
Delivery of goods and services that lower energy use by improving technologies, appliances, buildings, and energy systems.

Jobs by Sector



*Heating, Ventilation, Air Conditioning of higher than standard efficiency/renewable heating & cooling **Other such as energy audits, building certifications, and software services

Firms by Supply Chain



*Professional services includes finance/accounting, architecture, engineering, R&D, etc. **Other such as maintenance, and business and nonprofit organizations

In Indiana, EE Jobs Comprise:

23% of All Construction Jobs

20% of All Energy Sector Jobs

9% of Indiana residents employed in EE are **Veterans**

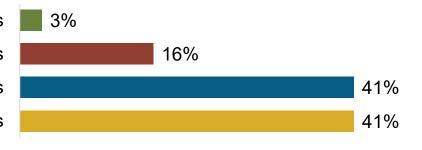
Presented by:



7,709 Energy Efficiency Businesses

Firm Size

- 100 or more employees
 - 20 to 99 employees
 - 6 to 19 employees
 - 1 to 5 employees



Where are EE Jobs?

Congressional						
District	Jobs					
1	5,859					
2	6,944					
3	6,076					
4	5,874					
5	8,052					
6	5,865					
7	4,705					
8	6,892					
9	3,696					

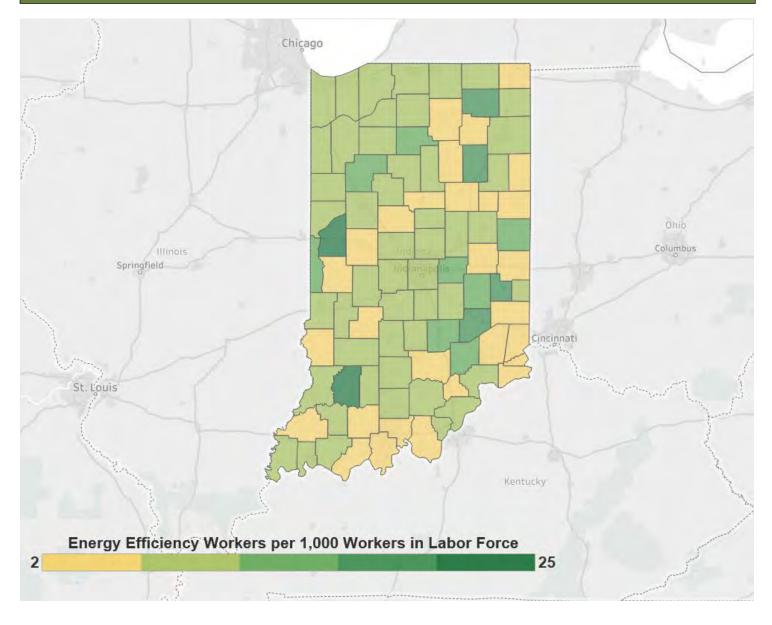
Metropolitan Areas							
Area	Jobs						
Anderson	783						
Bloomington	1,408						
Chicago-Naperville-Joliet	5,798						
Cincinnati-Middletown	523						
Columbus	836						
Elkhart-Goshen	1,721						
Evansville	2,807						
Fort Wayne	3,520						
Indianapolis-Carmel	16,422						
Kokomo	862						
Lafayette	1,365						
Louisville/Jefferson County	1,827						
Michigan City-La Porte	783						
Muncie	678						
South Bend-Mishawaka	2,464						
Terre Haute	1,283						
Rural	10,884						





	State Upper House								
District	Jobs	District	Jobs		District	Jobs		District	Jobs
1	1,836	16	832		31	304	Ī	46	125
2	1,351	17	1,233		32	1,118		47	1,011
3	206	18	1,011		33	2,130		48	814
4	2,080	19	609		34	-		49	1,673
5	600	20	2,495		35	863		50	555
6	456	21	474		36	1,002			
7	2,288	22	89		37	823			
8	958	23	1,163		38	884			
9	2,310	24	1,130		39	1,963			
10	1,271	25	1,171		40	519			
11	680	26	555		41	913			
12	314	27	1,105		42	492			
13	1,494	28	1,778		43	966			
14	1,826	29	1,217		44	331			
15	707	30	2,635		45	1,602			

			State Lower	r House			
District	Jobs	District	Jobs	District	Jobs	District	Jobs
1	510	28	1,121	52	1,441	79	277
2	465	29	1,083	53	474	80	331
3	349	30	430	54	421	81	188
4	1,635	31	573	55	591	82	286
5	1,092	32	251	56	479	83	81
6	1,154	33	367	57	1,477	84	421
7	492	34	125	58	-	85	89
8	841	32	224	59	277	86	922
9	-	33	518	60	456	87	248
10	260	34	1,147	61	233	88	206
11	805	35	54	62	242	89	1,118
12	483	36	1,237	63	719	90	-
13	1,401	37	143	64	1,208	91	634
14	564	38	27	65	304	92	385
15	-	39	586	66	573	93	-
16	617	40	603	67	697	94	54
17	456	41	716	68	107	95	295
18	1,132	42	716	69	54	96	2,192
19	-	43	555	70	1,047	97	224
20	36	44	1,231	71	403	98	-
21	1,253	45	72	72	-	99	-
22	425	46	135	73	197	100	-
23	743	47	1,691	74	358		
24	2,589	48	671	75	438		
25	501	49	1,121	76	251		
26	18	50	1,083	77	993		
27	479	51	430	78	-		





E4TheFuture is dedicated to bringing clean, efficient energy home for every American and promotes energy solutions to advance climate protection and economic fairness. Visit <u>www.E4TheFuture.org</u>

E2 is a national, nonpartisan group of business leaders, investors and others who advocate for smart policies that are good for the environment and good for the economy. Visit <u>www.e2.org</u>

BW Research Partnership is a full-service, economic and workforce research consulting firm with offices in Carlsbad, California and Wrentham, Massachusetts. It is the nation's leading provider of accurate, comprehensive energy and clean energy research studies. Visit <u>www.bwresearch.com</u>

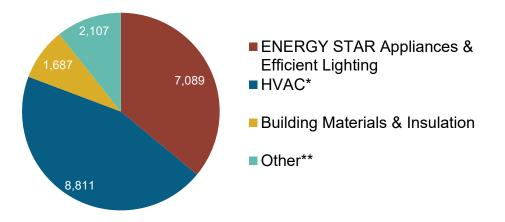
Iowa Energy Efficiency Jobs in America



What are EE Jobs?

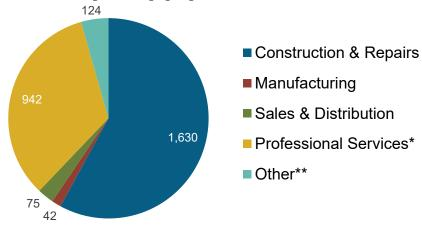
Delivery of goods and services that lower energy use by improving technologies, appliances, buildings, and energy systems.

Jobs by Sector



*Heating, Ventilation, Air Conditioning of higher than standard efficiency/renewable heating & cooling **Other such as energy audits, building certifications, and software services

Firms by Supply Chain



*Professional services includes finance/accounting, architecture, engineering, R&D, etc. **Other such as maintenance, and business and nonprofit organizations In Iowa, EE Jobs Comprise:

of All Construction Jobs

23% of All Energy Sector Jobs

8% of lowa residents employed in EE are Veterans

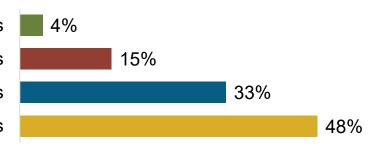
Presented by:



2,813 Energy Efficiency Businesses

Firm Size

- 100 or more employees
 - 20 to 99 employees
 - 6 to 19 employees
 - 1 to 5 employees



Where are EE Jobs?

Congre		
District	Jobs	
1	5,170	An
2	4,237	Ce
3	5,231	Da Isla
4	5,056	De

Metropolitan Areas	S
Area	Jobs
Ames	520
Cedar Rapids	1,687
Davenport-Moline-Rock Island	1,005
Des Moines-W. Des Moines	4,036
Dubuque	562
Iowa City	929
Omaha-Council Bluffs	697
Sioux City	603
Waterloo-Cedar Falls	941
Rural	8,714

I help lower the energy burden for citizens in need.

Tony Wernke, Operation: New View Community Action Agency, Dubuque, IA

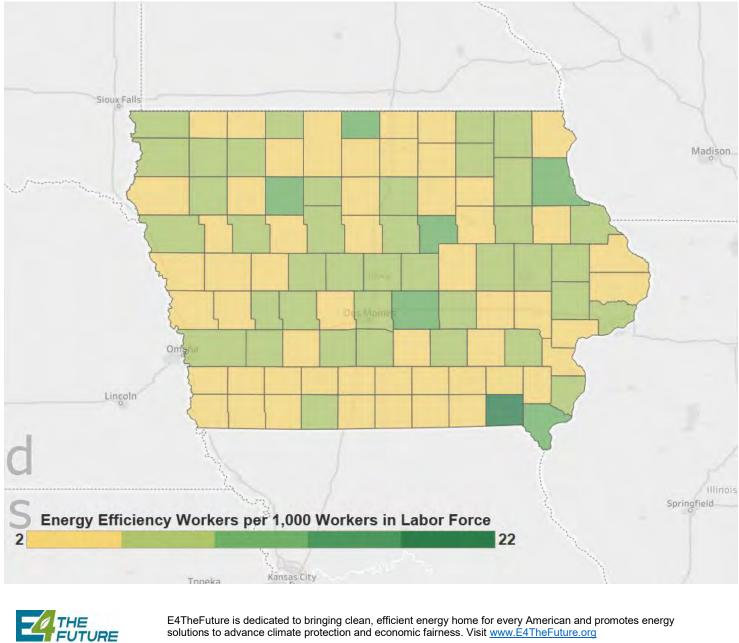






	State Upper House							
District	Jobs	District	Jobs	District	Jobs	District	Jobs	
1	694	14	544	27	120	40	323	
2	438	15	465	28	344	41	276	
3	657	16	882	29	895	42	292	
4	495	17	182	30	297	43	5	
5	371	18	735	31	198	44	438	
6	612	19	146	32	360	45	448	
7	52	20	-	33	1,179	46	292	
8	310	21	214	34	182	47	255	
9	354	22	68	35	73	48	125	
10	1,340	23	438	36	350	49	240	
11	263	24	313	37	909	50	-	
12	250	25	563	38	361		•	
13	271	26	856	39	219			

			State Lowe	r House			
District	Jobs	District	Jobs	District	Jobs	District	Jobs
1	396	27	120	53	-	79	78
2	298	28	424	54	120	80	245
3	255	29	31	55	177	81	89
4	182	30	434	56	167	82	188
5	156	31	74	57	579	83	167
6	500	32	808	58	317	84	125
7	318	33	104	59	-	85	5
8	177	34	78	60	297	86	-
9	241	35	308	61	198	87	188
10	130	36	427	62	-	88	250
11	156	37	146	63	167	89	276
12	455	38	-	64	193	90	172
13	52	39	-	65	980	91	21
14	-	40	-	66	199	92	271
15	310	41	-	67	167	93	235
16	-	42	214	68	16	94	21
17	188	43	68	69	73	95	36
18	167	44	-	70	-	96	89
19	1,084	45	427	71	256	97	235
20	255	46	10	72	94	98	5
21	211	47	203	73	589	99	-
22	52	48	109	74	320	100	-
23	104	49	89	75	246	_	
24	146	50	474	76	115		
25	198	51	334	77	73	_	
26	73	52	522	78	146		



bw

solutions to advance climate protection and economic fairness. Visit www.E4TheFuture.org

E2 is a national, nonpartisan group of business leaders, investors and others who advocate for smart policies that are good for the environment and good for the economy. Visit www.e2.org

BW Research Partnership is a full-service, economic and workforce research consulting firm with offices in Carlsbad, California and Wrentham, Massachusetts. It is the nation's leading provider of accurate, comprehensive energy and clean energy research studies. Visit www.bwresearch.com

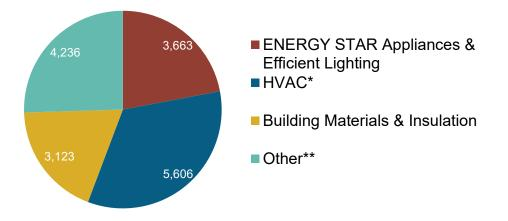
Kansas Energy Efficiency Jobs in America



What are EE Jobs?

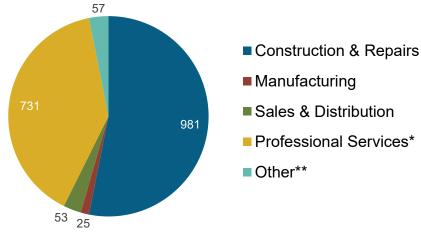
Delivery of goods and services that lower energy use by improving technologies, appliances, buildings, and energy systems.

Jobs by Sector



*Heating, Ventilation, Air Conditioning of higher than standard efficiency/renewable heating & cooling **Other such as energy audits, building certifications, and software services

Firms by Supply Chain



*Professional services includes finance/accounting, architecture, engineering, R&D, etc. **Other such as maintenance, and business and nonprofit organizations

In Kansas, EE Jobs Comprise:

12% of All Construction Jobs

20% of All Energy Sector Jobs

13% of Kansas residents employed in EE are Veterans

Presented by:



1,848 Energy Efficiency Businesses

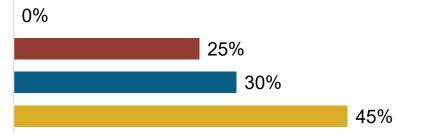
Firm Size

100 or more employees

20 to 99 employees

6 to 19 employees

1 to 5 employees



Where are EE Jobs?

Congre	essional	Metropolita	Metropolitan Areas		
District	Jobs	Area	Jobs		
1	4,996	Kansas City	5,053		
2	3,495	Lawrence	631		
3	4,310	Manhattan	592		
4	3,826	St. Joseph	37		
		Topeka	1,275		
		Wichita	3,580		
		Rural	5,459		



Jackson Swearer, Interfaith Housing Services, Hutchinson, KS

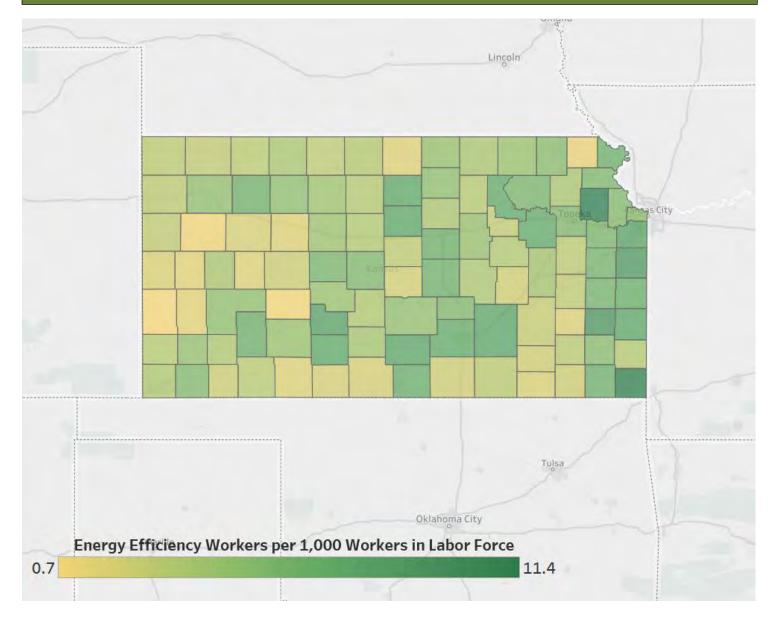






	State Upper House						
District	Jobs	District	Jobs	District	Jobs	District	Jobs
1	852	14	854	27	130	40	654
2	643	15	157	28	65		
3	330	16	723	29	803		
4	324	17	330	30	-		
5	43	18	714	31	92		
6	573	19	308	32	292		
7	686	20	27	33	767		
8	1,241	21	32	34	353		
9	843	22	216	35	340		
10	158	23	-	36	367		
11	443	24	444	37	65		
12	498	25	956	38	362		
13	335	26	324	39	286		

			State Lower	House			
District	Jobs	District	Jobs	District	Jobs	District	Jobs
1	265	33	173	65	5	97	-
2	259	34	27	66	5	98	-
3	-	35	•	67	· ·	99	-
4	66	36	•	68	43	100	-
5	243	37	•	69	396	101	348
6	92	38	205	70	65	102	-
7	162	39	16	71	-	103	-
8	454	40	5	72	212	104	-
9	54	41	11	73	248	105	-
10	276	42	346	74	81	106	151
11	27	43	-	75	22	107	124
12	386	44	92	76	43	108	130
13	65	45	38	77	130	109	281
14	574	46	11	78	-	110	362
15	-	47	205	79	157	111	-
16	960	48	-	80	38	112	-
17	113	49	-	81	314	113	157
18	103	50	367	82	-	114	27
19	540	51	652	83	378	115	416
20	340	52	· · ·	84	646	116	54
21	86	53	93	85	194	117	108
22	-	54	76	86	173	118	259
23	-	55	248	87	· ·	119	-
24	246	56	130	88	· ·	120	157
25	59	57	•	89	113	121	16
26	65	58	•	90	146	122	189
27	189	59	16	91	76	123	-
28	-	60	•	92	216	124	227
29	-	61	49	93	292	125	-
30	-	62	162	94	313		
31	187	63	38	95	-		
32	232	64	313	96	-		





E4TheFuture is dedicated to bringing clean, efficient energy home for every American and promotes energy solutions to advance climate protection and economic fairness. Visit <u>www.E4TheFuture.org</u>

E2 is a national, nonpartisan group of business leaders, investors and others who advocate for smart policies that are good for the environment and good for the economy. Visit <u>www.e2.org</u>

BW Research Partnership is a full-service, economic and workforce research consulting firm with offices in Carlsbad, California and Wrentham, Massachusetts. It is the nation's leading provider of accurate, comprehensive energy and clean energy research studies. Visit <u>www.bwresearch.com</u>

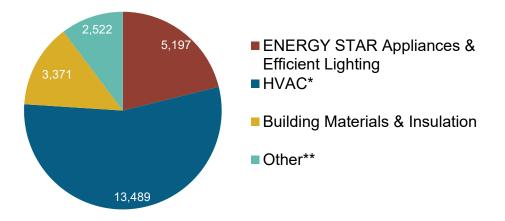
Kentucky Energy Efficiency Jobs in America



What are EE Jobs?

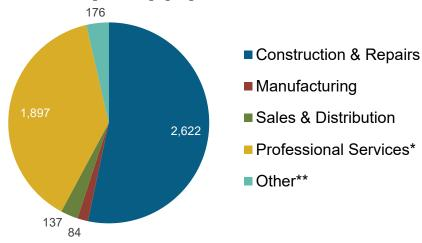
Delivery of goods and services that lower energy use by improving technologies, appliances, buildings, and energy systems.

Jobs by Sector



*Heating, Ventilation, Air Conditioning of higher than standard efficiency/renewable heating & cooling **Other such as energy audits, building certifications, and software services

Firms by Supply Chain



*Professional services includes finance/accounting, architecture, engineering, R&D, etc. **Other such as maintenance, and business and nonprofit organizations In Kentucky, EE Jobs Comprise:

15% of All Construction Jobs

16% of All Energy Sector Jobs

13% of Kentucky residents employed in EE are Veterans

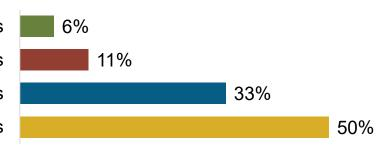
Presented by:



4,916 Energy Efficiency Businesses

Firm Size

- 100 or more employees
 - 20 to 99 employees
 - 6 to 19 employees
 - 1 to 5 employees



Where are EE Jobs?

Congr	essional	
District	Jobs	
1	4,499	Bow
2	4,605	Cinc
3	5,331	Clar
4	3,998	Eliza
5	2,506	Evar
6	3,639	Hunt
		Ιονί

Metropolitan Areas							
Area	Jobs						
Bowling Green	541						
Cincinnati-Middletown	680						
Clarksville	9,032						
Elizabethtown	213						
Evansville	855						
Huntington-Ashland	996						
Lexington-Fayette	941						
Louisville/Jefferson County	511						
Owensboro	3,098						
Rural	3,261						

I help small businesses in Appalachian KY reduce their utility bills.

Carrie Ray, MACED, Lexington, KY

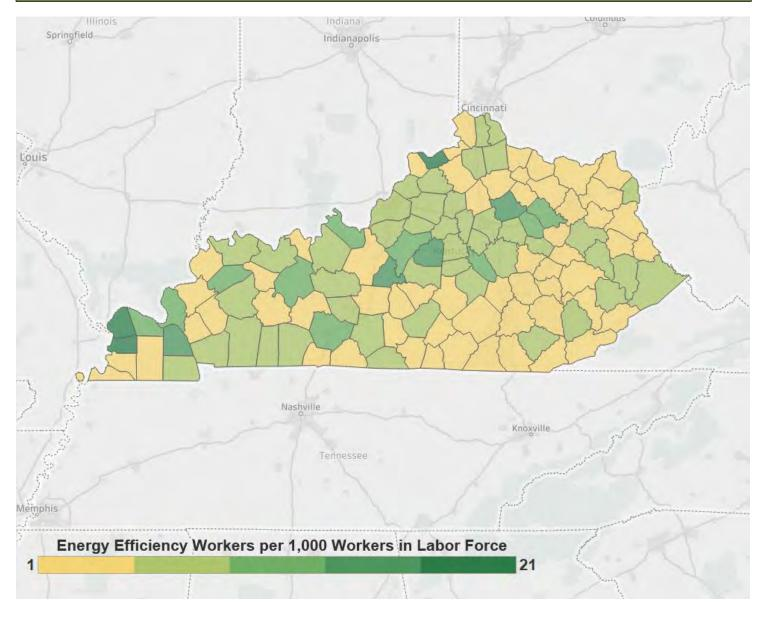






	State Upper House										
District	Jobs	District	Jobs	District	Jobs	District	Jobs				
1	687	11	951	21	788	31	409				
2	897	12	1,270	22	472	32	130				
3	653	13	1,080	23	298	33	1,762				
4	699	14	1,599	24	473	34	356				
5	1,211	15	631	25	185	35	69				
6	494	16	432	26	688	36	425				
7	727	17	651	27	411	37	110				
8	336	18	610	28	213	38	219				
9	590	19	2,066	29	507		•				
10	631	20	631	30	219						

	State Lower House									
District	Jobs	District	Jobs		District	Jobs		District	Jobs	
1	849	28	309		52	603		79	-	
2	484	29	790		53	274		80	34	
3	-	30	761		54	219		81	-	
4	391	31	475		55	261		82	295	
5	86	32	832		56	285		83	89	
6	110	33	439		57	-		84	240	
7	905	34	295		58	41		85	192	
8	27	35	144		59	27		86	48	
9	226	36	21		60	692		87	62	
10	843	37	27		61	418		88	-	
11	-	38	137		62	14		89	14	
12	34	39	790		63	776		90	55	
13	-	40	123		64	158		91	117	
14	110	41	1,536		65	14		92	336	
15	117	42	-		66	-		93	69	
16	836	43	-		67	233		94	48	
17	363	44	-		68	27		95	199	
18	34	45	295		69	-		96	226	
19	55	46	-		70	288		97	137	
20	-	47	679		71	520		98	384	
21	199	48	144		72	583		99	59	
22	62	49	62		73	213		100	-	
23	254	50	226		74	89				
24	302	51	192		75	788				
25	-	28	309		76	302				
26	521	29	790		77	-				
27	69	30	761		78	-				





PARTNERSHI

E4TheFuture is dedicated to bringing clean, efficient energy home for every American and promotes energy solutions to advance climate protection and economic fairness. Visit <u>www.E4TheFuture.org</u>

E2 is a national, nonpartisan group of business leaders, investors and others who advocate for smart policies that are good for the environment and good for the economy. Visit <u>www.e2.org</u>

BW Research Partnership is a full-service, economic and workforce research consulting firm with offices in Carlsbad, California and Wrentham, Massachusetts. It is the nation's leading provider of accurate, comprehensive energy and clean energy research studies. Visit <u>www.bwresearch.com</u>

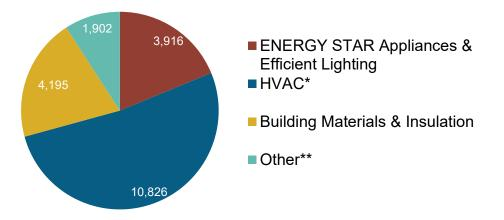
Louisiana Energy Efficiency Jobs in America



What are EE Jobs?

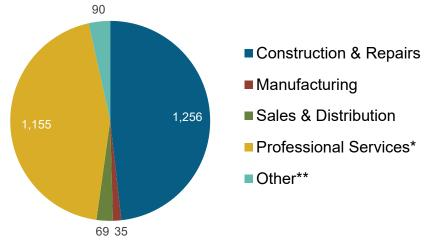
Delivery of goods and services that lower energy use by improving technologies, appliances, buildings, and energy systems.

Jobs by Sector



*Heating, Ventilation, Air Conditioning of higher than standard efficiency/renewable heating & cooling **Other such as energy audits, building certifications, and software services

Firms by Supply Chain



*Professional services includes finance/accounting, architecture, engineering, R&D, etc. **Other such as maintenance, and business and nonprofit organizations In Louisiana, EE Jobs Comprise:

of All Construction Jobs

13% of All Energy Sector Jobs

15% of Louisiana residents employed in EE are Veterans

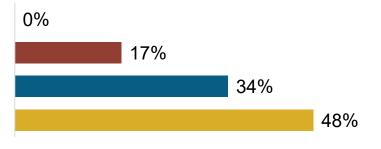
Presented by:



2,605 Energy Efficiency Businesses

Firm Size

- 100 or more employees
 - 20 to 99 employees
 - 6 to 19 employees
 - 1 to 5 employees



Where are EE Jobs?

Congr	Congressional			
District	Jobs		A	
1	5,857		Alexandria	
2	3,862		Baton Rouge	
3	3,740		Houma-Bayou	
4	2,714		Lafayette	
5	2,223		Lake Charles	
6	2,444		Monroe	
			New Orleans-M	

Metropolitan Areas							
Area	Jobs						
Alexandria	657						
Baton Rouge	4,026						
Houma-Bayou Cane-Thibodaux	930						
Lafayette	1,764						
Lake Charles	857						
Monroe	740						
New Orleans-Metairie-Kenner	6,883						
 Shreveport-Bossier City	1,738						
Rural	3,244						



Camille Pollan, City of New Orleans, New Orleans, LA

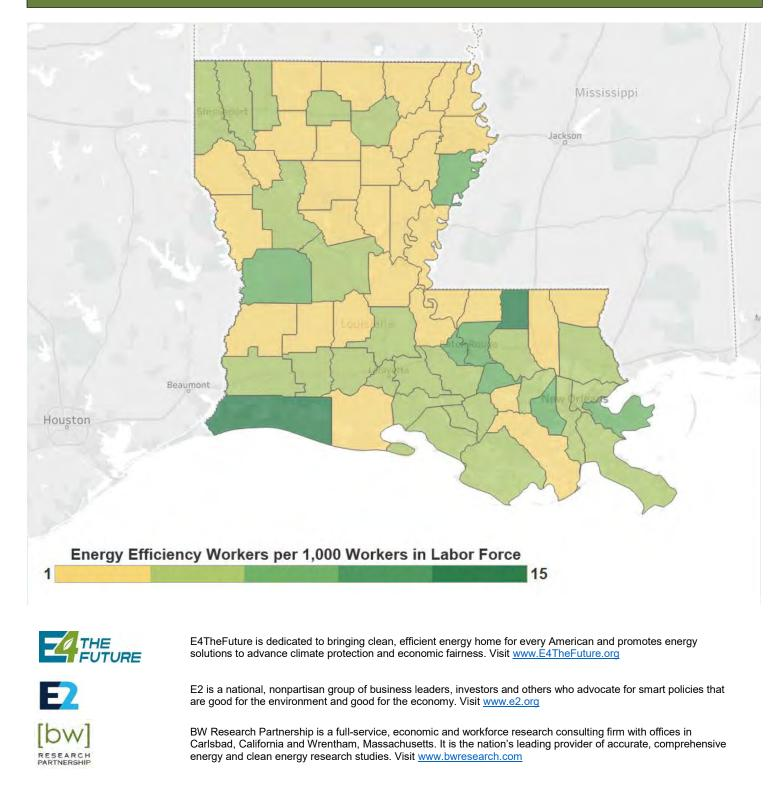






	State Upper House										
District	Jobs	District	Jobs	District	Jobs	District	Jobs				
1	716	11	966	21	376	31	172				
2	948	12	113	22	612	32	424				
3	860	13	266	23	1,232	33	742				
4	1,267	14	1,731	24	226	34	38				
5	781	15	298	25	903	35	4				
6	1,185	16	-	26	117	36	549				
7	273	17	306	27	247	37	933				
8	13	18	214	28	172	38	298				
9	914	19	252	29	958	39	84				
10	730	20	705	30	215						

			State Lower	House			
District	Jobs	District	Jobs	District	Jobs	District	Jobs
1	378	28	62	55	-	82	95
2	955	29	331	56	269	83	125
3	232	30		57	35	84	210
4	-	31	1,083	58	370	85	207
5	31	32	51	59	152	86	12
6	-	33	421	60	19	87	-
7	86	34	170	61	479	88	-
8	-	35	12	62	140	89	160
9	-	36	148	63	12	90	78
10	117	37	101	64	295	91	1,122
11	207	38	226	65	354	92	-
12	55	39	207	66	938	93	495
13	275	40	4	67	300	94	121
14	538	41	78	68	-	95	8
15	19	42	8	69	-	96	-
16	-	43	246	70	-	97	31
17	66	44	183	71	-	98	-
18	264	45	-	72	317	99	58
19	117	46	70	73	445	100	31
20	97	47	148	74	499	101	-
21	35	48	262	75	-	102	105
22	129	49	23	76	335	103	116
23	16	50	214	77	62	104	-
24	247	51	764	78	749	_	
25	503	52	39	79	117		
26	-	53	39	80	896	_	
27	62	54	74	81	94		



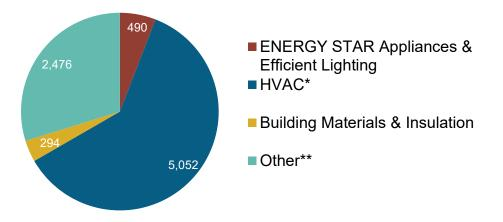
MAINE Energy Efficiency Jobs in America



What are EE Jobs?

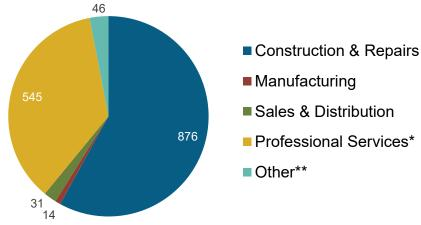
Delivery of goods and services that lower energy use by improving technologies, appliances, buildings, and energy systems.

Jobs by Sector



*Heating, Ventilation, Air Conditioning of higher than standard efficiency/renewable heating & cooling **Other such as energy audits, building certifications, and software services

Firms by Supply Chain



*Professional services includes finance/accounting, architecture, engineering, R&D, etc. **Other such as maintenance, and business and nonprofit organizations In Maine, EE Jobs Comprise:

20% of All Construction Jobs

35% of All Energy Sector Jobs

12% of Maine residents employed in EE are Veterans

Presented by:



1,511 Energy Efficiency Businesses

Firm Size

- 100 or more employees
 - 20 to 99 employees
 - 6 to 19 employees
 - 1 to 5 employees



Where are EE Jobs?

Congressional			Metropolitan Areas		
District Jobs		Γ	Area	Jobs	
1	4,851		Bangor	889	
2	3,461	1	Lewiston-Auburn	538	
		1	Portland- South Portland	3,624	
			Rural	3,261	

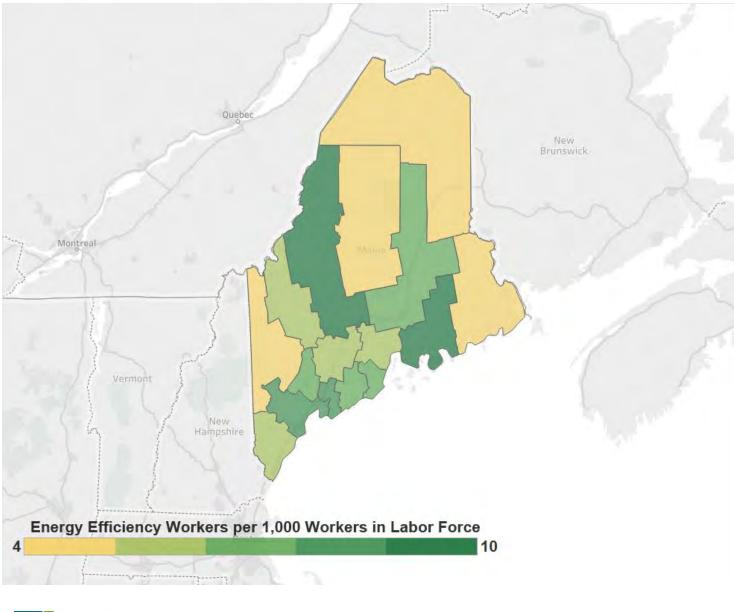




	State Upper House										
District	Jobs	District	Jobs	District	Jobs	District	Jobs				
1	142	11	230	21	176	31	197				
2	219	12	316	22	173	32	402				
3	214	13	281	23	243	33	231				
4	155	14	489	24	346	34	141				
5	430	15	28	25	486	35	277				
6	197	16	184	26	66						
7	425	17	173	27	588						
8	173	18	225	28	-						
9	51	19	206	29	349						
10	138	20	213	30	150						

State Lower House

District	Jobs	District	Jobs	District	Jobs	District	Jobs
1	119	40	-	79	40	118	32
2	26	41	-	80	26	119	76
3	131	42	-	81	126	120	-
4	170	43	76	82	6	121	31
5	63	44	-	83	24	122	20
6	-	45	134	84	18	123	21
7	-	46	31	85	-	124	-
8	92	47	63	86	-	125	-
9	248	48	80	87	37	126	-
10	63	49	133	88	14	127	-
11	-	50	-	89	79	128	81
12	-	51	93	90	99	129	47
13	29	52	-	91	72	130	41
14	125	53	70	92	47	131	166
15	-	54	68	93	89	132	-
16	64	55	93	94	98	133	60
17	29	56	34	95	53	134	113
18	28	57	58	96	64	135	64
19	-	58	176	97	81	136	75
20	67	59	-	98	43	137	73
21	18	60	-	99	23	138	32
22	69	61	-	100	61	139	35
23	47	62	134	101	391	140	48
24	154	63	-	102	66	141	46
25	-	64	15	103	-	142	-
26	105	65	52	104	41	143	8
27	281	66	23	105	28	144	78
28	136	67	-	106	38	145	17
29	-	68	53	107	67	146	60
30	37	69	78	108	63	147	63
31	-	70	64	109	-	148	28
32	-	71	35	110		149	-
33	-	72	40	111	5	150	58
34	-	73	52	112	111	151	6
35	-	74	38	113	42	152	-
36	261	75	50	114	2	153	-
37	-	76	71	115	28	_	
38	321	77	258	116	17	-	
39	6	78	118	117	56		





E4TheFuture is dedicated to bringing clean, efficient energy home for every American and promotes energy solutions to advance climate protection and economic fairness. Visit <u>www.E4TheFuture.org</u>



E2 is a national, nonpartisan group of business leaders, investors and others who advocate for smart policies that are good for the environment and good for the economy. Visit <u>www.e2.org</u>

BW Research Partnership is a full-service, economic and workforce research consulting firm with offices in Carlsbad, California and Wrentham, Massachusetts. It is the nation's leading provider of accurate, comprehensive energy and clean energy research studies. Visit <u>www.bwresearch.com</u>

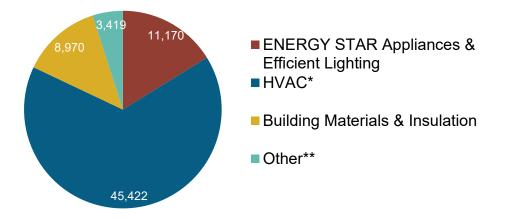
MARYLAND Energy Efficiency Jobs in America



What are EE Jobs?

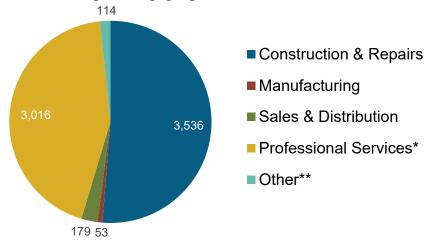
Delivery of goods and services that lower energy use by improving technologies, appliances, buildings, and energy systems.

Jobs by Sector



*Heating, Ventilation, Air Conditioning of higher than standard efficiency/renewable heating & cooling **Other such as energy audits, building certifications, and software services

Firms by Supply Chain



*Professional services includes finance/accounting, architecture, engineering, R&D, etc. **Other such as maintenance, and business and nonprofit organizations In Maryland, EE Jobs Comprise:

31% of All **Construction** Jobs

54% of All Energy Sector Jobs

8% of Maryland residents employed in EE are **Veterans**

Presented by:

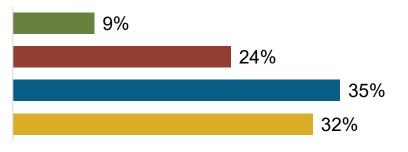


6,898 Energy Efficiency Businesses

Firm Size

100 or more employees

- 20 to 99 employees
 - 6 to 19 employees
 - 1 to 5 employees



Where are EE Jobs?

Congr	essional	Metropolitan Areas			
District Jobs		Area	Jobs		
1	13,327	Baltimore-Towson	31,917		
2	11,708	Cumberland	698		
3	13,171	Hagerstown-Martinsburg	1,606		
4	6,217	Philadelphia-Camden-Wilmington	1,421		
5	4,755	Salisbury	1,229		
6	12,540	Washington-Arlington-Alexandria	27,627		
7	1,730	Rural	4,482		
8	5,533		•		



Devere Home Performance, Glen Burnie, MD

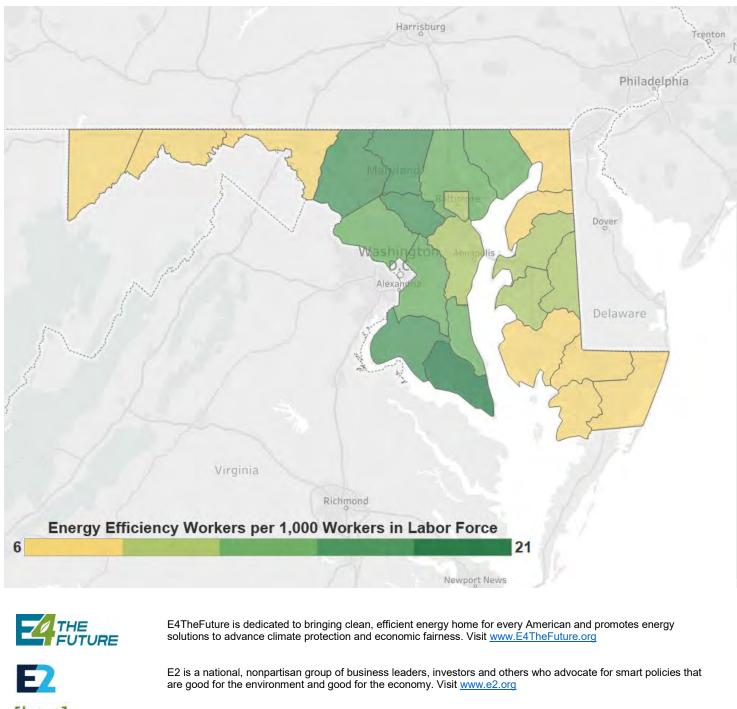
Energy efficiency: America's Job-creation powerhouse





	State Upper House									
District	Jobs	District	Jobs	District	Jobs		District	Jobs		
1	2,235	15	4,227	29	753		43	271		
2	634	16	3,552	30	2,828		44	-		
3	2,862	17	2,226	31	2,674		45	238		
4	2,166	18	1,334	32	40		46	-		
5	1,624	19	185	33	357		47	132		
6	1,926	20	878	34	598					
7	2,892	21	2,087	35	861					
8	974	22	2,039	36	1,740					
9	2,807	23	990	37	2,447					
10	1,981	24	730	38	1,028					
11	3,356	25	687	39	-					
12	2,100	26	370	40	4,270					
13	1,162	27	1,030	41	-					
14	2,278	28	1,256	42	158					

	State Lower House									
District	Jobs	District	Jobs		District	Jobs	District	Jobs		
4	5,094	22	2,039		03B	13	37B	1,149		
5	1,624	24	730		09A	79	38A	460		
6	1,926	25	1,268		23A	198	38B	132		
7	2,892	26	370		23B	211	38C	436		
8	974	28	1,282		27A	79	42A	13		
10	2,186	32	1,274		27B	423	42B	145		
11	3,356	33	2,986		27C	502	47A	132		
12	4,088	36	2,337		29A	264				
13	1,591	40	4,270		29B	462				
14	2,384	43	271		29C	26				
15	4,227	45	238		30A	317				
16	3,552	46	304		30B	264				
17	2,226	01A	1,017		31A	753				
18	1,334	01B	26		34A	598				
19	185	01C	1,191		35A	158				
20	878	02A	291		35B	106				
21	2,087	03A	264		37A	1,298				



BW Research Partnership is a full-service, economic and workforce research consulting firm with offices in Carlsbad, California and Wrentham, Massachusetts. It is the nation's leading provider of accurate, comprehensive energy and clean energy research studies. Visit <u>www.bwresearch.com</u>

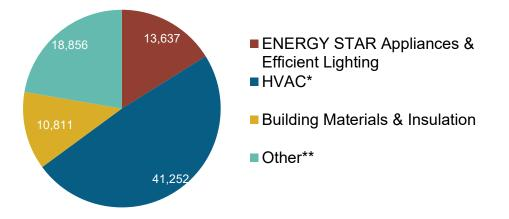
MASSACHUSETTS **Energy Efficiency Jobs in America**



What are EE Jobs?

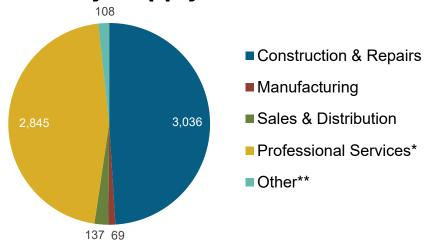
Delivery of goods and services that lower energy use by improving technologies, appliances, buildings, and energy systems.

Jobs by Sector



Heating, Ventilation, Air Conditioning of higher than standard efficiency/renewable heating & cooling **Other such as energy audits, building certifications, and software services

Firms by Supply Chain



*Professional services includes finance/accounting, architecture, engineering, R&D, etc, **Other such as maintenance, and business and nonprofit organizations

In Massachusetts, **EE Jobs Comprise:**

24% of All **Construction** Jobs

47% of All Energy Sector Jobs

10% of Massachusetts residents employed in EE are Veterans

Presented by:

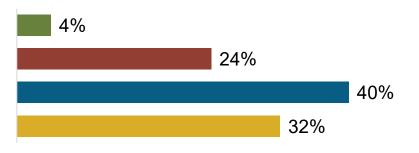


Good for the Environment.

6,195 Energy Efficiency Businesses

Firm Size

- 100 or more employees
 - 20 to 99 employees
 - 6 to 19 employees
 - 1 to 5 employees



Where are EE Jobs?

Congressional					
District	Jobs				
1	7,517				
2	8,156				
3	8,644				
4	10,686				
5	10,049				
6	10,567				
7	8,995				
8	10,937				
9	9,005				

Metropolitan Areas						
Area	Jobs					
Barnstable Town	3,855					
Boston-Cambridge-Quincy	58,387					
Pittsfield	1,710					
Providence-New Bedford-Fall River	5,364					
Springfield	6,992					
Worcester	7,642					
Rural	607					
	•					



Perla Durandis, ICON Architecture, Inc., Brockton, MA

Energy efficiency: America's Job-creation powerhouse

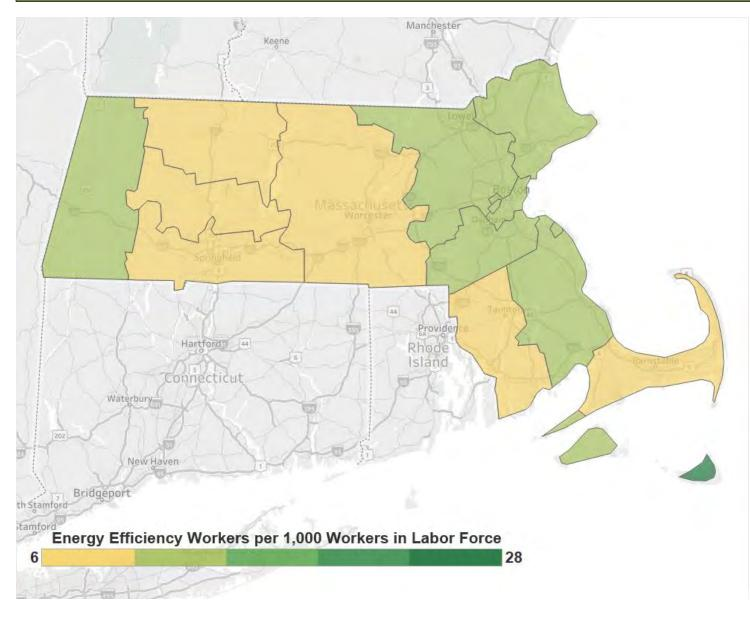




	State Upper House									
District	Jobs	District	Jobs	District	Jobs	District	Jobs			
1	2,594	12	1,030	23	1,030	34	1,825			
2	2,488	13	1,769	24	1,256	35	1,193			
3	2,151	14	3,738	25	753	36	2,171			
4	2,190	15	2,841	26	2,828	37	1,585			
5	994	16	3,485	27	2,674	38	1,330			
6	1,823	17	2,645	28	40	39	2,451			
7	1,161	18	1,996	29	357	40	2,949			
8	1,336	19	2,384	30	598					
9	1,427	20	2,407	31	861					
10	2,621	21	2,977	32	1,740					
11	1,124	22	969	33	2,447					

State Lower House District District Jobs District Jobs Jobs District Jobs 1,542 <u>61</u> <u>693</u> <u>184</u> <u>76</u> 1,009 1,009 <u>443</u> ---1,167 1,616 1,024 <u>117</u> 1,040 77 214 <u>119</u> 1,288 1,560 <u>418</u> <u>1,153</u> 35 1.539 <u>128</u> <u>993</u> <u>398</u> 1,041 <u>131</u> 1,773 1,234 <u>753</u> 1,229 8,503 <u>98</u> 100 1,094 <u>765</u>

<u>591</u>





E4TheFuture is dedicated to bringing clean, efficient energy home for every American and promotes energy solutions to advance climate protection and economic fairness. Visit <u>www.E4TheFuture.org</u>



E2 is a national, nonpartisan group of business leaders, investors and others who advocate for smart policies that are good for the environment and good for the economy. Visit <u>www.e2.org</u>

BW Research Partnership is a full-service, economic and workforce research consulting firm with offices in Carlsbad, California and Wrentham, Massachusetts. It is the nation's leading provider of accurate, comprehensive energy and clean energy research studies. Visit <u>www.bwresearch.com</u>

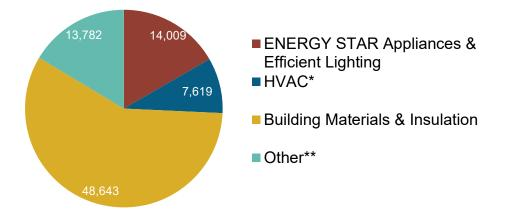
MICHIGAN Energy Efficiency Jobs in America



What are EE Jobs?

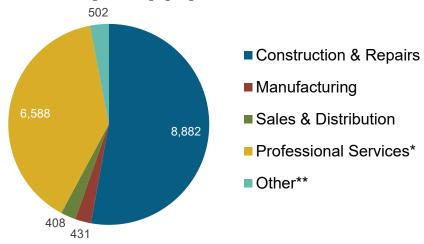
Delivery of goods and services that lower energy use by improving technologies, appliances, buildings, and energy systems.

Jobs by Sector



*Heating, Ventilation, Air Conditioning of higher than standard efficiency/renewable heating & cooling **Other such as energy audits, building certifications, and software services

Firms by Supply Chain



*Professional services includes finance/accounting, architecture, engineering, R&D, etc. **Other such as maintenance, and business and nonprofit organizations In Michigan, EE Jobs Comprise:

of All Construction Jobs

20% of All Energy Sector Jobs

11% of Michigan residents employed in EE are **Veterans**

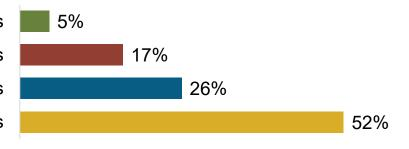
Presented by:



16,810 Energy Efficiency Businesses

Firm Size

- 100 or more employees
 - 20 to 99 employees
 - 6 to 19 employees
 - 1 to 5 employees



16,916

Where are EE Jobs?

Congr	essional	Metropolitan Areas	
District	Jobs	Area	Jobs
1	8,432	Ann Arbor	3,307
2	9,003	Battle Creek	1,007
3	4,354	Bay City	658
4	6,406	Detroit-Warren-Livonia	36,520
5	3,912	Flint	2,579
6	5,806	Grand Rapids-Wyoming	7,252
7	8,294	Holland-Grand Haven	2,454
8	5,403	Jackson	1,101
9	10,054	Kalamazoo-Portage	2,755
10	5,236	Lansing-East Lansing	3,597
11	6,136	Monroe	925
12	3,740	Muskegon-Norton Shores	1,114
13	3,884	Niles-Benton Harbor	1,852
14	3,392	Saginaw-Saginaw Township North	1,724
	•	South Bend-Mishawaka	291

Rural

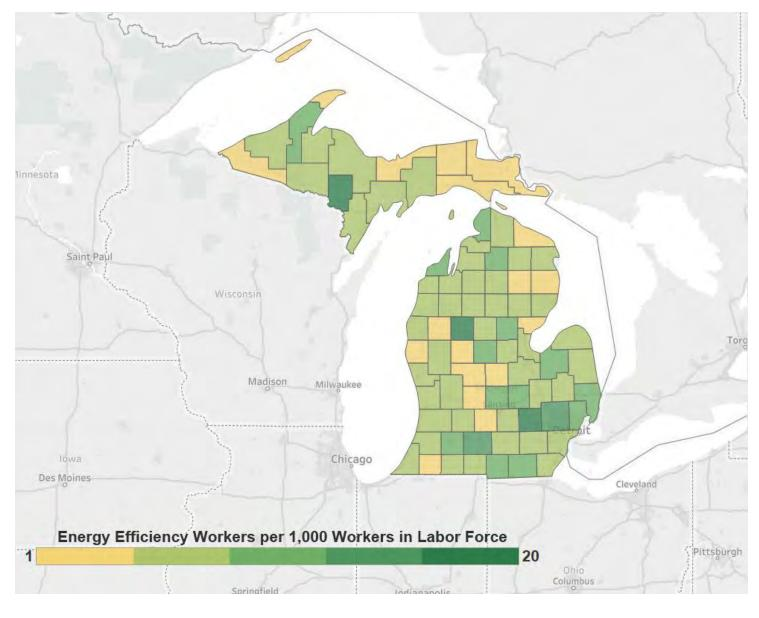




	State Upper House									
District	Jobs	District	Jobs	District	Jobs	District	Jobs			
1	3,319	11	5,489	21	2,620	31	2,139			
2	618	12	4,376	22	2,164	32	1,245			
3	1,885	13	2,953	23	2,745	33	1,746			
4	327	14	1,950	24	1,047	34	1,427			
5	670	15	2,125	25	2,241	35	3,123			
6	1,235	16	2,244	26	3,834	36	1,769			
7	2,684	17	1,948	27	1,215	37	2,436			
8	3,665	18	2,593	28	4,063	38	2,571			
9	1,769	19	2,544	29	412					
10	1,277	20	2,191	30	1,390					

State Lower House

District	Jobs	District	Jobs	District	Jobs	District	Jobs
1	597	35	2,265	69	53	103	986
2	293	36	576	70	786	104	492
3	503	37	1,728	71	241	105	1,404
4	649	38	1,916	72	2,290	106	1,037
5	785	39	387	73	2,543	107	655
6	921	40	1,413	74	1,398	108	964
7	94	41	1,288	75	377	109	767
8	534	42	1,403	76	-	110	850
9	188	43	555	77	115	103	986
10	-	44	387	78	577	104	492
11	1,183	45	450	79	450	105	1,404
12	1,162	46	471	80	1,303	106	1,037
13	766	47	922	81	995	107	655
14	482	48	586	82	576	108	964
15	94	49	105	83	482	109	767
16	-	50	366	84	597	110	850
17	807	51	160	85	691		
18	1,215	52	1,969	86	283		
19	639	53	859	87	230		
20	1,491	54	453	88	762		
21	-	55	-	89	628		
22	607	56	450	90	-		
23	136	57	880	91	1,005		
24	1,016	58	756	92	108		
25	796	59	1,171	93	408		
26	1,979	60	1,835	94	1,277		
27	733	61	94	95	285		
28	534	62	1,099	96	378		
29	1,936	63	419	97	761		
30	963	64	869	98	712		
31	503	65	168	99	450		
32	544	66	1,144	100	565		
33	346	67	1,477	101	1,676		
34	1,173	68	1,215	102	387		





E4TheFuture is dedicated to bringing clean, efficient energy home for every American and promotes energy solutions to advance climate protection and economic fairness. Visit <u>www.E4TheFuture.org</u>

E2 is a national, nonpartisan group of business leaders, investors and others who advocate for smart policies that are good for the environment and good for the economy. Visit <u>www.e2.org</u>

BW Research Partnership is a full-service, economic and workforce research consulting firm with offices in Carlsbad, California and Wrentham, Massachusetts. It is the nation's leading provider of accurate, comprehensive energy and clean energy research studies. Visit <u>www.bwresearch.com</u>

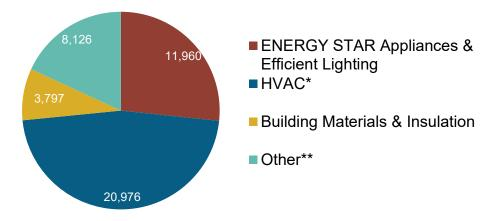
MINNESOTA Energy Efficiency Jobs in America



What are EE Jobs?

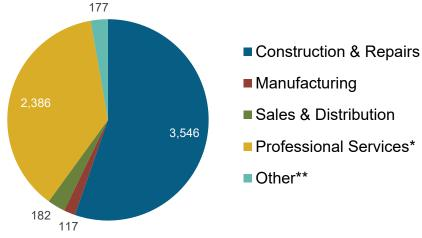
Delivery of goods and services that lower energy use by improving technologies, appliances, buildings, and energy systems.

Jobs by Sector



*Heating, Ventilation, Air Conditioning of higher than standard efficiency/renewable heating & cooling **Other such as energy audits, building certifications, and software services

Firms by Supply Chain



*Professional services includes finance/accounting, architecture, engineering, R&D, etc. **Other such as maintenance, and business and nonprofit organizations In Minnesota, EE Jobs Comprise:

of All Construction Jobs

37% of All Energy Sector Jobs

11% of Minnesota residents employed in EE are **Veterans**

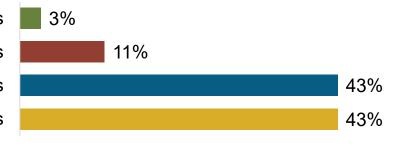
Presented by:



6,408 Energy Efficiency Businesses

Firm Size

- 100 or more employees
 - 20 to 99 employees
 - 6 to 19 employees
 - 1 to 5 employees



Where are EE Jobs?

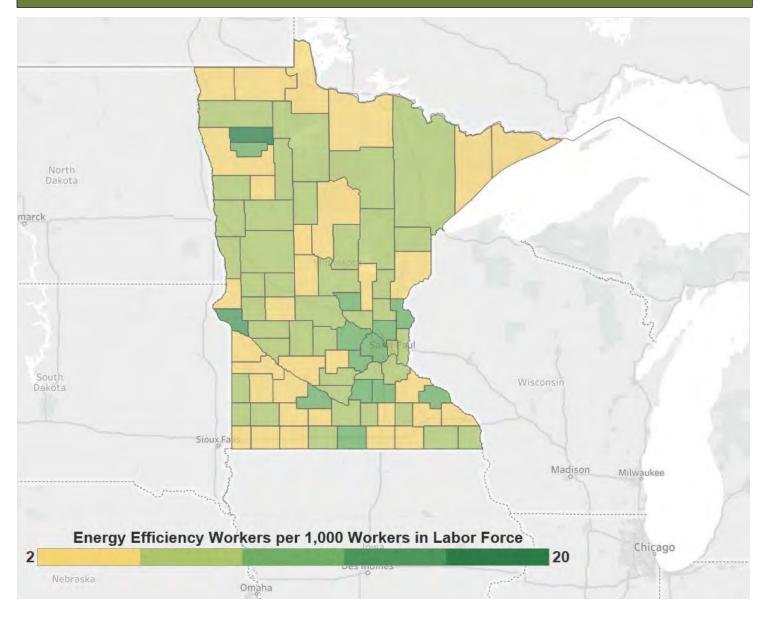
Congressional		Metropolitan Areas	
District	Jobs	Area	Jobs
1	6,744	Duluth	1,670
2	3,851	Fargo	366
3	8,293	Grand Forks	245
4	5,918	La Crosse	166
5	4,980	Mankato-North Mankato	837
6	4,277	Minneapolis-St. Paul-Bloomington	25,554
7	6,489	Rochester	1,566
8	4,306	St. Cloud	1,732
		Rural	12,722





	State Upper House									
District	Jobs	District	Jobs	District	Jobs	District	Jobs			
1	672	18	587	35	148	52	563			
2	1,032	19	707	36	660	53	227			
3	953	20	1,340	37	795	54	148			
4	485	21	1,307	38	743	55	375			
5	620	22	846	39	688	56	125			
6	479	23	922	40	605	57	496			
7	384	24	456	41	871	58	8			
8	1,110	25	679	42	852	59	2,597			
9	930	26	423	43	212	60	620			
10	352	27	524	44	1,665	61	408			
11	401	28	344	45	292	62	109			
12	918	29	719	46	680	63	16			
13	1,368	30	286	47	367	64	985			
14	-	31	1,279	48	632	65	750			
15	914	32	289	49	1,658	66	-			
16	1,211	33	1,214	50	457	67	-			
17	1,012	34	430	51	914					

			State Lowe	er House			
District	Jobs	District	Jobs	District	Jobs	District	Jobs
01A	344	18A	228	36A	274	53A	188
01B	328	18B	360	36B	386	53B	39
02A	492	19A	707	37A	646	54A	133
02B	539	20A	789	37B	149	54B	16
03A	461	20B	550	38A	591	55A	375
03B	492	21A	573	38B	152	55B	-
04A	266	21B	735	39A	336	56A	-
04B	211	22A	534	39B	352	56B	125
05A	227	22B	313	40A	402	57A	496
05B	394	23A	571	40B	203	58B	8
06A	383	23B	352	41A	691	59A	16
06B	96	24A	331	41B	180	59B	2,582
07A	321	24B	125	42A	-	60A	399
07B	63	25A	679	42B	852	60B	221
08A	430	26A	243	43A	126	61A	188
08B	680	26B	180	43B	86	61B	221
09A	649	27A	391	44A	688	62A	109
09B	281	27B	133	44B	977	62B	-
10A	156	28A	117	45A	230	63A	-
10B	195	28B	227	45B	63	63B	16
11A	102	29A	461	46A	508	64A	875
11B	299	29B	258	46B	172	64B	109
12A	579	30A	-	47A	367	65A	94
12B	338	30B	286	47B	-	65B	657
13A	977	31A	704	48A	632	66A	-
13B	391	31B	576	48B	-	66B	-
14A	-	32A	141	49A	1,057	67A	-
14B	-	32B	149	49B	602	67B	-
15A	461	33A	1,016	50A	457	_	
15B	453	33B	198	50B	-	_	
16A	479	34A	391	51A	914	_	
16B	732	34B	39	51B	-	_	
17A	622	35A	-	52A	430	_	
17B	391	35B	149	52B	133		





E4TheFuture is dedicated to bringing clean, efficient energy home for every American and promotes energy solutions to advance climate protection and economic fairness. Visit <u>www.E4TheFuture.org</u>

E2 is a national, nonpartisan group of business leaders, investors and others who advocate for smart policies that are good for the environment and good for the economy. Visit <u>www.e2.org</u>

BW Research Partnership is a full-service, economic and workforce research consulting firm with offices in Carlsbad, California and Wrentham, Massachusetts. It is the nation's leading provider of accurate, comprehensive energy and clean energy research studies. Visit <u>www.bwresearch.com</u>

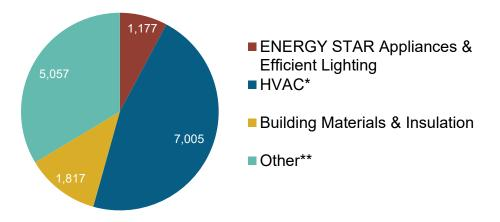
MISSISSIPPI Energy Efficiency Jobs in America



What are EE Jobs?

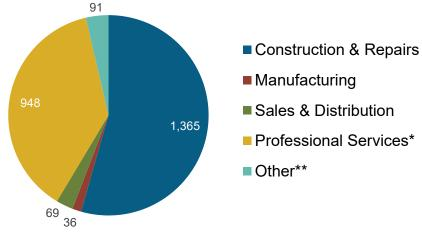
Delivery of goods and services that lower energy use by improving technologies, appliances, buildings, and energy systems.

Jobs by Sector



*Heating, Ventilation, Air Conditioning of higher than standard efficiency/renewable heating & cooling **Other such as energy audits, building certifications, and software services

Firms by Supply Chain



1

*Professional services includes finance/accounting, architecture, engineering, R&D, etc. **Other such as maintenance, and business and nonprofit organizations

In Mississippi, EE Jobs Comprise:

of All Construction Jobs

22% of All Energy Sector Jobs

15% of Mississippi residents employed in EE are **Veterans**

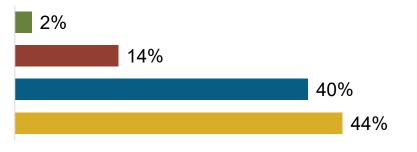
Presented by:



2,509 Energy Efficiency Businesses

Firm Size

- 100 or more employees
 - 20 to 99 employees
 - 6 to 19 employees
 - 1 to 5 employees



Where are EE Jobs?

Congressional		Metropolitan A	reas
District	Jobs	Area	Jobs
1	3,845	Gulfport-Biloxi	1,907
2	4,336	Hattiesburg	882
3	3,274	Jackson	3,470
4	3,600	Memphis	1,253
		Pascagoula	834
		Rural	6,710



Eddie Brown, WWISCAA, Greenville, MS

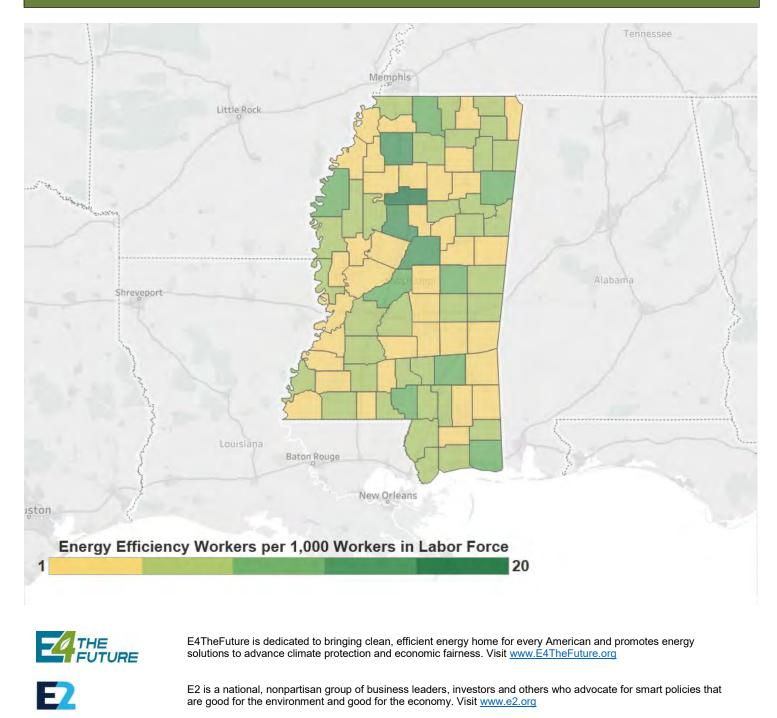






	State Upper House								
District	Jobs	District	Jobs	District	Jobs	District	Jobs		
1	859	15	238	29	574	43	172		
2	-	16	456	30	189	44	60		
3	630	17	33	31	214	45	84		
4	235	18	228	32	392	46	781		
5	94	19	-	33	103	47	533		
6	261	20	704	34	1,112	48	632		
7	238	21	472	35	135	49	117		
8	133	22	228	36	355	50	76		
9	407	23	267	37	420	51	407		
10	142	24	10	38	43	52	-		
11	160	25	631	39	51				
12	341	26	443	40	414				
13	89	27	-	41	80				
14	500	28	199	42	113				

State Lower House							
District	Jobs	District	Jobs	District	Jobs	District	Jobs
1	175	32	133	63	129	94	211
2	8	33	8	64	275	95	703
3	92	34	49	65	152	96	154
4	55	35	224	66	160	97	-
5	519	36	80	67	4	98	2
6	303	37	618	68	320	99	31
7	215	38	4	69	2	100	-
8	39	39	18	70	123	101	-
9	245	40	-	71	-	102	6
10	70	41	-	72	-	103	-
11	14	42	6	73	-	104	-
12	2	43	8	74	-	105	129
13	88	44	49	75	80	106	-
14	18	45	423	76	94	107	-
15	94	46	35	77	88	108	-
16	487	47	49	78	61	109	231
17	-	48	-	79	199	110	177
18	92	49	142	80	263	111	312
19	66	50	21	81	80	112	-
20	113	51	4	82	-	113	-
21	21	52	-	83	-	114	214
22	43	53	443	84	4	115	328
23	195	54	269	85	27	116	-
24	263	55	-	86	35	117	404
25	29	56	757	87	798	118	-
26	10	57	-	88	197	119	92
27	268	58	356	89	-	120	-
28	-	59	515	90	92	121	-
29	123	60	275	91	16	122	47
30	10	61	-	92	-		
31	164	62	179	93	323		



BW Research Partnership is a full-service, economic and workforce research consulting firm with offices in Carlsbad, California and Wrentham, Massachusetts. It is the nation's leading provider of accurate, comprehensive energy and clean energy research studies. Visit <u>www.bwresearch.com</u>

Data Source: Unless otherwise stated, all data are from the 2018 U.S. Energy and Employment Report, May 2018, by NASEO and EFI (see pages 15-17 for methodology details). This methodology -- adopted by the U.S. Dept. of Energy for its 2017 U.S. Energy and Employment Report, approved by the Office of Management and Budget and grounded on data collected by the Bureau of Labor Statistics -- provides the broadly accepted best accounting of all U.S. energy workers.

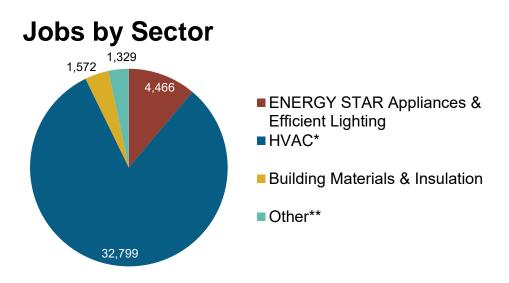
4

MISSOURI Energy Efficiency Jobs in America



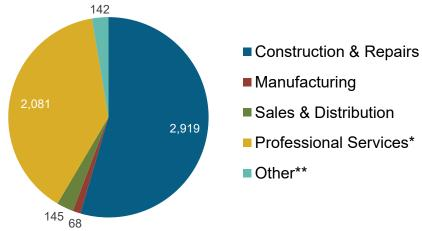
What are EE Jobs?

Delivery of goods and services that lower energy use by improving technologies, appliances, buildings, and energy systems.



*Heating, Ventilation, Air Conditioning of higher than standard efficiency/renewable heating & cooling **Other such as energy audits, building certifications, and software services

Firms by Supply Chain



*Professional services includes finance/accounting, architecture, engineering, R&D, etc. **Other such as maintenance, and business and nonprofit organizations In Missouri, EE Jobs Comprise:

of All Construction Jobs

26% of All Energy Sector Jobs

11% of Missouri residents employed in EE are **Veterans**

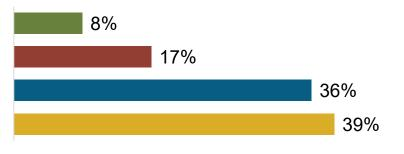
Presented by:



5,355 Energy Efficiency Businesses

Firm Size

- 100 or more employees
 - 20 to 99 employees
 - 6 to 19 employees
 - 1 to 5 employees



Where are EE Jobs?

Congr		
District	Jobs	
1	8,175	Cape
2	4,866	Colun
3	4,914	Fayet
4	4,102	Jeffer
5	6,429	Joplin
6	3,345	Kansa
7	4,862	Spring
8	3,475	St. Jo
		St. Lo

Metropolitan Areas					
Area	Jobs				
Cape Girardeau-Jackson	703				
Columbia	1,233				
Fayetteville-Springdale-Rogers	123				
Jefferson City	1,000				
Joplin	1,067				
Kansas City	8,203				
Springfield	3,258				
St. Joseph	623				
St. Louis	15,059				
Rural	8,899				

My company provides air sealant and insulation materials.

Jay Zhang, DAP Foam, Inc., Ballwin, MO



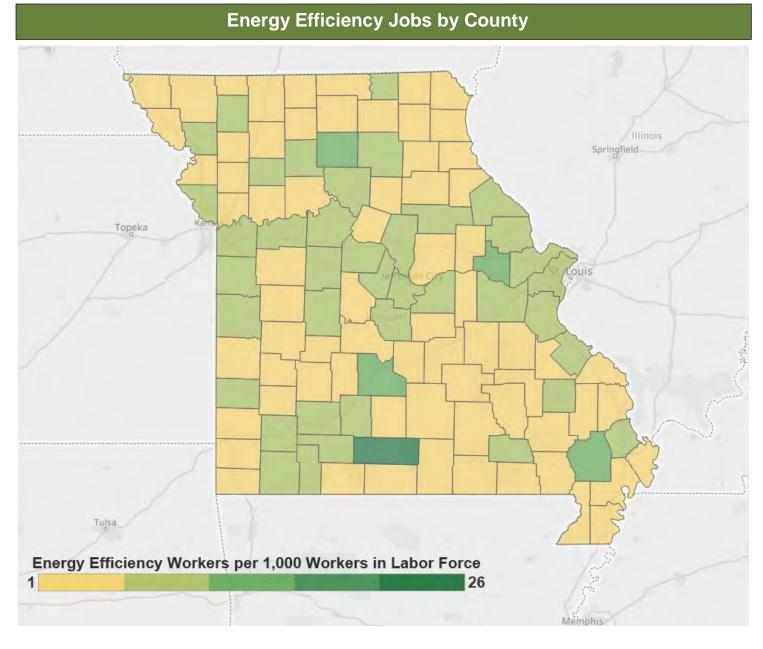




State Upper House								
District	Jobs	District	Jobs	District	Jobs	District	Jobs	
1	2,462	10	1,804	19	498	28	925	
2	1,837	11	410	20	2,771	29	1,098	
3	1,157	12	1,692	21	977	30	286	
4	2,281	13	505	22	645	31	813	
5	1,550	14	1,143	23	-	32	837	
6	2,043	15	2,088	24	961	33	725	
7	3,126	16	769	25	1,076	34	864	
8	1,275	17	761	26	542			
9	527	18	895	27	824			

State Lower House

District	Jobs	District	Jobs	District	Jobs	District	Jobs
1	249	43	821	85	-	127	483
2	307	44	-	86	-	128	214
3	294	45	344	87	-	129	22
4	213	46	-	88	234	130	1,223
5	220	47	124	89	373	131	-
6	205	48	505	90	192	132	1,027
7	252	49	703	91	146	133	59
8	183	50	88	92	198	134	-
9	395	51	242	93	117	135	60
10	146	52	15	94	190	136	220
11	139	53	205	95	-	137	139
12	491	54	37	96	467	138	652
13	388	55	234	97	316	139	22
14	439	56	37	98	183	140	22
15	117	57	264	99	37	141	198
16	37	58	351	100	-	142	220
17	117	59	15	101	25	143	337
18	-	60	-	102	212	144	44
19	769	61	571	103	-	145	88
20	608	62	439	104	-	146	476
21	168	63	37	105	-	147	205
22	300	64	1,083	106	-	148	307
23	542	65	-	107	-	149	132
24	1,061	66	198	108	-	150	88
25	492	67	212	109	161	151	154
26	37	68	-	110	-	152	249
27	158	69	351	111	271	153	-
28	-	70	1,684	112	95	154	22
29	176	71	1,070	113	-	155	81
30	294	72	51	114	205	156	22
31	59	73	183	115	425	157	242
32	81	74	-	116	268	158	117
33	293	75	-	117	44	159	293
34	271	76	146	118	190	160	168
35	-	77	1,111	119	66	161	324
36	183	78	940	120	117	162	66
37	37	79	-	121	73	163	-
38	81	80	154	122	59		
39	227	81	102	123	476		
40	404	82	520	124	242		
41	402	83	1,098	125	205		
42	395	84	1,223	126	220		





E4TheFuture is dedicated to bringing clean, efficient energy home for every American and promotes energy solutions to advance climate protection and economic fairness. Visit <u>www.E4TheFuture.org</u>

E2 is a national, nonpartisan group of business leaders, investors and others who advocate for smart policies that are good for the environment and good for the economy. Visit <u>www.e2.org</u>

BW Research Partnership is a full-service, economic and workforce research consulting firm with offices in Carlsbad, California and Wrentham, Massachusetts. It is the nation's leading provider of accurate, comprehensive energy and clean energy research studies. Visit <u>www.bwresearch.com</u>

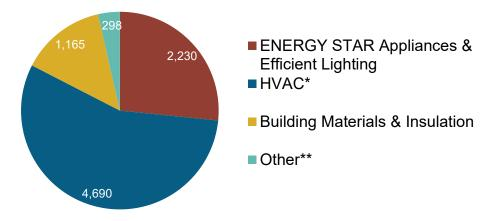
MONTANA Energy Efficiency Jobs in America



What are EE Jobs?

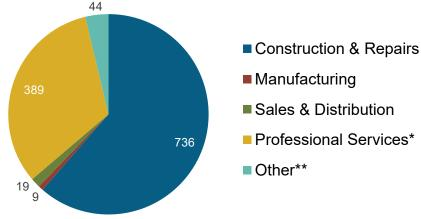
Delivery of goods and services that lower energy use by improving technologies, appliances, buildings, and energy systems.

Jobs by Sector



*Heating, Ventilation, Air Conditioning of higher than standard efficiency/renewable heating & cooling **Other such as energy audits, building certifications, and software services

Firms by Supply Chain



*Professional services includes finance/accounting, architecture, engineering, R&D, etc. **Other such as maintenance, and business and nonprofit organizations In Montana, EE Jobs Comprise:

of All Construction Jobs

28% of All Energy Sector Jobs

15% of Montana residents employed in EE are Veterans

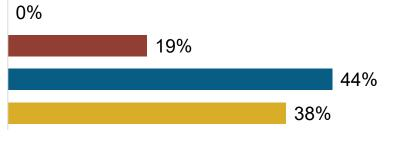
Presented by:



1,198 Energy Efficiency Businesses

Firm Size

- 100 or more employees
 - 20 to 99 employees
 - 6 to 19 employees
 - 1 to 5 employees



Where are EE Jobs?

Congressional		Metropolitan .	Areas	66	
District	Jobs	Area	Jobs	We manage a platform for	-
1	8,384	Billings	1,763	sustainable	Jacal
		Great Falls	512	housing	1 (5)
		Missoula	992	professionals.	
		Rural	5,116	professionals.	A MAN

Helena, MT

Chris Dorsi, Habitat X,

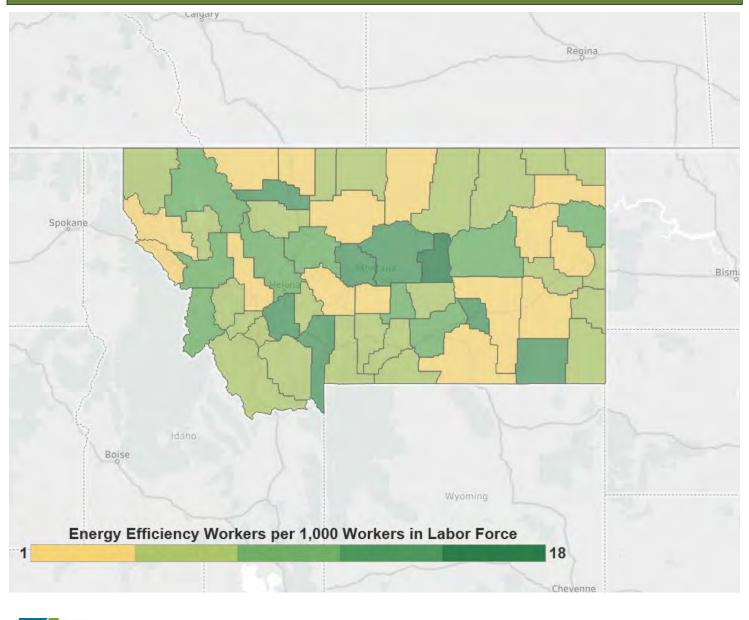






	State Upper House									
District	Jobs		District	Jobs		District	Jobs		District	Jobs
1	163		16	133		31	284		46	216
2	870		17	54		32	93		47	-
3	5		18	201		33	-		48	34
4	-		19	142		34	-		49	-
5	125		20	449		35	125		50	-
6	87		21	755		36	419			
7	120		22	-		37	-	_		
8	109		23	547		38	491			
9	136		24	-		39	54			
10	259		25	-		40	38			
11	237		26	-		41	-			
12	-		27	-		42	-			
13	-		28	22		43	300			
14	180		29	163		44	33			
15	169		30	700		45	670			

	State Lower House									
District	Jobs	District	Jobs	District	Jobs	District	Jobs			
1	82	26	-	51	-	76	-			
2	82	27	180	52	-	77	33			
3	229	28	-	53	-	78	22			
4	641	29	120	54	-	79	-			
5	-	30	49	55	22	80	38			
6	5	31	84	56	-	81	-			
7	16	32	49	57	103	82	-			
8	-	33	5	58	60	83	-			
9	-	34	49	59	700	84	-			
10	125	35	147	60	-	85	300			
11	-	36	54	61	284	86	-			
12	87	37	142	62	-	87	-			
13	65	38	-	63	-	88	33			
14	38	39	60	64	93	89	670			
15	82	40	389	65	-	90	-			
16	27	41	33	66	-	91	-			
17	98	42	723	67	-	92	216			
18	38	43	-	68	-	93	-			
19	259	44	-	69	11	94	-			
20	-	45	-	70	114	95	34			
21	237	46	547	71	354	96	-			
22	-	47	-	72	65	97	-			
23	-	48	-	73	-	98	-			
24	-	49	-	74	-	99	-			
25	-	50	-	75	491	100	-			





E4TheFuture is dedicated to bringing clean, efficient energy home for every American and promotes energy solutions to advance climate protection and economic fairness. Visit <u>www.E4TheFuture.org</u>

E2 is a national, nonpartisan group of business leaders, investors and others who advocate for smart policies that are good for the environment and good for the economy. Visit <u>www.e2.org</u>

BW Research Partnership is a full-service, economic and workforce research consulting firm with offices in Carlsbad, California and Wrentham, Massachusetts. It is the nation's leading provider of accurate, comprehensive energy and clean energy research studies. Visit <u>www.bwresearch.com</u>

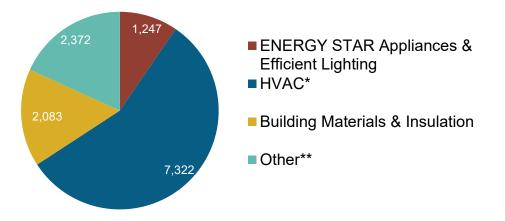
NEBRASKA Energy Efficiency Jobs in America



What are EE Jobs?

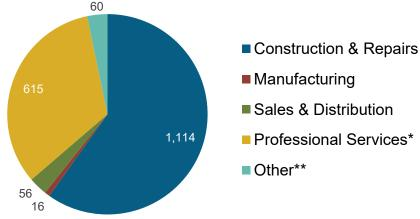
Delivery of goods and services that lower energy use by improving technologies, appliances, buildings, and energy systems.

Jobs by Sector



*Heating, Ventilation, Air Conditioning of higher than standard efficiency/renewable heating & cooling **Other such as energy audits, building certifications, and software services

Firms by Supply Chain



*Professional services includes finance/accounting, architecture, engineering, R&D, etc. **Other such as maintenance, and business and nonprofit organizations

In Nebraska, EE Jobs Comprise:

of All Construction Jobs

23% of All Energy Sector Jobs

7% of Nebraska residents employed in EE are **Veterans**

Presented by:

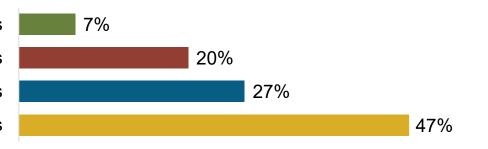


1,861 Energy Efficiency Businesses

Firm Size

100 or more employees

- 20 to 99 employees
 - 6 to 19 employees
 - 1 to 5 employees



powerhouse

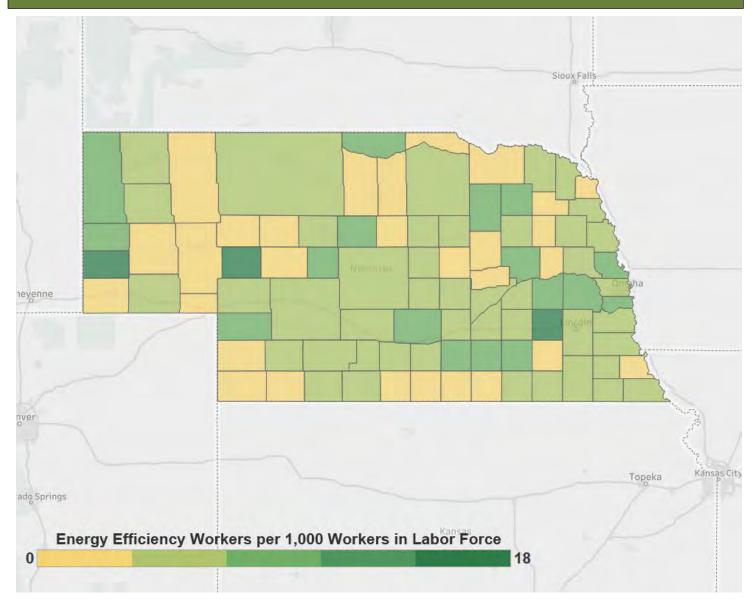
Where are EE Jobs?

Congre	essional	Metropolitan Areas		
District	Jobs	Area	Jobs	
1	4,478	Lincoln	2,227	
2	4,413	Omaha-Council Bluffs	5,225	
3	4,133	Sioux City	92	
		Rural	5,480	





	State Upper House									
District	Jobs	District	Jobs	District	Jobs	District	Jobs			
1	308	14	211	27	267	40	226			
2	510	15	301	28	-	41	262			
3	104	16	301	29	23	42	260			
4	1,258	17	180	30	255	43	269			
5	642	18	-	31	52	44	239			
6	782	19	359	32	191	45	58			
7	568	20	-	33	307	46	-			
8	87	21	890	34	525	47	440			
9	-	22	301	35	-	48	6			
10	220	23	162	36	328	49	52			
11	-	24	301	37	339		1			
12	272	25	707	38	180					
13	87	26	133	39	59					





E4TheFuture is dedicated to bringing clean, efficient energy home for every American and promotes energy solutions to advance climate protection and economic fairness. Visit <u>www.E4TheFuture.org</u>



E2 is a national, nonpartisan group of business leaders, investors and others who advocate for smart policies that are good for the environment and good for the economy. Visit <u>www.e2.org</u>

BW Research Partnership is a full-service, economic and workforce research consulting firm with offices in Carlsbad, California and Wrentham, Massachusetts. It is the nation's leading provider of accurate, comprehensive energy and clean energy research studies. Visit <u>www.bwresearch.com</u>

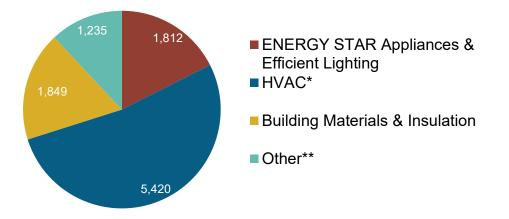
NEVADA Energy Efficiency Jobs in America



What are EE Jobs?

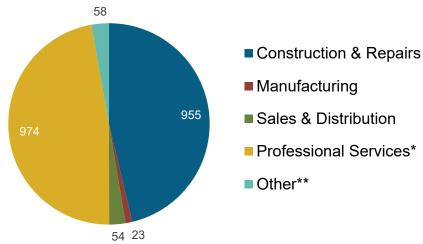
Delivery of goods and services that lower energy use by improving technologies, appliances, buildings, and energy systems.

Jobs by Sector



Heating, Ventilation, Air Conditioning of higher than standard efficiency/renewable heating & cooling **Other such as energy audits, building certifications, and software services

Firms by Supply Chain



*Professional services includes finance/accounting, architecture, engineering, R&D, etc. **Other such as maintenance, and business and nonprofit organizations

In Nevada, **EE Jobs Comprise:**

10% of All **Construction** Jobs

20% of All Energy Sector Jobs

7% of Nevada residents employed in EE are Veterans

Presented by:

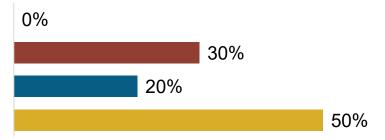


Good for the Environment.

2,063 Energy Efficiency Businesses

Firm Size

- 100 or more employees
 - 20 to 99 employees
 - 6 to 19 employees
 - 1 to 5 employees



Where are EE Jobs?

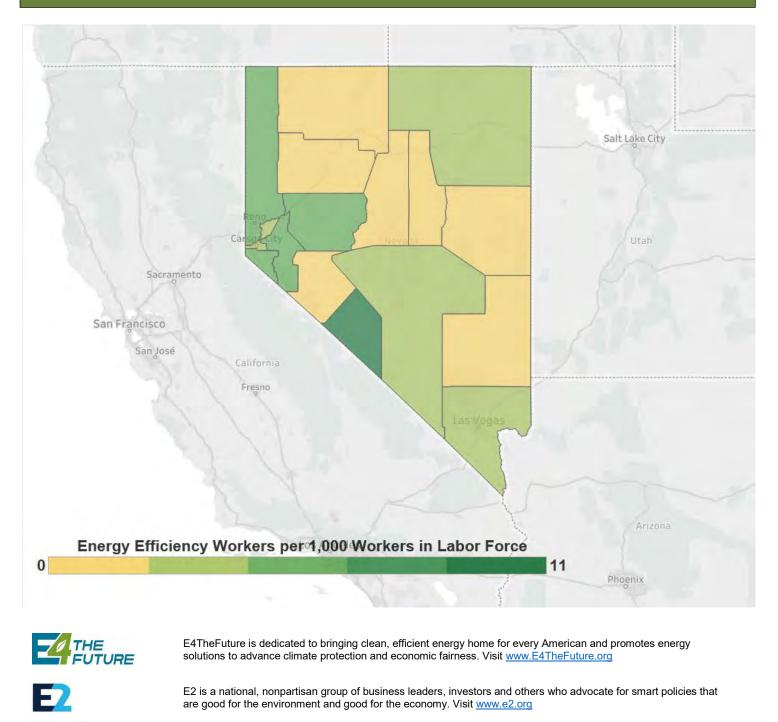
Congressional		Metropolitan Areas			
District	Jobs	Area	Jobs		
1	4,998	Carson City	395		
2	3,276	Las Vegas-Paradise	6,893		
3	1,330	Reno-Sparks	2,186		
4	712	Rural	842		





	State Upper House									
District	Jobs	District	Jobs	District	Jobs	District	Jobs			
1	618	7	433	13	1,633	19	289			
2	894	8	453	14	205	20	43			
3	1,323	9	398	15	211	21	8			
4	-	10	683	16	593					
5	1,124	11	-	17	445	-				
6	597	12	359	18	8					

	State Lower House									
District	Jobs	District	Jobs	District	Jobs	District	Jobs			
1	4,998	13	4	25	531	37	-			
2	3,276	14	-	26	211	38	148			
3	1,330	15	562	27	31	39	422			
4	712	16	-	28	-	40	277			
1	239	17	4	29	-	41	-			
2	589	18	464	30	308	42	-			
3	468	19	164	31	-					
4	172	20	141	32	115	_				
5	78	21	207	33	242	_				
6	761	22	187	34	195					
7	215	23	55	35	39					
8	956	24	1,063	36	47					



BW Research Partnership is a full-service, economic and workforce research consulting firm with offices in Carlsbad, California and Wrentham, Massachusetts. It is the nation's leading provider of accurate, comprehensive energy and clean energy research studies. Visit <u>www.bwresearch.com</u>

Data Source: Unless otherwise stated, all data are from the 2018 U.S. Energy and Employment Report, May 2018, by NASEO and EFI (see pages 15-17 for methodology details). This methodology -- adopted by the U.S. Dept. of Energy for its 2017 U.S. Energy and Employment Report, approved by the Office of Management and Budget and grounded on data collected by the Bureau of Labor Statistics -- provides the broadly accepted best accounting of all U.S. energy workers.

RESEARCH

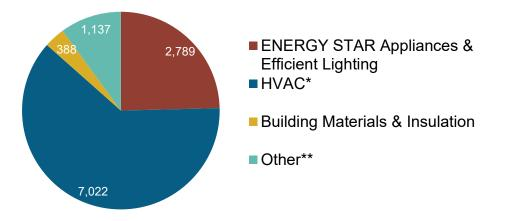
NEW HAMPSHIRE Energy Efficiency Jobs in America



What are EE Jobs?

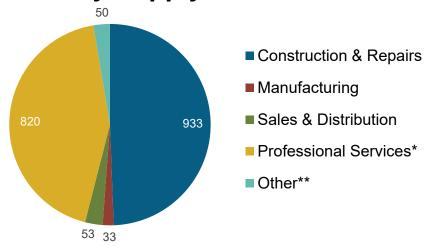
Delivery of goods and services that lower energy use by improving technologies, appliances, buildings, and energy systems.

Jobs by Sector



*Heating, Ventilation, Air Conditioning of higher than standard efficiency/renewable heating & cooling **Other such as energy audits, building certifications, and software services

Firms by Supply Chain



*Professional services includes finance/accounting, architecture, engineering, R&D, etc. **Other such as maintenance, and business and nonprofit organizations In NH, EE Jobs Comprise:

26% of All Construction Jobs

38% of All Energy Sector Jobs

9% of New Hampshire residents employed in EE are **Veterans**

Presented by:



1,889 Energy Efficiency Businesses

Firm Size

- 100 or more employees
 - 20 to 99 employees
 - 6 to 19 employees
 - 1 to 5 employees



Where are EE Jobs?

Congressional			Metropolitan Areas			
District	Jobs	•	Area	Jobs		
1	6,097		Boston-Cambridge-Quincy	4,077		
2	5,239		Manchester-Nashua	3,207		
			Rural	4,052		



Erin Rennoldson, HELM Construction Solutions, Keene, NH

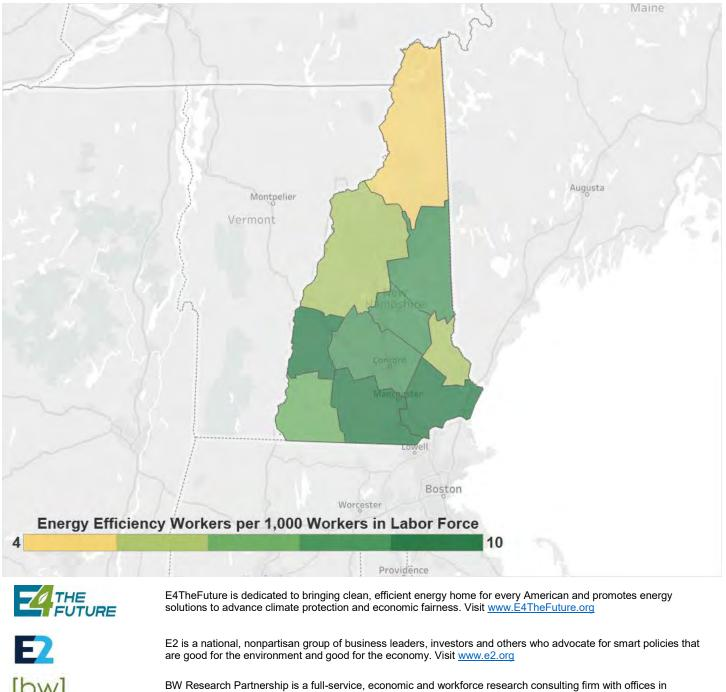
Energy efficiency: America's Job-creation EE Jobs powerhouse





	State Upper House									
District	Jobs	District	Jobs	District	Jobs	District	Jobs			
1	445	7	561	13	297	19	254			
2	540	8	513	14	1,077	20	310			
3	515	9	563	15	499	21	566			
4	440	10	354	16	557	22	538			
5	367	11	559	17	403	23	409			
6	283	12	603	18	156	24	528			

	State Lower House									
District	Jobs	District	Jobs	District	Jobs	District	Jobs			
1	119	405	35	602	9	722	73			
2	260	406	109	604	116	723	408			
4	85	408	76	605	4	724	53			
5	51	409	74	606	53	801	22			
6	82	410	129	607	74	802	40			
7	22	412	58	609	94	803	51			
101	100	413	38	610	448	804	103			
102	116	501	107	620	164	805	25			
103	67	502	69	623	114	806	297			
104	120	503	36	624	140	807	156			
105	85	504	198	701	51	817	69			
117	7	505	16	702	157	818	29			
201	91	506	247	704	225	901	65			
202	184	507	245	705	476	902	118			
203	24	508	142	706	45	903	76			
209	189	510	433	707	82	906	35			
211	65	512	149	708	319	907	24			
212	84	520	279	709	104					
301	56	521	402	710	214					
302	38	523	120	712	33					
303	47	525	12	713	55					
304	20	526	116	714	99					
305	15	528	157	715	40					
306	25	529	65	716	39					
401	93	530	297	717	18					
402	55	531	124	719	134					
403	39	537	122	720	122					
404	18	601	144	721	107					



Carlsbad, California and Wrentham, Massachusetts. It is the nation's leading provider of accurate, comprehensive energy and clean energy research studies. Visit <u>www.bwresearch.com</u>

Data Source: Unless otherwise stated, all data are from the 2018 U.S. Energy and Employment Report, May 2018, by NASEO and EFI (see pages 15-17 for methodology details). This methodology -- adopted by the U.S. Dept. of Energy for its 2017 U.S. Energy and Employment Report, approved by the Office of Management and Budget and grounded on data collected by the Bureau of Labor Statistics -- provides the broadly accepted best accounting of all U.S. energy workers.

PARTNERSHI

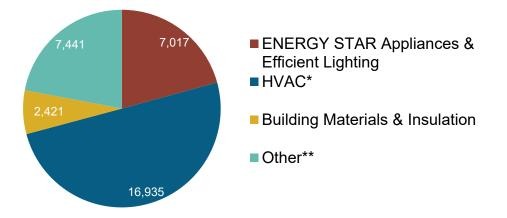
NEW JERSEY Energy Efficiency Jobs in America



What are EE Jobs?

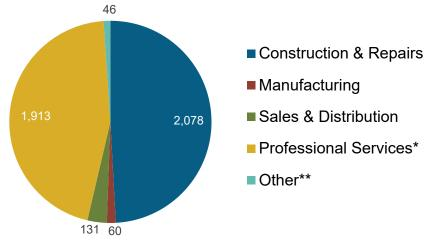
Delivery of goods and services that lower energy use by improving technologies, appliances, buildings, and energy systems.

Jobs by Sector



*Heating, Ventilation, Air Conditioning of higher than standard efficiency/renewable heating & cooling **Other such as energy audits, building certifications, and software services

Firms by Supply Chain



*Professional services includes finance/accounting, architecture, engineering, R&D, etc. **Other such as maintenance, and business and nonprofit organizations In New Jersey, EE Jobs Comprise:

13% of All Construction Jobs

25% of All Energy Sector Jobs

5% of New Jersey residents employed in EE are Veterans

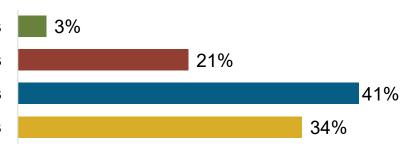
Presented by:



4,227 Energy Efficiency Businesses

Firm Size

- 100 or more employees
 - 20 to 99 employees
 - 6 to 19 employees
 - 1 to 5 employees



Where are EE Jobs?

Congressional			Metropolitan Areas
District	Jobs		Area
1	2,662		Allentown-Bethlehem-Easton
2	2,397		Atlantic City
3	3,191		NY-Northern NJ-Long Island
4	3,108		Ocean City
5	4,169		Philadelphia-Camden-Wilmingt
6	2,070		Trenton-Ewing
7	4,934		Vineland-Millville-Bridgeton
8	2,595		
9	2,938		
10	950		
11	3,014		
12	1,787		

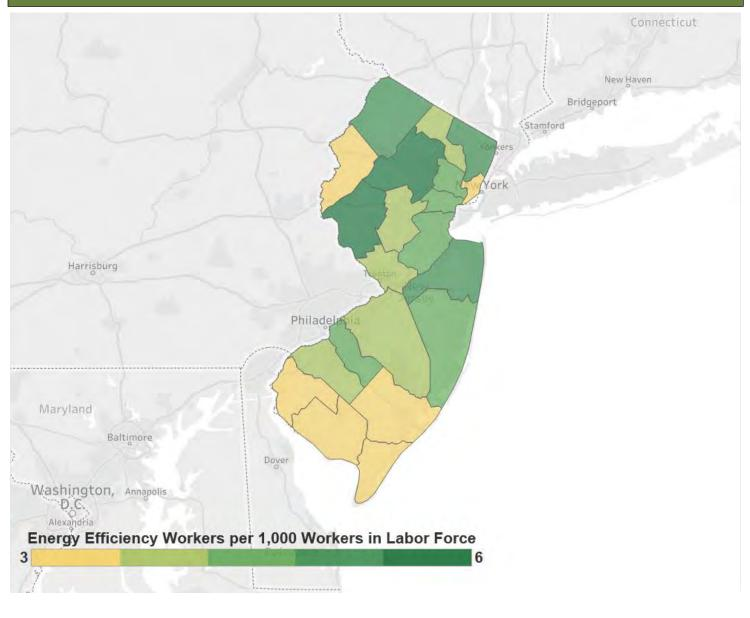
metropolitari Areas	
Area	Job
Alou	S
Allentown-Bethlehem-Easton	522
Atlantic City	934
NY-Northern NJ-Long Island	25,13
Ocean City	504
Philadelphia-Camden-Wilmington	4,720
Trenton-Ewing	1,632
Vineland-Millville-Bridgeton	371





	State Upper House											
District	Jobs	District	Jobs	District	Jobs	District	Jobs					
1	991	11	1,400	21	1,364	31	612					
2	992	12	1,044	22	656	32	543					
3	628	13	634	23	816	33	318					
4	501	14	1,055	24	909	34	616					
5	777	15	873	25	1,393	35	1,015					
6	688	16	1,408	26	1,202	36	600					
7	963	17	644	27	842	37	1,304					
8	743	18	547	28	567	38	913					
9	1,010	19	467	29	672	39	1,241					
10	938	20	549	30	491	40	891					

	State Lower House											
District	Jobs	District	Jobs	District	Jobs		District	Jobs				
1	991	11	1,400	21	1,364		31	612				
2	992	12	1,044	22	656		32	543				
3	628	13	634	23	816		33	318				
4	501	14	1,055	24	909		34	616				
5	777	15	873	25	1,393		35	1,015				
6	688	16	1,408	26	1,202		36	600				
7	963	17	644	27	842		37	1,304				
8	743	18	547	28	567		38	913				
9	1,010	19	467	29	672		39	1,241				
10	938	20	549	30	491		40	891				





E4TheFuture is dedicated to bringing clean, efficient energy home for every American and promotes energy solutions to advance climate protection and economic fairness. Visit <u>www.E4TheFuture.org</u>



E2 is a national, nonpartisan group of business leaders, investors and others who advocate for smart policies that are good for the environment and good for the economy. Visit <u>www.e2.org</u>

BW Research Partnership is a full-service, economic and workforce research consulting firm with offices in Carlsbad, California and Wrentham, Massachusetts. It is the nation's leading provider of accurate, comprehensive energy and clean energy research studies. Visit <u>www.bwresearch.com</u>

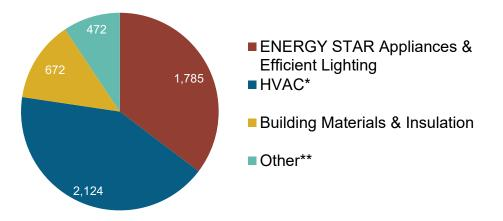
NEW MEXICO Energy Efficiency Jobs in America



What are EE Jobs?

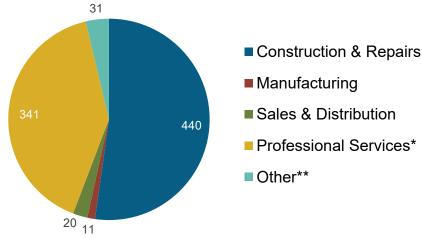
Delivery of goods and services that lower energy use by improving technologies, appliances, buildings, and energy systems.

Jobs by Sector



*Heating, Ventilation, Air Conditioning of higher than standard efficiency/renewable heating & cooling **Other such as energy audits, building certifications, and software services

Firms by Supply Chain



*Professional services includes finance/accounting, architecture, engineering, R&D, etc. **Other such as maintenance, and business and nonprofit organizations In New Mexico, EE Jobs Comprise:

8% of All Construction Jobs

10% of All Energy Sector Jobs

12% of New Mexico residents employed in EE are Veterans

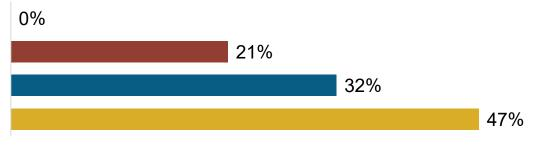
Presented by:



842 Energy Efficiency Businesses

Firm Size

- 100 or more employees
 - 20 to 99 employees
 - 6 to 19 employees
 - 1 to 5 employees



Where are EE Jobs?

Congre	essional		
District	Jobs		
1	2,364		Albu
2	1,162	1	Farn
3	1,526	1	Las
]	Sant

Metropolitan Areas	
Area	Jobs
Albuquerque	2,546
Farmington	307
Las Cruces	321
Santa Fe	660
Rural	1,218

[I am an] assessor and quality control inspector.

Joseph Wright, Central New Mexico Housing Corporation, Albuquerque, NM

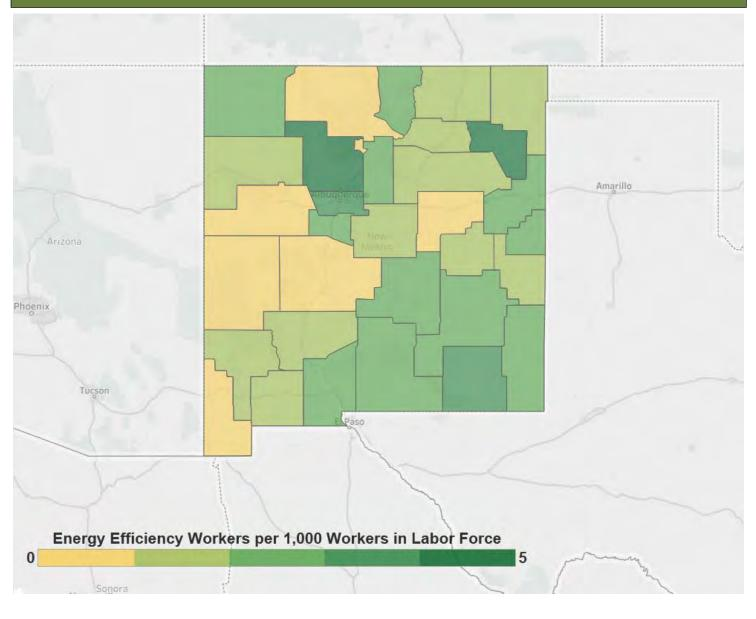






	State Upper House										
District	Jobs	District	Jobs	District	Jobs	District	Jobs				
1	265	12	677	23	-	34	112				
2	41	13	377	24	604	35	84				
3	55	14	-	25	7	36	19				
4	48	15	237	26	-	37	-				
5	77	16	147	27	185	38	-				
6	130	17	-	28	82	39	12				
7	113	18	-	29	86	40	-				
8	84	19	68	30	-	41	144				
9	372	20	43	31	262	42	12				
10	366	21	-	32	46						
11	142	22	7	33	151						

			State Lower	House			
District	Jobs	District	Jobs	District	Jobs	District	Jobs
1	263	19	-	37	-	55	7
2	26	20	161	38	26	56	44
3	2	21	-	39	2	57	-
4	17	22	83	40	127	58	86
5	70	23	168	41	89	59	22
6	34	24	108	42	10	60	-
7	84	25	-	43	194	61	170
8	2	26	-	44	36	62	5
9	-	27	43	45	301	63	110
10	681	28	-	46	170	64	2
11	292	29	-	47	2	65	-
12	-	30	-	48	-	66	10
13	-	31	-	49	26	67	36
14	-	32	65	50	19	68	-
15	597	33	274	51	97	69	-
16	-	34	19	52	-	70	2
17	-	35	17	53	14		·
18	246	36	7	54	184		





RESEARCH

E4TheFuture is dedicated to bringing clean, efficient energy home for every American and promotes energy solutions to advance climate protection and economic fairness. Visit <u>www.E4TheFuture.org</u>

E2 is a national, nonpartisan group of business leaders, investors and others who advocate for smart policies that are good for the environment and good for the economy. Visit <u>www.e2.org</u>

BW Research Partnership is a full-service, economic and workforce research consulting firm with offices in Carlsbad, California and Wrentham, Massachusetts. It is the nation's leading provider of accurate, comprehensive energy and clean energy research studies. Visit <u>www.bwresearch.com</u>

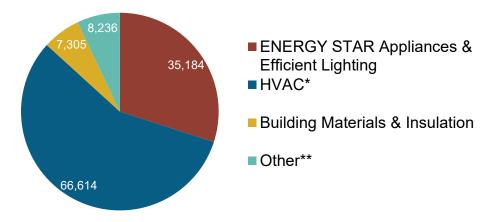
NEW YORK Energy Efficiency Jobs in America



What are EE Jobs?

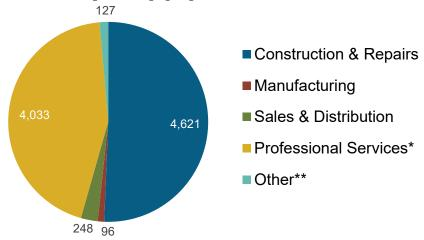
Delivery of goods and services that lower energy use by improving technologies, appliances, buildings, and energy systems.

Jobs by Sector



*Heating, Ventilation, Air Conditioning of higher than standard efficiency/renewable heating & cooling **Other such as energy audits, building certifications, and software services

Firms by Supply Chain



*Professional services includes finance/accounting, architecture, engineering, R&D, etc. **Other such as maintenance, and business and nonprofit organizations In New York, EE Jobs Comprise:

12% of All Construction Jobs

36% of All Energy Sector Jobs

11% of New York residents employed in EE are **Veterans**

Presented by:

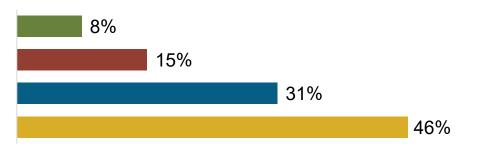


9,124 Energy Efficiency Businesses

Firm Size

100 or more employees

- 20 to 99 employees
 - 6 to 19 employees
 - 1 to 5 employees



Where are EE Jobs?

Congre	essional	Metropolitan Areas		I design work
District	Jobs	Area	Jobs	scopes to make homes energy
1	7,622	Albany-Schenectady-Troy	6,081	efficient.
2	4,203	Binghamton	1,333	Ryan Puckett,
3	6,837	Buffalo-Niagara Falls	6,658	Wise Home Energy,
4	5,288	Elmira	461	Fairport, NY
5	1,624	Glens Falls	858	
6	2,804	Ithaca	644	America's Job-creation powerhouse
7	7,584	Kingston	1,234	powerhouse
8	1,963	New York-Northern NJ-Long Island	75,805	
9	880	Poughkeepsie-Newburgh-Middletown	4,320]
10	9,569	Rochester	6,484]
11	2,266	Syracuse	4,329]
12	10,090	Utica-Rome	1,481	
13	809	Rural	7,651	
14	1,612			-
15	1,059			
16	3,450			
17	6,257			
18	5,140			
19	4,864			
20	5,153			
21	3,391			
22	3,784			
23	4,167			



24 25

26

27

4,861

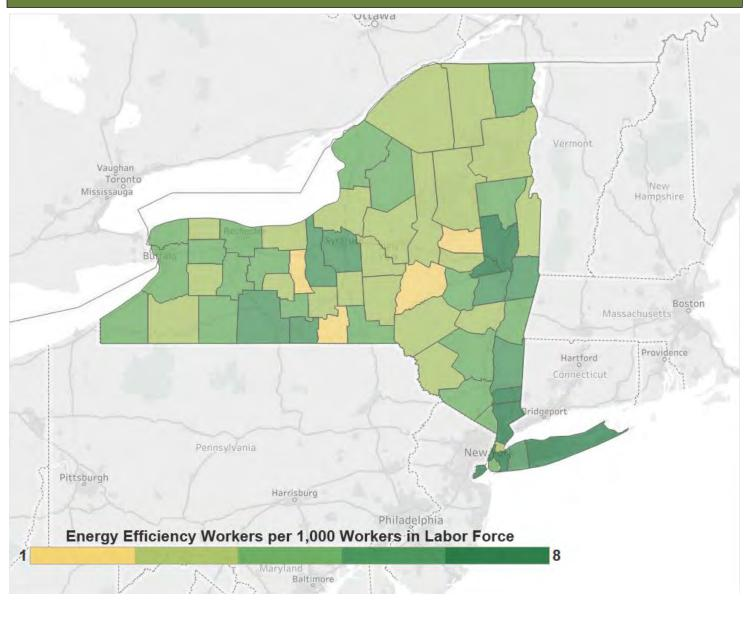
4,389

4,923

2,748

	State Upper House										
District	Jobs	District	Jobs	District	Jobs		District	Jobs			
1	3,463	18	1,814	35	3,568		52	1,421			
2	4,818	19	369	36	255		53	400			
3	2,527	20	1,156	37	2,281		54	1,964			
4	864	21	-	38	2,302		55	1,921			
5	2,730	22	392	39	2,173		56	2,445			
6	4,558	23	1,282	40	2,126		57	1,786			
7	2,090	24	765	41	1,803		58	1,011			
8	1,073	25	824	42	1,927		59	2,766			
9	941	26	5,959	43	3,014		60	2,286			
10	1,286	27	13,489	44	2,721		61	1,012			
11	1,945	28	1,086	45	1,836		62	1,145			
12	2,515	29	1,035	46	1,466		63	204			
13	682	30	541	47	1,854	_					
14	369	31	314	48	800						
15	318	32	886	49	788						
16	185	33	158	50	3,786						
17	3,177	34	1,008	51	1,660						

		;	State Lowe	er House			
District	Jobs	District	Jobs	District	Jobs	District	Jobs
1	2,048	39	-	77	566	115	891
2	828	40	-	78	596	116	585
3	927	41	1,553	79	188	117	588
4	675	42	369	80	298	118	290
5	1,106	43	322	81	267	119	141
6	1,192	44	748	82	153	120	675
7	1,059	45	510	83	-	121	533
8	1,020	46	392	84	322	122	1,296
9	1,648	47	-	85	125	123	219
10	2,206	48	-	86	-	124	692
11	131	49	204	87	-	125	836
12	47	50	1,030	88	2,102	126	893
13	2,745	51	431	89	820	127	1,090
14	1,020	52	1,067	90	188	128	1,569
15	400	53	322	91	1,485	129	110
16	2,310	54	463	92	1,693	130	1,120
17	141	55	102	93	1,297	131	1,227
18	1,727	56	-	94	871	132	588
19	243	57	-	95	337	133	1,053
20	941	58	243	96	2,004	134	1,234
21	557	59	•	97	251	135	220
22	94	60	24	98	1,177	136	604
23	569	61	1,235	99	1,067	137	1,092
24	902	62	757	100	536	138	47
25	765	63	8	101	1,471	139	487
26	518	64	-	102	1,130	140	908
27	1,114	65	5,583	103	1,131	141	1,755
28	526	66	902	104	696	142	935
29	431	67	3,005	105	668	143	1,279
30	1,739	68	471	106	376	144	643
31	39	69	8	107	1,078	145	471
32	-	70	110	108	1,381	146	220
33	63	71	188	109	948	147	605
34	204	72	78	110	735	148	576
35	-	73	6,982	111	342	149	110
36	337	74	614	112	1,629	150	761
37	16	75	3,699	113	519		
38	78	76	31	114	734		





PARTNERSHIP

E4TheFuture is dedicated to bringing clean, efficient energy home for every American and promotes energy solutions to advance climate protection and economic fairness. Visit <u>www.E4TheFuture.org</u>

E2 is a national, nonpartisan group of business leaders, investors and others who advocate for smart policies that are good for the environment and good for the economy. Visit <u>www.e2.org</u>

BW Research Partnership is a full-service, economic and workforce research consulting firm with offices in Carlsbad, California and Wrentham, Massachusetts. It is the nation's leading provider of accurate, comprehensive energy and clean energy research studies. Visit <u>www.bwresearch.com</u>

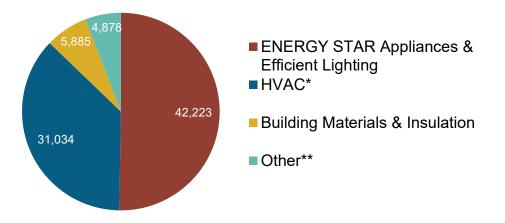
NORTH CAROLINA Energy Efficiency Jobs in America



What are EE Jobs?

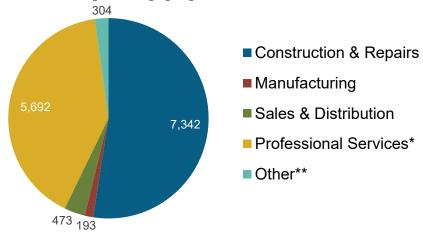
Delivery of goods and services that lower energy use by improving technologies, appliances, buildings, and energy systems.

Jobs by Sector



*Heating, Ventilation, Air Conditioning of higher than standard efficiency/renewable heating & cooling **Other such as energy audits, building certifications, and software services

Firms by Supply Chain



*Professional services includes finance/accounting, architecture, engineering, R&D, etc. **Other such as maintenance, and business and nonprofit organizations

In North Carolina, EE Jobs Comprise:

18% of All Construction Jobs

41% of All **Energy Sector** Jobs

10% of North Carolina residents employed in EE are **Veterans**

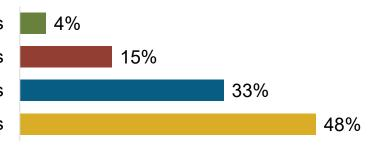
Presented by:



14,003 Energy Efficiency Businesses

Firm Size

- 100 or more employees
 - 20 to 99 employees
 - 6 to 19 employees
 - 1 to 5 employees



Jobs

5,069

1,225

16,567

3,976 2,186

664 6,461 1,191 2,766

932 12,215 1,149 659

4,205

3,648

21,107

Where are EE Jobs?

Congr	essional	Metropolitan Areas
District	Jobs	Area
1	9,469	Asheville
2	9,446	Burlington
3	6,343	Charlotte-Gastonia-Concord
4	8,513	Durham
5	9,809	Fayetteville
6	5,407	Goldsboro
7	4,193	Greensboro-High Point
8	5,929	Greenville
9	11,130	Hickory-Lenoir-Morganton
10	7,303	Jacksonville
11	4,660	Raleigh-Cary
12	505	Rocky Mount
13	1,314	Virginia Beach-Norfolk-Newport News
		Wilmington

Winston-Salem

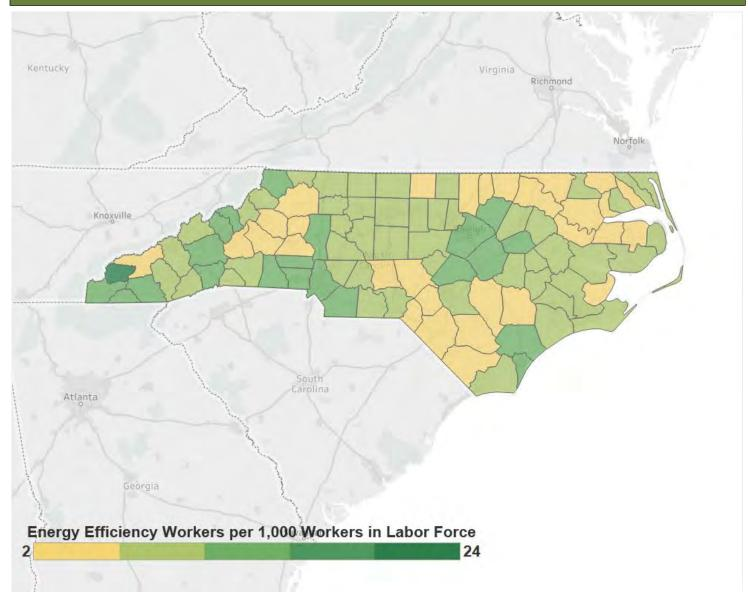
Rural





	State Upper House										
District	Jobs	District	Jobs	District	Jobs	District	Jobs				
1	3,463	18	1,814	35	3,568	52	1,421				
2	4,818	19	369	36	255	53	400				
3	2,527	20	1,156	37	2,281	54	1,964				
4	864	21	-	38	2,302	55	1,921				
5	2,730	22	392	39	2,173	56	2,445				
6	4,558	23	1,282	40	2,126	57	1,786				
7	2,090	24	765	41	1,803	58	1,011				
8	1,073	25	824	42	1,927	59	2,766				
9	941	26	5,959	43	3,014	60	2,286				
10	1,286	27	13,489	44	2,721	61	1,012				
11	1,945	28	1,086	45	1,836	62	1,145				
12	2,515	29	1,035	46	1,466	63	204				
13	682	30	541	47	1,854						
14	369	31	314	48	800						
15	318	32	886	49	788						
16	185	33	158	50	3,786						
17	3,177	34	1,008	51	1,660						

		<u> </u>	State Lowe	er House				
District	Jobs	District	Jobs	District	Jobs		District	Jobs
1	935	39	-	77	385		115	452
2	1,189	40	440	78	430		116	236
3	1,132	41	21	79	399		117	-
4	1,192	42	807	80	183		118	624
5	269	43	846	81	11		119	669
6	1,320	44	-	82	2,561		120	580
7	1,343	45	21	83	-			
8	681	46	849	84	1,104			
9	376	47	118	85	1,483			
10	550	48	700	86	786			
11	2,765	49	-	87	86			
12	11	50	1,089	88	5,388			
13	1,139	51	758	89	1,023			
14	698	52	780	90	591			
15	97	53	118	91	21			
16	580	54	462	92	1,977			
17	1,023	55	1,783	93	660			
18	2,057	56	105	94	140			
19	646	57	2,320	95	-			
20	-	58	1,144	96	-	_		
21	258	59	827	97	161	_		
22	1,380	60	1,396	98	494	_		
23	269	61	523	99	563	_		
24	11	62	103	100	569			
25	193	63	464	101	-			
26	1,225	64	-	102	140			
27	387	65	354	103	-			
28	236	66	32	104	-			
29	1,955	67	606	105	-			
30	945	68	440	106	-			
31	118	69	408	107	-			
32	204	70	782	108	1,332			
33	1,102	71	1,965	109	-			
34	3,334	72	236	110	698			
35	776	73	1,779	111	86			
36	755	74	238	112	455			
37	32	75	236	113	1,794			
38	-	76	1,561	114	2,445			





E4TheFuture is dedicated to bringing clean, efficient energy home for every American and promotes energy solutions to advance climate protection and economic fairness. Visit <u>www.E4TheFuture.org</u>

E2 is a national, nonpartisan group of business leaders, investors and others who advocate for smart policies that are good for the environment and good for the economy. Visit <u>www.e2.org</u>

BW Research Partnership is a full-service, economic and workforce research consulting firm with offices in Carlsbad, California and Wrentham, Massachusetts. It is the nation's leading provider of accurate, comprehensive energy and clean energy research studies. Visit <u>www.bwresearch.com</u>

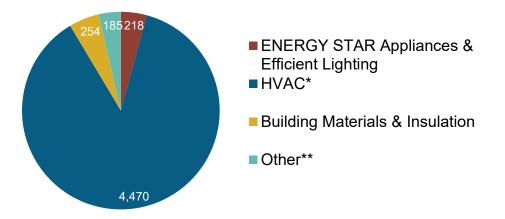
NORTH DAKOTA Energy Efficiency Jobs in America



What are EE Jobs?

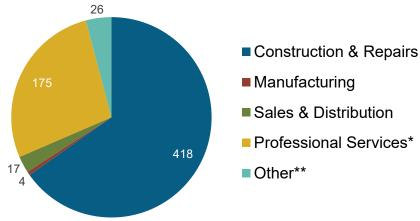
Delivery of goods and services that lower energy use by improving technologies, appliances, buildings, and energy systems.

Jobs by Sector



*Heating, Ventilation, Air Conditioning of higher than standard efficiency/renewable heating & cooling **Other such as energy audits, building certifications, and software services

Firms by Supply Chain



*Professional services includes finance/accounting, architecture, engineering, R&D, etc. **Other such as maintenance, and business and nonprofit organizations In North Dakota, EE Jobs Comprise:

12% of All Construction Jobs

of All Energy Sector Jobs

8% of North Dakota residents employed in EE are **Veterans**

Presented by:

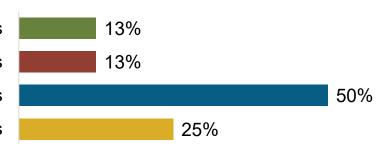


641 Energy Efficiency Businesses

Firm Size

100 or more employees

- 20 to 99 employees
 - 6 to 19 employees
 - 1 to 5 employees



Where are EE Jobs?

Congr	essional	Metropolitan Areas			
District	Jobs	Area	Jobs		
1	5,128	Bismarck	759		
		Fargo	1,189		
		Grand Forks	384		
		Rural	2,797		



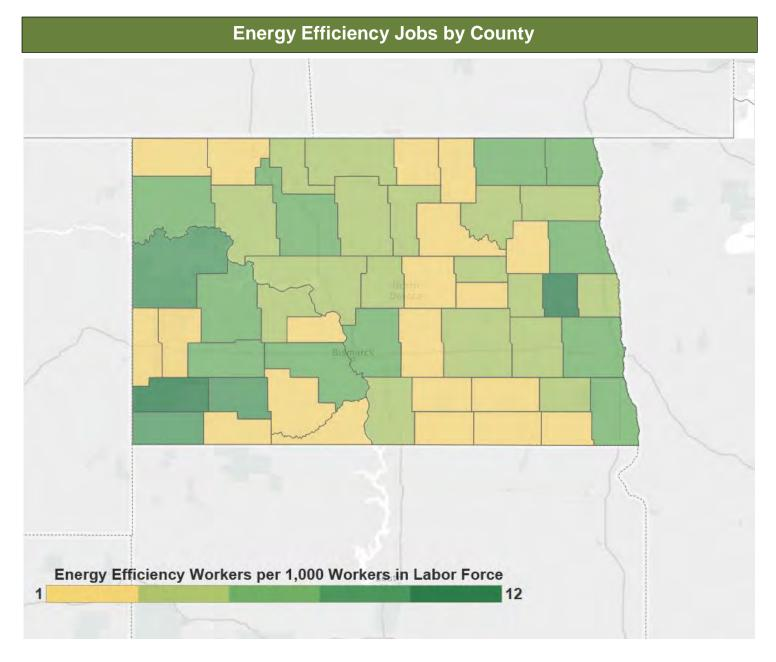
ck Haugstad, outheastern North Dakota ommunity Action Agency, argo, ND





	State Upper House									
District	Jobs	District	Jobs	District	Jobs	District	Jobs			
1	351	13	232	25	122	37	-			
2	123	14	139	26	110	38	-			
3	410	15	89	27	-	39	275			
4	135	16	152	28	59	40	-			
5	8	17	330	29	21	41	-			
6	106	18	8	30	-	42	8			
7	567	19	82	31	228	43	-			
8	34	20	55	32	-	44	-			
9	30	21	334	33	25	45	-			
10	101	22	106	34	-	46	-			
11	351	23	21	35	-	47	-			
12	93	24	135	36	287					

State Lower House										
District	Jobs		District	Jobs		District	Jobs		District	Jobs
1	5,128	ľ	25	122		49	-		73	-
1	347	ľ	26	110		50	-		74	-
2	123	ľ	27	-		51	-		75	-
3	410	Ĩ	28	59		52	-		76	-
4	135	ľ	29	21		53	-		77	-
5	8	Ī	30	-		54	-		78	-
6	106	Ī	31	228		55	-		79	-
7	568	Ī	32	-		56	-		80	-
8	34	Ī	33	25		57	-		81	-
9	30	Ī	34	-		58	-		82	-
10	101	Ī	35	-		59	-		83	-
11	351	Ī	36	288		60	-		84	-
12	93	Ī	37	-		61	-		85	-
13	233	Ĩ	38	-		62	-		86	-
14	140	Ī	39	275		63	-		87	-
15	89	Ī	40	-		64	-		88	-
16	152	Ī	41	-		65	-		89	-
17	330	Ī	42	8		66	-		90	-
18	8		43	-		67	-		91	-
19	82		44	-		68	-		92	-
20	55		45	-		69	-		93	-
21	334		46	-		70	-		94	-
22	106		47	-		71	-			
23	21		48	-		72	-			





E4TheFuture is dedicated to bringing clean, efficient energy home for every American and promotes energy solutions to advance climate protection and economic fairness. Visit <u>www.E4TheFuture.org</u>

E2 is a national, nonpartisan group of business leaders, investors and others who advocate for smart policies that are good for the environment and good for the economy. Visit <u>www.e2.org</u>

BW Research Partnership is a full-service, economic and workforce research consulting firm with offices in Carlsbad, California and Wrentham, Massachusetts. It is the nation's leading provider of accurate, comprehensive energy and clean energy research studies. Visit <u>www.bwresearch.com</u>

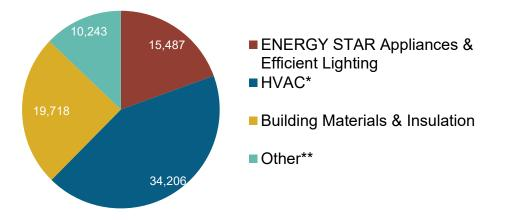
OHIO Energy Efficiency Jobs in America



What are EE Jobs?

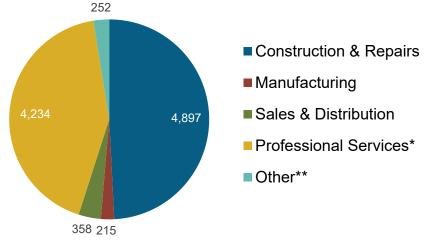
Delivery of goods and services that lower energy use by improving technologies, appliances, buildings, and energy systems.

Jobs by Sector



*Heating, Ventilation, Air Conditioning of higher than standard efficiency/renewable heating & cooling **Other such as energy audits, building certifications, and software services

Firms by Supply Chain



*Professional services includes finance/accounting, architecture, engineering, R&D, etc. **Other such as maintenance, and business and nonprofit organizations In Ohio, EE Jobs Comprise:

20% of All Construction Jobs

24% of All Energy Sector Jobs

10% of Ohio residents employed in EE are Veterans

Presented by:

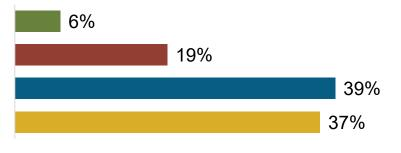


9,957 Energy Efficiency Businesses

Firm Size

100 or more employees

- 20 to 99 employees
 - 6 to 19 employees
 - 1 to 5 employees



Where are EE Jobs?

Congr	essional	Metropolitan Areas	\$
District	Jobs	Area	Jobs
1	8,539	Akron	5,566
2	2,986	Canton-Massillon	2,673
3	7,487	Cincinnati-Middletown	11,442
4	8,070	Cleveland-Elyria-Mentor	15,866
5	5,723	Columbus	12,747
6	5,449	Dayton	5,692
7	6,524	Huntington-Ashland	212
8	3,575	Lima	750
9	3,449	Mansfield	1,042
10	4,059	Parkersburg-Marietta-Vienna	457
11	9,711	Sandusky	468
12	2,620	Springfield	759
13	4,292	Toledo	4,974
14	3,990	Weirton-Steubenville	274
15	1,750	Wheeling	355
16	1,430	Youngstown-Warren-Boardman	3,036
		Rural	13,340

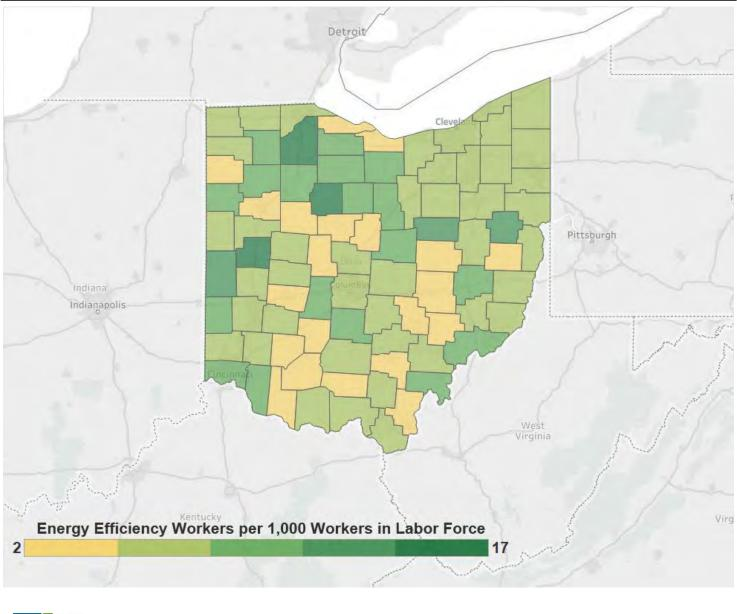




	State Upper House								
District	Jobs		District	Jobs					
1	3,171	ĺ	18	4,762					
2	4,085]	19	1,883					
3	6,084		20	2,048					
4	2,639		21	4,805					
5	3,793		22	3,439					
6	1,803		23	2,434					
7	4,698	ļ	24	2,809					
8	2,206	ļ	25	222					
9	828	ļ	26	1,351					
10	2,449	ļ	27	2,200					
11	1,297		28	1,697					
12	1,571		29	1,909					
13	2,483	Į	30	1,705					
14	1,563	Į	31	1,476					
15	719	Į	32	1,705					
16	1,885		33	2,354					
17	1,581								

		State I	Lower Hous	se		
District	Jobs	District	Jobs		District	Jobs
1	997	39	1,883	-	77	533
2	1,387	40	1,288	_	78	973
3	1,407	41	1,137	-	79	426
4	897	42	409	-	80	667
5	941	43	391	_	81	773
6	3,633	44	1,732	_	82	462
7	785	45	284		83	1,021
8	639	46	773		84	861
9	506	47	631		85	178
10	2,664	48	1,065		86	337
11	142	49	480		87	516
12	-	50	142		88	595
13	471	51	817		89	648
14	657	52	667		90	595
15	80	53	115		91	613
16	915	54	737		92	213
17	3,392	55	1,176		93	417
18	861	56	355		94	681
19	1,822	57	690		95	659
20	657	58	1,767		96	444
21	2,347	59	417		97	275
22	71	60	1,654		98	515
23	187	61	293		99	444
24	140	62	266	_		
25	-	63	746	_		
26	-	64	293	_		
27	3,695	65	480	_		
28	1,599	66	488	_		
29	1,220	67	1,261	_		
30	249	68	568			
31	588	69	258			
32	133	70	160			
33	107	71	817			
34	2,182	72	668	_		
35	719	73	675	_		
36	1,156	74	560	_		
37	1,286	75	364	_		
38	1,083	76	684			

Energy Efficiency Jobs in America Ohio





E4TheFuture is dedicated to bringing clean, efficient energy home for every American and promotes energy solutions to advance climate protection and economic fairness. Visit <u>www.E4TheFuture.org</u>

E2 is a national, nonpartisan group of business leaders, investors and others who advocate for smart policies that are good for the environment and good for the economy. Visit <u>www.e2.org</u>

BW Research Partnership is a full-service, economic and workforce research consulting firm with offices in Carlsbad, California and Wrentham, Massachusetts. It is the nation's leading provider of accurate, comprehensive energy and clean energy research studies. Visit <u>www.bwresearch.com</u>

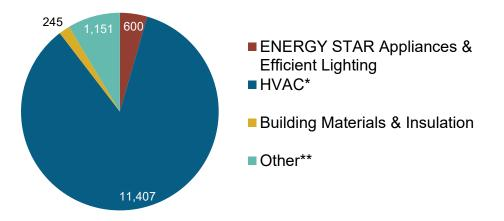
OKLAHOMA Energy Efficiency Jobs in America



What are EE Jobs?

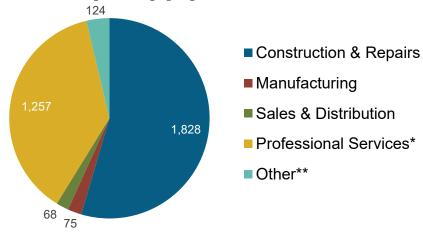
Delivery of goods and services that lower energy use by improving technologies, appliances, buildings, and energy systems.

Jobs by Sector



*Heating, Ventilation, Air Conditioning of higher than standard efficiency/renewable heating & cooling **Other such as energy audits, building certifications, and software services

Firms by Supply Chain



*Professional services includes finance/accounting, architecture, engineering, R&D, etc. **Other such as maintenance, and business and nonprofit organizations

In Oklahoma, EE Jobs Comprise:

12% of All Construction Jobs

10% of All Energy Sector Jobs

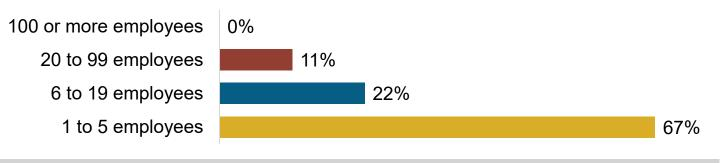
15% of Oklahoma residents employed in EE are Veterans

Presented by:



3,351 Energy Efficiency Businesses

Firm Size



Where are EE Jobs?

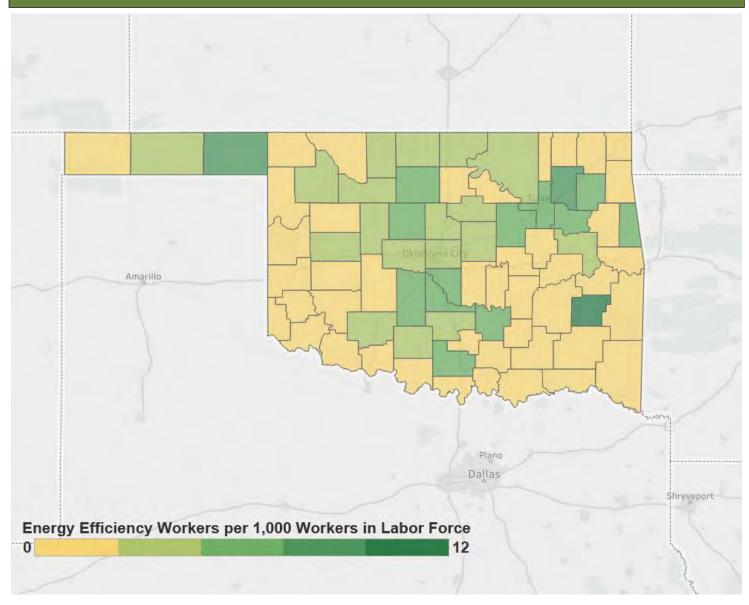
Congre	essional	Metropolita	n Areas
District	Jobs	Area	Jobs
1	3,754	Fort Smith	114
2	1,944	Lawton	254
3	2,641	Oklahoma City	5,106
4	1,909	Tulsa	3,780
5	3,155	Rural	4,148





			State Uppe	er House			
District	Jobs	District	Jobs	District	Jobs	District	Jobs
1	409	13	362	25	728	37	-
2	489	14	273	26	292	38	108
3	150	15	700	27	281	39	-
4	104	16	-	28	70	40	390
5	142	17	558	29	142	41	-
6	162	18	400	30	928	42	100
7	273	19	323	31	381	43	85
8	189	20	473	32	12	44	983
9	96	21	204	33	-	45	19
10	445	22	437	34	42	46	69
11	850	23	346	35	752	47	54
12	273	24	92	36	23	48	192

			State Lowe	er House			
District	Jobs	Distric	t Jobs	District	Jobs	District	Jobs
1	73	27	296	53	62	79	-
2	38	28	123	54	337	80	-
3	54	29	200	55	231	81	127
4	146	30	42	56	62	82	212
5	327	31	304	57	62	83	259
6	220	32	100	58	185	84	435
7	19	33	223	59	8	85	263
8	146	34	12	60	8	86	8
9	181	35	46	61	135	87	-
10	280	36	38	62	196	88	493
11	-	37	164	63	62	89	219
12	139	38	319	64	-	90	35
13	112	39	377	65	19	91	-
14	8	40	-	66	454	92	-
15	73	41	302	67	721	93	-
16	150	42	46	68	38	94	88
17	158	43	189	69	-	95	46
18	50	44	215	70	333	96	12
19	158	45	-	71	-	97	176
20	392	46	-	72	300	98	-
21	8	47	165	73	285	99	38
22	389	48	38	74	-	100	-
23	573	49	38	75	-	101	-
24	58	50	104	76	-		
25	-	51	123	77	-		
26	185	52	92	78	-		





E4TheFuture is dedicated to bringing clean, efficient energy home for every American and promotes energy solutions to advance climate protection and economic fairness. Visit <u>www.E4TheFuture.org</u>

E2 is a national, nonpartisan group of business leaders, investors and others who advocate for smart policies that are good for the environment and good for the economy. Visit <u>www.e2.org</u>

BW Research Partnership is a full-service, economic and workforce research consulting firm with offices in Carlsbad, California and Wrentham, Massachusetts. It is the nation's leading provider of accurate, comprehensive energy and clean energy research studies. Visit <u>www.bwresearch.com</u>

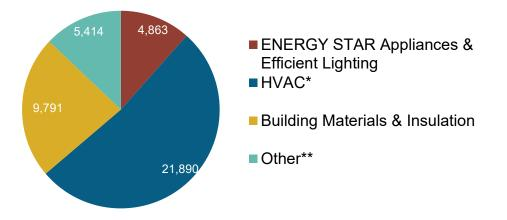
OREGON Energy Efficiency Jobs in America



What are EE Jobs?

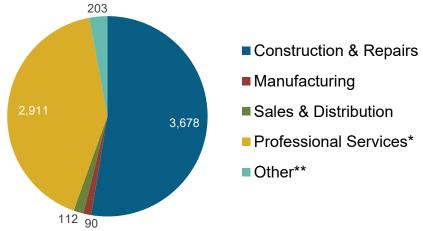
Delivery of goods and services that lower energy use by improving technologies, appliances, buildings, and energy systems.

Jobs by Sector



*Heating, Ventilation, Air Conditioning of higher than standard efficiency/renewable heating & cooling **Other such as energy audits, building certifications, and software services

Firms by Supply Chain



*Professional services includes finance/accounting, architecture, engineering, R&D, etc. **Other such as maintenance, and business and nonprofit organizations In Oregon, EE Jobs Comprise:

26% of All Construction Jobs

44% of All <u>Energy Sector</u> Jobs

14% of Oregon residents employed in EE are Veterans

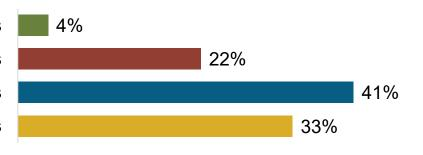
Presented by:



6,993 Energy Efficiency Businesses

Firm Size

- 100 or more employees
 - 20 to 99 employees
 - 6 to 19 employees
 - 1 to 5 employees



Where are EE Jobs?

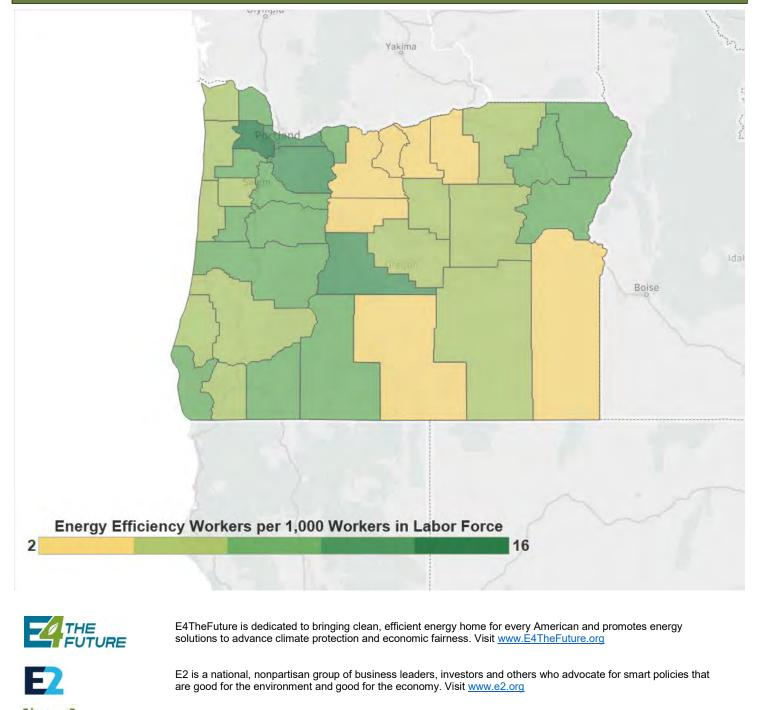
Congre	essional	Metropolitan Areas		"
District	Jobs	Area	Jobs	I manage that calcu
1	11,185	Bend	2,054	energy sa
2	8,728	Corvallis	751	in buildin
3	9,258	Eugene-Springfield	4,125	Emily Kemper, CLEAResult,
4	8,344	Medford	2,770	Portland, OR
5	4,443	Portland-Vancouver-Beaverton	20,493	
		Salem	3,255	Energy efficiency: Faces of
		Rural	8,511	America's Job-creation powerhouse





			State Uppe	r House			
District	Jobs	District	Jobs	District	Jobs	District	Jobs
1	2,780	9	2,233	17	699	25	681
2	1,351	10	1,715	18	3,184	26	294
3	1,216	11	278	19	1,426	27	1,736
4	3,341	12	1,391	20	1,538	28	1,110
5	1,099	13	2,339	21	2,094	29	1,371
6	1,200	14	1,303	22	1,959	30	608
7	166	15	1,135	23	690		
8	1,408	16	1,281	24	331		

			State Lowe	er House			
District	Jobs	District	Jobs	District	Jobs	District	Jobs
1	2,109	16	46	31	655	46	304
2	671	17	720	32	626	47	202
3	18	18	1,449	33	699	48	129
4	1,332	19	1,430	34	-	49	561
5	1,216	20	285	35	460	50	120
6	-	21	-	36	2,724	51	-
7	688	22	278	37	1,426	52	294
8	2,653	23	499	38	-	53	1,736
9	259	24	892	39	1,345	54	-
10	904	25	9	40	193	55	798
11	1,200	26	2,329	41	1,005	56	313
12	-	27	1,303	42	1,089	57	920
13	166	28	-	43	1,003	58	451
14	-	29	749	44	957	59	194
15	1,362	30	386	45	386	60	414



BW Research Partnership is a full-service, economic and workforce research consulting firm with offices in Carlsbad, California and Wrentham, Massachusetts. It is the nation's leading provider of accurate, comprehensive energy and clean energy research studies. Visit <u>www.bwresearch.com</u>

Data Source: Unless otherwise stated, all data are from the 2018 U.S. Energy and Employment Report, May 2018, by NASEO and EFI (see pages 15-17 for methodology details). This methodology -- adopted by the U.S. Dept. of Energy for its 2017 U.S. Energy and Employment Report, approved by the Office of Management and Budget and grounded on data collected by the Bureau of Labor Statistics -- provides the broadly accepted best accounting of all U.S. energy workers.

RESEARCH

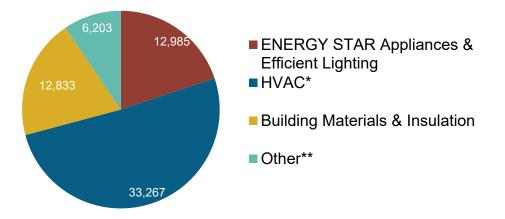
PENNSYLVANIA Energy Efficiency Jobs in America



What are EE Jobs?

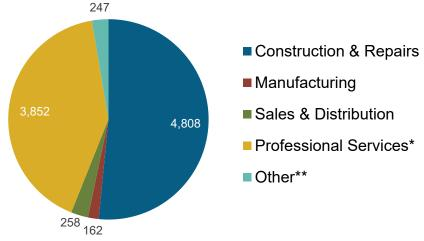
Delivery of goods and services that lower energy use by improving technologies, appliances, buildings, and energy systems.

Jobs by Sector



*Heating, Ventilation, Air Conditioning of higher than standard efficiency/renewable heating & cooling **Other such as energy audits, building certifications, and software services

Firms by Supply Chain



*Professional services includes finance/accounting, architecture, engineering, R&D, etc. **Other such as maintenance, and business and nonprofit organizations

In Pennsylvania, EE Jobs Comprise:

of All Construction Jobs

26% of All Energy Sector Jobs

7% of Pennsylvania residents employed in EE are **Veterans**

Presented by:

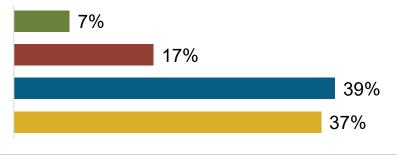


9,327 Energy Efficiency Businesses

Firm Size

100 or more employees

- 20 to 99 employees
 - 6 to 19 employees
 - 1 to 5 employees



Where are EE Jobs?

Congre	essional	Metropolitan Areas	
District	Jobs	Area	Jobs
1	4,279	Allentown-Bethlehem-Easton	3,434
2	3,226	Altoona	672
3	4,424	Erie	1,323
4	4,321	Harrisburg-Carlisle	2,910
5	2,645	Johnstown	481
6	6,786	Lancaster	2,574
7	4,506	Lebanon	581
8	4,966	NY-Northern NJ-Long Island	1,625
9	3,775	Philadelphia-Camden-Wilmington	21,753
10	4,078	Pittsburgh	12,992
11	2,713	Reading	1,758
12	4,465	ScrantonWilkes-Barre	2,822
13	1,059	State College	671
14	4,713	Williamsport	640
15	3,546	York-Hanover	1,968
16	2,137	Youngstown-Warren-Boardman	379
17	1,597	Rural	8,706
18	2,051		

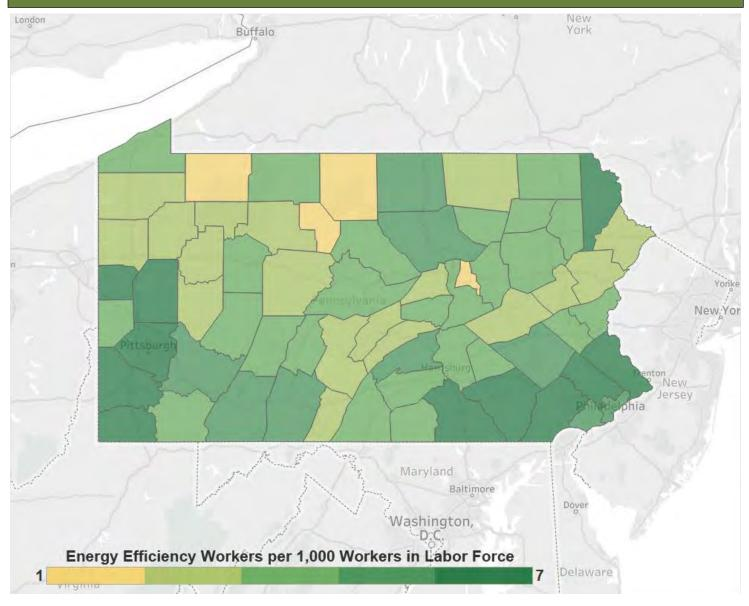




			State Uppe	r House			
District	Jobs	District	Jobs	District	Jobs	District	Jobs
1	3,551	14	1,610	27	869	40	717
2	802	15	1,713	28	1,799	41	1,347
3	263	16	1,833	29	704	42	2,106
4	1,347	17	2,265	30	1,838	43	508
5	177	18	1,129	31	1,187	44	297
6	2,791	19	1,269	32	1,129	45	363
7	1,266	20	1,164	33	618	46	1,132
8	367	21	1,711	34	925	47	1,032
9	3,383	22	1,249	35	815	48	539
10	1,900	23	1,506	36	679	49	1,304
11	1,723	24	783	37	3,301	50	765
12	936	25	1,068	38	1,432	_	
13	2,045	26	502	39	1,529		

State Lower House

District	Jobs	District	Jobs	District	Jobs	District	Jobs
1	577	52	184	103	790	154	141
2	476	53	853	104	351	155	365
3	226	54	856	105	-	156	1.767
4	92	55	404	106	-	157	294
5	786	56	31	107	551	158	215
6	367	57	86	108	37	159	465
7	359	58	86	109	116	160	43
8	551	59	294	110	239	161	722
9	398	60	214	111	478	162	324
10	300	61	827	112	686	163	532
11	239	62	312	113	343	164	-
12	459	63	229	114	104	165	331
13	492	64	251	115	478	166	-
14	312	65	214	116	453	167	-
15	484	66	312	117	269	168	12
16	306	67	165	118	361	169	43
17	12	68	594	119	416	170	177
18	653	69	228	120	18	171	24
19	2.283	70	667	121	73	172	386
20	595	71	295	122	233	173	-
21	386	72	159	123	257	174	-
22	676	73	233	124	177	175	1.727
23	147	74	300	125	165	176	116
24	288	75	291	126	312	177	129
25	583	76	814	127	31	178	61
26	773	77	49	128	300	179	159
27	759	78	386	129	49	180	-
28	239	79	547	130	196	181	55
29	859	80	49	131	667	182	1.604
30	24	81	122	132	404	183	129
31	796	82	477	133	588	184	171
32	349	83	532	134	202	185	73
33	153	84	190	135	116	186	55
34	220	85	245	136	318	187	37
35	477	86	367	137	257	188	73
36	190	87	820	138	242	189	24
37	1.406	88	153	139	220	190	55
38	55	89	398	140	517	191	-
39	539	90	12	141	80	192	18
40	619	91	514	142	471	193	282
41	337	92	306	143	972	194	220
42		93	453	144	61	195	-
43	591	94	49	145	18	196	6
44	343	95	-	146	162	197	-
45	37	96	-	147	98	198	43
46	129	97		148	992	199	-
47	1.022	98	248	149	900	200	-
48	49	99	98	150	18	201	24
49	514	100	141	151	506	202	-
50	104	101	496	152	349	203	-
51	191	102	80	153	294		





E4TheFuture is dedicated to bringing clean, efficient energy home for every American and promotes energy solutions to advance climate protection and economic fairness. Visit <u>www.E4TheFuture.org</u>

E2 is a national, nonpartisan group of business leaders, investors and others who advocate for smart policies that are good for the environment and good for the economy. Visit <u>www.e2.org</u>

BW Research Partnership is a full-service, economic and workforce research consulting firm with offices in Carlsbad, California and Wrentham, Massachusetts. It is the nation's leading provider of accurate, comprehensive energy and clean energy research studies. Visit <u>www.bwresearch.com</u>

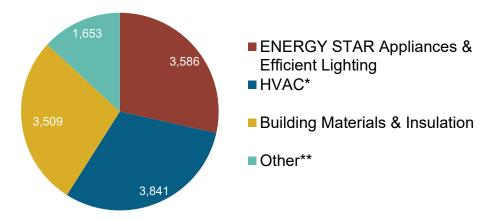
RHODE ISLAND Energy Efficiency Jobs in America



What are EE Jobs?

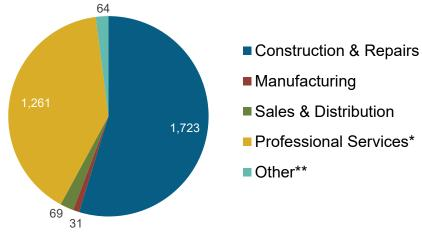
Delivery of goods and services that lower energy use by improving technologies, appliances, buildings, and energy systems.

Jobs by Sector



*Heating, Ventilation, Air Conditioning of higher than standard efficiency/renewable heating & cooling **Other such as energy audits, building certifications, and software services

Firms by Supply Chain



*Professional services includes finance/accounting, architecture, engineering, R&D, etc. **Other such as maintenance, and business and nonprofit organizations

In Rhode Island, EE Jobs Comprise:

39% of All **Construction** Jobs

56% of All Energy Sector Jobs

11% of Rhode Island residents employed in EE are **Veterans**

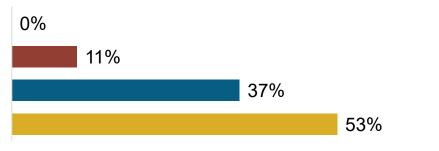
Presented by:



3,147 Energy Efficiency Businesses

Firm Size

- 100 or more employees
 - 20 to 99 employees
 - 6 to 19 employees
 - 1 to 5 employees



Energy efficien America's

Job-creation powerhouse

EE

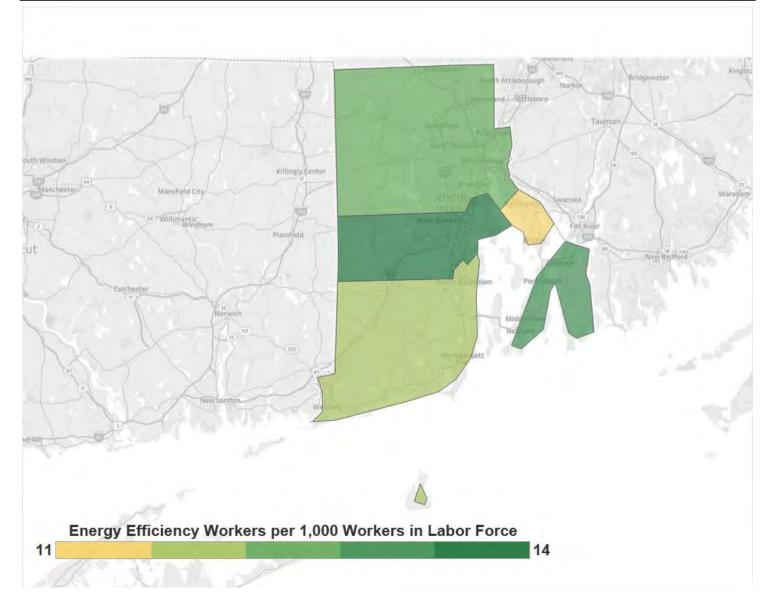
Where are EE Jobs?

Congr	essional	Metropolitan	Areas	66
District	Jobs	Area	Jobs	I am an energy auditor. I
1	6,971	Rhode Island	12,588	weatherize homes
2	5,617			of low income families.
				Kelia Bravo, Comprehensive Community Action Program, Providence, RI



	State Upper House									
District	Jobs	District	Jobs	District	Jobs	D	istrict	Jobs		
1	1,411	11	247	21	744		31	-		
2	756	12	791	22	417		32	104		
3	637	13	83	23	149		33	-		
4	97	14	553	24	-		34	568		
5	-	15	-	25	-		35	906		
6	-	16	70	26	207		36	-		
7	853	17	938	27	-		37	49		
8	-	18	-	28	-		38	330		
9	295	19	-	29	1,253					
10	653	20	276	30	202					

	State Lower House									
District	Jobs	District	Jobs	District	Jobs	District	Jobs			
1	1,405	20	665	39	38	58	-			
2	492	21	212	40	328	59	-			
3	-	22	-	41	-	60	-			
4	434	23	-	42	-	61	-			
5	-	24	496	43	-	62	-			
6	713	25	337	44	609	63	400			
7	-	26	-	45	380	64	153			
8	- 1	27	-	46	-	65	-			
9	446	28	83	47	115	66	104			
10	264	29	97	48	160	67	163			
11	-	30	-	49	276	68	285			
12	-	31	549	50	-	69	247			
13	-	32	-	51	-	70	344			
14	-	33	580	52	-	71	101			
15	207	34	-	53	-	72	282			
16	- 1	35	-	54	-	73	409			
17	-	36	543	55	-	74	83			
18	- 1	37	-	56	70	75	-			
19	376	38	143	57	-	76	-			





RESEARCH

E4TheFuture is dedicated to bringing clean, efficient energy home for every American and promotes energy solutions to advance climate protection and economic fairness. Visit <u>www.E4TheFuture.org</u>

E2 is a national, nonpartisan group of business leaders, investors and others who advocate for smart policies that are good for the environment and good for the economy. Visit <u>www.e2.org</u>

BW Research Partnership is a full-service, economic and workforce research consulting firm with offices in Carlsbad, California and Wrentham, Massachusetts. It is the nation's leading provider of accurate, comprehensive energy and clean energy research studies. Visit <u>www.bwresearch.com</u>

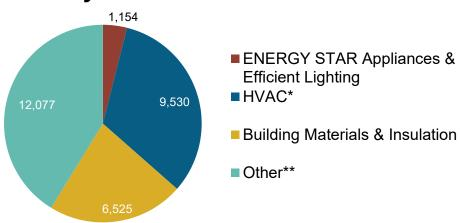
SOUTH CAROLINA Energy Efficiency Jobs in America



What are EE Jobs?

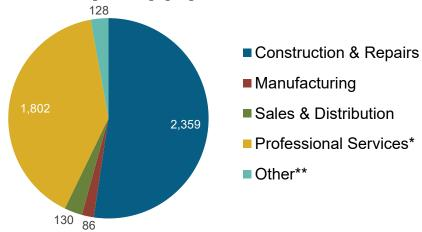
Delivery of goods and services that lower energy use by improving technologies, appliances, buildings, and energy systems.

Jobs by Sector



*Heating, Ventilation, Air Conditioning of higher than standard efficiency/renewable heating & cooling **Other such as energy audits, building certifications, and software services

Firms by Supply Chain



*Professional services includes finance/accounting, architecture, engineering, R&D, etc. **Other such as maintenance, and business and nonprofit organizations

In South Carolina, EE Jobs Comprise:

13% of All Construction Jobs

22% of All Energy Sector Jobs

13% of South Carolina residents employed in EE are **Veterans**

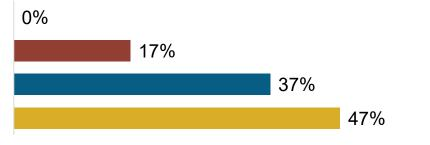
Presented by:



4,506 Energy Efficiency Businesses

Firm Size

- 100 or more employees
 - 20 to 99 employees
 - 6 to 19 employees
 - 1 to 5 employees



Where are EE Jobs?

Congre	Congressional			
District	Jobs			
1	6,598	1	Anderson	
2	4,342	1	Augusta-	
3	3,703	1	Charlesto	
4	4,733	1	Charlotte	
5	3,074		Columbia	
6	2,823		Florence	
7	4,012		Greenville	
			Myrtle Be	

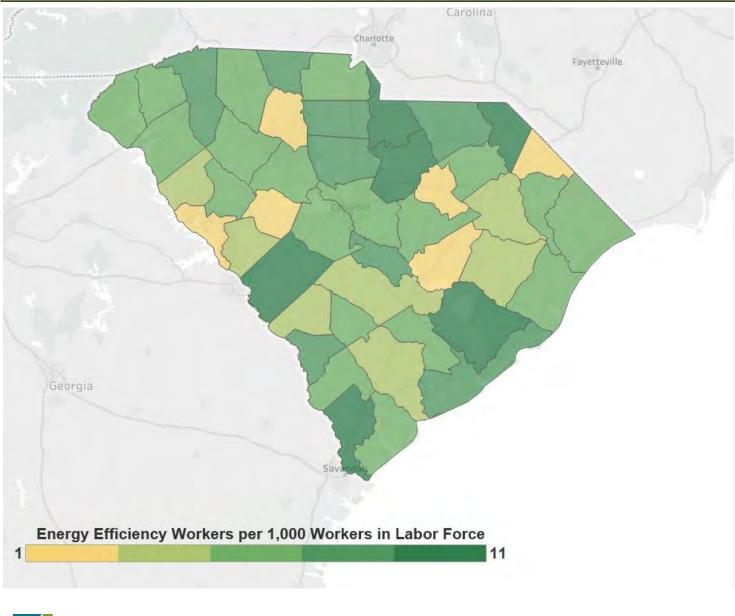
Metropolitan Areas					
Area	Jobs				
Anderson	894				
Augusta-Richmond County	740				
Charleston-North Charleston	5,329				
Charlotte-Gastonia-Concord	1,654				
Columbia	4,762				
Florence	1,121				
Greenville-Mauldin-Easley	4,812				
Myrtle Beach-Conway-N. Myrtle Beach	2,218				
Spartanburg	1,602				
Sumter	523				
Rural	5,629				





	State Upper House									
District	Jobs	District	Jobs	District	Jobs	District	Jobs			
1	449	13	241	25	25	37	1,512			
2	575	14	499	26	200	38	843			
3	950	15	1,112	27	557	39	682			
4	449	16	291	28	1,350	40	216			
5	1,205	17	233	29	898	41	1,179			
6	2,123	18	1,025	30	151	42	727			
7	482	19	2,001	31	150	43	841			
8	249	20	511	32	396	44	-			
9	283	21	249	33	889	45	615			
10	316	22	75	34	1,348	46	407			
11	1,072	23	549	35	424					
12	150	24	665	36	125					

			State Lowe	r House			
District	Jobs	District	Jobs	District	Jobs	District	Jobs
1	324	32	-	63	-	94	224
2	25	33	-	64	141	95	-
3	225	34	83	65	-	96	8
4	224	35	-	66	359	97	166
5	91	36	158	67	-	98	399
6	876	37	-	68	623	99	1,022
7	33	38	-	69	1,035	100	67
8	75	39	464	70	200	101	153
9	-	40	218	71	177	102	8
10	233	41	249	72	1,581	103	316
11	457	42	125	73	-	104	316
12	67	43	50	74	269	105	-
13	58	44	291	75	-	106	325
14	308	45	-	76	249	107	-
15	698	46	-	77	-	108	50
16	299	47	-	78	-	109	487
17	798	48	-	79	-	110	591
18	249	49	-	80	-	111	607
19	-	50	457	81	441	112	-
20	531	51	399	82	58	113	-
21	707	52	83	83	150	114	316
22	786	53	166	84	50	115	264
23	316	54	133	85	-	116	58
24	91	55	349	86	42	117	-
25	-	56	635	87	-	118	648
26	813	57	108	88	108	119	-
27	-	58	333	89	75	120	715
28	-	59	674	90	349	121	349
29	1,006	60	100	91	133	122	33
30	25	61	116	92	416	123	-
31	1,089	62	-	93	67	124	42





E4TheFuture is dedicated to bringing clean, efficient energy home for every American and promotes energy solutions to advance climate protection and economic fairness. Visit <u>www.E4TheFuture.org</u>

E2 is a national, nonpartisan group of business leaders, investors and others who advocate for smart policies that are good for the environment and good for the economy. Visit <u>www.e2.org</u>

BW Research Partnership is a full-service, economic and workforce research consulting firm with offices in Carlsbad, California and Wrentham, Massachusetts. It is the nation's leading provider of accurate, comprehensive energy and clean energy research studies. Visit <u>www.bwresearch.com</u>

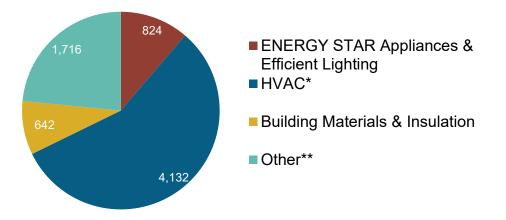
SOUTH DAKOTA Energy Efficiency Jobs in America



What are EE Jobs?

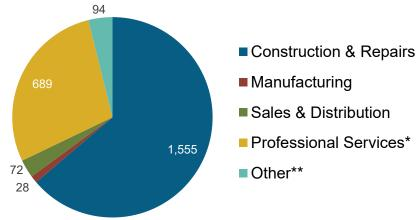
Delivery of goods and services that lower energy use by improving technologies, appliances, buildings, and energy systems.

Jobs by Sector



*Heating, Ventilation, Air Conditioning of higher than standard efficiency/renewable heating & cooling **Other such as energy audits, building certifications, and software services

Firms by Supply Chain



*Professional services includes finance/accounting, architecture, engineering, R&D, etc. **Other such as maintenance, and business and nonprofit organizations

In South Dakota, EE Jobs Comprise:

20% of All Construction Jobs

30% of All Energy Sector Jobs

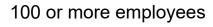
13% of South Dakota residents employed in EE are **Veterans**

Presented by:




2,438 Energy Efficiency Businesses

Firm Size



- 20 to 99 employees
 - 6 to 19 employees
 - 1 to 5 employees



Where are EE Jobs?

Congressional		Metropol	Metropolitan Areas		
District	Jobs	Area	Jobs		
1	7,313	Rapid City	1,323		
		Sioux City	154		
		Sioux Falls	2,060		
		Rural	3,775		

[I am a] quality control inspector and [I do] weatherization.

Larry Malcomb, Inter-Lakes Community Action Partnership, Ramona, SD

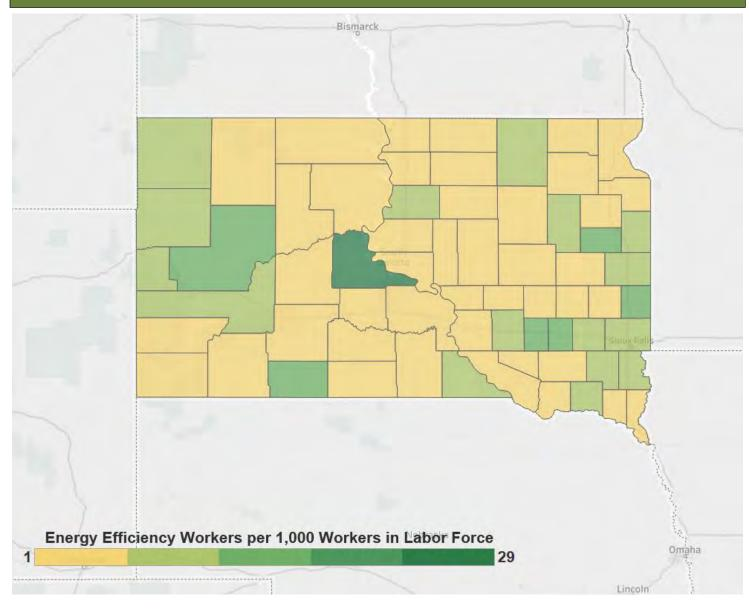






	State Upper House									
District	Jobs	District	Jobs	District	Jobs	District	Jobs			
1	626	10	282	19	398	28	282			
2	202	11	-	20	43	29	1,162			
3	-	12	224	21	173	30	252			
4	636	13	-	22	217	31	94			
5	- 1	14	-	23	195	32	-			
6	578	15	-	24	313	33	-			
7	-	16	173	25	14	34	-			
8	170	17	159	26	101	35	-			
9	880	18	43	27	94					

	State Lower House									
District	Jobs	District	Jobs	District	Jobs	District	Jobs			
1	625	19	397	37	-	55	-			
2	202	20	43	38	-	56	-			
3	-	21	173	39	-	57	-			
4	636	22	188	40	-	58	-			
5	-	23	195	41	-	59	-			
6	578	24	313	42	-	60	-			
7	-	25	14	43	-	61	-			
8	170	26	-	44	-	62	-			
9	879	27	94	45	-	63	-			
10	282	28	-	46	-	64	-			
11	-	29	1,269	47	-	65	-			
12	224	30	252	48	-	66	-			
13	-	31	246	49	-	67	-			
14	-	32	-	50	-	68	-			
15	-	33	-	51	-	69	-			
16	173	34	-	52	-	70	-			
17	159	35	-	53	-					
18	202	36	-	54	-					





E4TheFuture is dedicated to bringing clean, efficient energy home for every American and promotes energy solutions to advance climate protection and economic fairness. Visit <u>www.E4TheFuture.org</u>

E2 is a national, nonpartisan group of business leaders, investors and others who advocate for smart policies that are good for the environment and good for the economy. Visit <u>www.e2.org</u>

BW Research Partnership is a full-service, economic and workforce research consulting firm with offices in Carlsbad, California and Wrentham, Massachusetts. It is the nation's leading provider of accurate, comprehensive energy and clean energy research studies. Visit <u>www.bwresearch.com</u>

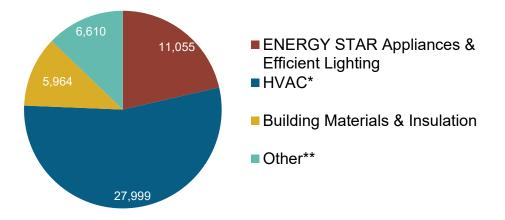
TENNESSEE Energy Efficiency Jobs in America



What are EE Jobs?

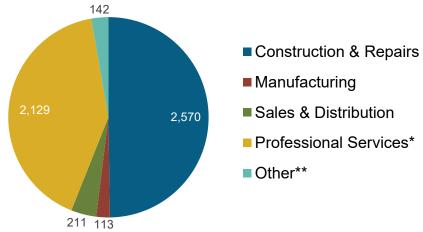
Delivery of goods and services that lower energy use by improving technologies, appliances, buildings, and energy systems.

Jobs by Sector



*Heating, Ventilation, Air Conditioning of higher than standard efficiency/renewable heating & cooling **Other such as energy audits, building certifications, and software services

Firms by Supply Chain



*Professional services includes finance/accounting, architecture, engineering, R&D, etc. **Other such as maintenance, and business and nonprofit organizations

In Tennessee, EE Jobs Comprise:

26% of All Construction Jobs

25% of All Energy Sector Jobs

12% of Tennessee residents employed in EE are Veterans

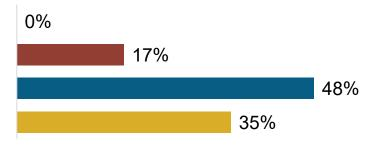
Presented by:



5,163 Energy Efficiency Businesses

Firm Size

- 100 or more employees
 - 20 to 99 employees
 - 6 to 19 employees
 - 1 to 5 employees



Where are EE Jobs?

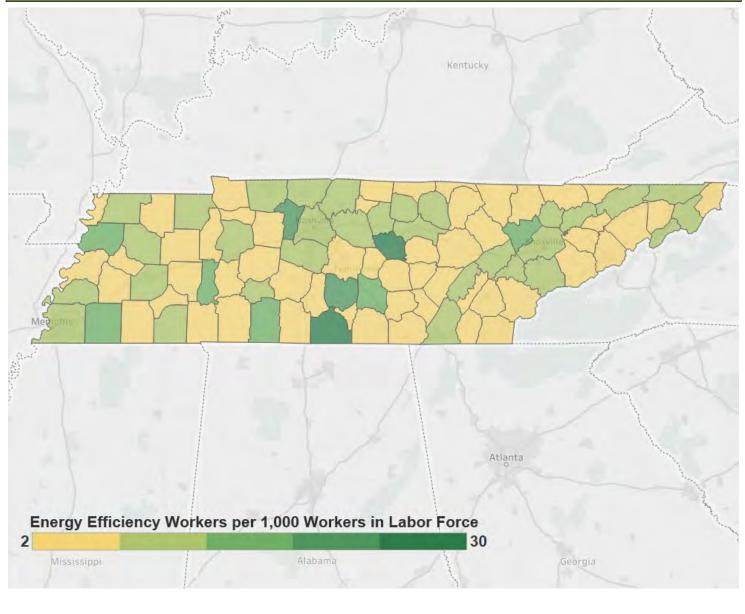
Congre	essional	Metropolitan Areas	
District	Jobs	Area	Jobs
1	5,402	Chattanooga	3,685
2	7,320	Clarksville	965
3	5,380	Cleveland	764
4	5,182	Jackson	1,169
5	9,781	Johnson City	1,466
6	3,906	Kingsport-Bristol-Bristol	1,550
7	3,115	Knoxville	7,204
8	7,878	Memphis	8,833
9	3,665	Morristown	907
		Nashville-Davidson-Murfreesboro-Franklin	14,709
		Rural	10,376





	State Upper House									
District	Jobs	District	Jobs	District	Jobs	District	Jobs			
1	2,082	10	2,881	19	5,668	28	630			
2	1,533	11	514	20	2,751	29	3,377			
3	1,700	12	971	21	-	30	2,289			
4	1,253	13	2,057	22	1,128	31	1,461			
5	2,896	14	1,646	23	832	32	244			
6	2,503	15	1,627	24	2,056	33	353			
7	504	16	867	25	857					
8	387	17	1,098	26	1,895					
9	1,220	18	1,625	27	726					

State Lower House								
District	Jobs	District	Jobs	District	Jobs	District	Jobs	
1	1,140	26	2,217	51	3,618	76	514	
2	412	27	282	52	1,131	77	333	
3	756	28	765	53	1,298	78	121	
4	504	29	10	54	-	79	292	
5	567	30	121	55	605	80	151	
6	161	31	422	56	81	81	355	
7	-	32	629	57	-	82	179	
8	1,402	33	202	58	81	83	3,208	
9	131	34	1,542	59	-	84	1,236	
10	584	35	181	60	-	85	141	
11	437	36	242	61	601	86	1,340	
12	544	37	505	62	151	87	256	
13	2,121	38	413	63	202	88	1,098	
14	1,666	39	1,008	64	598	89	-	
15	659	40	1,794	65	30	90	-	
16	191	41	736	66	353	91	30	
17	74	42	10	67	887	92	10	
18	161	43	141	68	40	93	-	
19	113	44	31	69	453	94	292	
20	60	45	403	70	499	95	363	
21	363	46	50	71	282	96	141	
22	847	47	191	72	363	97	312	
23	302	48	10	73	1,189	98	-	
24	-	49	50	74	81	99	-	
25	1,088	50	2,012	75	464			





E4TheFuture is dedicated to bringing clean, efficient energy home for every American and promotes energy solutions to advance climate protection and economic fairness. Visit <u>www.E4TheFuture.org</u>

E2 is a national, nonpartisan group of business leaders, investors and others who advocate for smart policies that are good for the environment and good for the economy. Visit <u>www.e2.org</u>

BW Research Partnership is a full-service, economic and workforce research consulting firm with offices in Carlsbad, California and Wrentham, Massachusetts. It is the nation's leading provider of accurate, comprehensive energy and clean energy research studies. Visit <u>www.bwresearch.com</u>

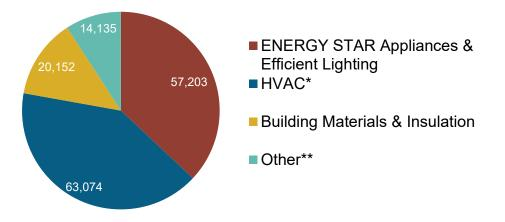
TEXAS Energy Efficiency Jobs in America



What are EE Jobs?

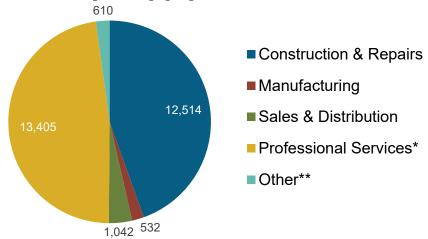
Delivery of goods and services that lower energy use by improving technologies, appliances, buildings, and energy systems.

Jobs by Sector



*Heating, Ventilation, Air Conditioning of higher than standard efficiency/renewable heating & cooling **Other such as energy audits, building certifications, and software services

Firms by Supply Chain



*Professional services includes finance/accounting, architecture, engineering, R&D, etc. **Other such as maintenance, and business and nonprofit organizations In Texas, EE Jobs Comprise:

13% of All Construction Jobs

17% of All Energy Sector Jobs

15% of Texas residents employed in EE are Veterans

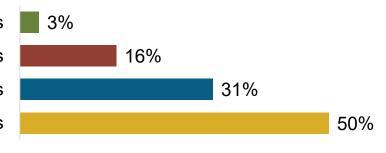
Presented by:



28,103 Energy Efficiency Businesses

Firm Size

- 100 or more employees
 - 20 to 99 employees
 - 6 to 19 employees
 - 1 to 5 employees



Where are EE Jobs?

Congre	essional	Metropolitar			
District	Jobs	Area			
1	5,168	Abilene			
2	15,009	Amarillo			
3	5,826	Austin-Round Rock			
4	3,842	Beaumont-Port Arthur			
5	4,410	Brownsville-Harlingen			
6	5,354	College Station-Bryan			
7	6,716	Corpus Christi			
8	4,183	Dallas-Fort Worth-Arlingto			
9	2,597	El Paso			
10	7,388	Houston-Sugar Land-Bayt			
11	6,418	Killeen-Temple-Fort Hood			
12	5,957	Laredo			
13	5,053	Longview			
14	4,313	Lubbock			
15	4,616	McAllen-Edinburg-Mission			
16	3,317	Midland			
17	3,582	Odessa			
18	4,606	San Angelo			
19	3,141	San Antonio			
20	5,234	Sherman-Denison			
21	9,124	Texarkana			
22	2,792	Tyler			
23	1,915	Victoria			
24	7,998	Waco			
25	2,232	Wichita Falls			
26	1,514	Rural			
27	4,402				
28	1,917	J			
29	1,184	J			
30	4,826				
31	2,342				
32	2,408				
33	124				
34	1,451				
35	843				
36	2,761				



906 15,860

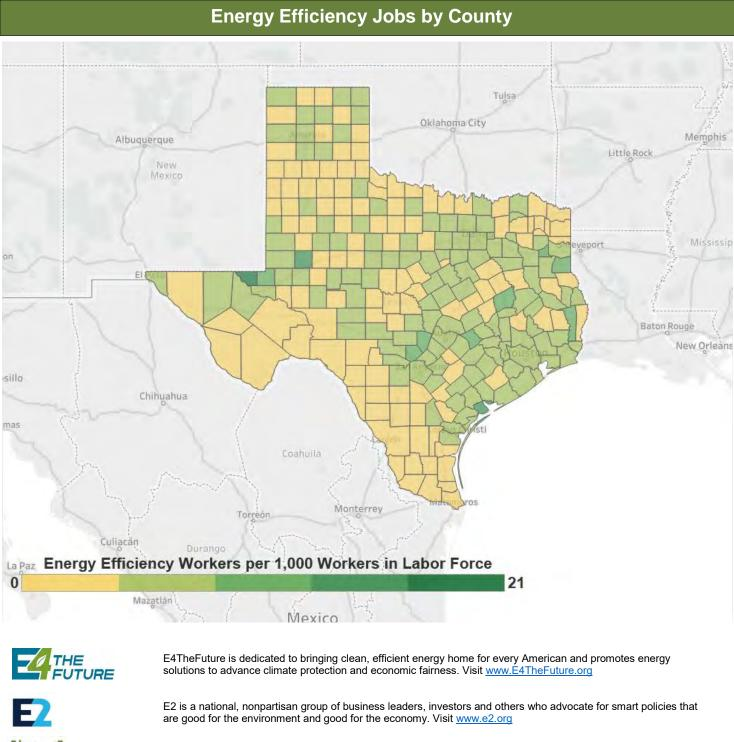




	State Upper House							
District	Jobs	District	Jobs	District	Jobs	District	Jobs	
1	5,471	9	6,709	17	3,843	25	5,833	
2	5,366	10	4,677	18	3,951	26	1,440	
3	4,626	11	3,348	19	5,313	27	1,575	
4	6,750	12	3,473	20	3,813	28	4,727	
5	5,778	13	6,204	21	2,887	29	3,405	
6	9,687	14	9,323	22	3,970	30	3,383	
7	8,477	15	2,690	23	2,238	31	5,748	
8	7,215	16	7,659	24	4,984			

State Lower House

District	Jobs	District	Jobs	District	Jobs	District	Jobs
1	1,218	39	29	77	1,365	115	-
2	1,162	40	241	78	183	116	2,160
3	2,965	41	-	79	102	117	592
4	833	42	964	80	307	118	851
5	1,121	43	170	81	1,345	119	387
6	1,275	44	1,436	82	1,440	120	1,617
7	1,133	45	716	83	1,752	121	2,646
8	980	46	2,183	84	402	122	219
9	782	47	3,366	85	344	123	-
10	847	48	2,107	86	1,330	124	97
11	665	49	2,715	87	1,136	125	-
12	1,423	50	359	88	782	126	3,217
13	1,038	51	168	89	132	127	1,039
14	288	52	249	90	3,134	128	1,462
15	1,170	53	1,440	91	1,412	129	1,016
16	322	54	781	92	1,667	130	140
17	1,532	55	672	93	819	131	2,010
18	738	56	660	94	1,171	132	891
19	948	57	703	95	175	133	4,817
20	2,309	58	1,546	96	73	134	6,810
21	1,477	59	760	97	358	135	1,784
22	497	60	1,374	98	-	136	-
23	1,667	61	1,624	99	102	137	132
24	534	62	775	100	4,598	138	672
25	994	63	1,513	101	278	139	1,135
26	2,427	64	889	102	2,873	140	1,476
27	411	65	1,460	103	2,409	141	285
28	337	66	1,045	104	44	142	724
29	270	67	1,674	105	630	143	621
30	1,162	68	1,224	106	80	144	461
31	1,082	69	874	107	616	145	395
32	1,935	70	409	108	2,539	146	-
33	2,675	71	395	109	550	147	439
34	439	72	965	110	51	148	-
35	1,540	73	1,228	111	175	149	-
36	933	74	672	112	205	150	435
37	731	75	687	113	-		
38	-	76	921	114	601		



BW Research Partnership is a full-service, economic and workforce research consulting firm with offices in Carlsbad, California and Wrentham, Massachusetts. It is the nation's leading provider of accurate, comprehensive energy and clean energy research studies. Visit <u>www.bwresearch.com</u>

Data Source: Unless otherwise stated, all data are from the 2018 U.S. Energy and Employment Report, May 2018, by NASEO and EFI (see pages 15-17 for methodology details). This methodology -- adopted by the U.S. Dept. of Energy for its 2017 U.S. Energy and Employment Report, approved by the Office of Management and Budget and grounded on data collected by the Bureau of Labor Statistics -- provides the broadly accepted best accounting of all U.S. energy workers.

RESEARCH

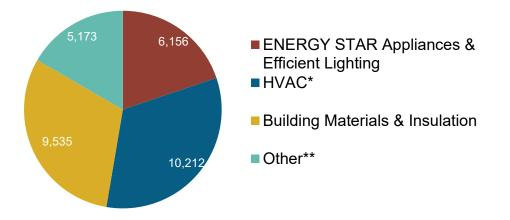
UTAH Energy Efficiency Jobs in America



What are EE Jobs?

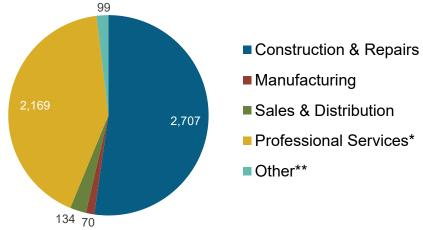
Delivery of goods and services that lower energy use by improving technologies, appliances, buildings, and energy systems.

Jobs by Sector



*Heating, Ventilation, Air Conditioning of higher than standard efficiency/renewable heating & cooling **Other such as energy audits, building certifications, and software services

Firms by Supply Chain



*Professional services includes finance/accounting, architecture, engineering, R&D, etc. **Other such as maintenance, and business and nonprofit organizations In Utah, EE Jobs Comprise:

of All Construction Jobs

37% of All Energy Sector Jobs

7% of Utah residents employed in EE are **Veterans**

Presented by:

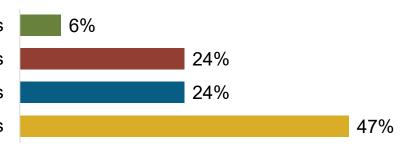


5,180 Energy Efficiency Businesses

Firm Size

100 or more employees

- 20 to 99 employees
 - 6 to 19 employees
 - 1 to 5 employees



Where are EE Jobs?

Congr	Metr	
District	Jobs	A
1	6,600	Logan
2	11,567	Ogden-Cle
3	10,079	Provo-Ore
4	2,831	Salt Lake
		St. George

Metropolitan Areas								
Area	Jobs							
Logan	984							
Ogden-Clearfield	4,703							
Provo-Orem	4,969							
Salt Lake City	15,527							
St. George	1,647							
Rural	3,247							

I manage [regional] sales of spray foam to save energy and reduce utility bills.

Martins Pecholcs, Accella Polyurethane Systems, Cottonwood Heights, UT

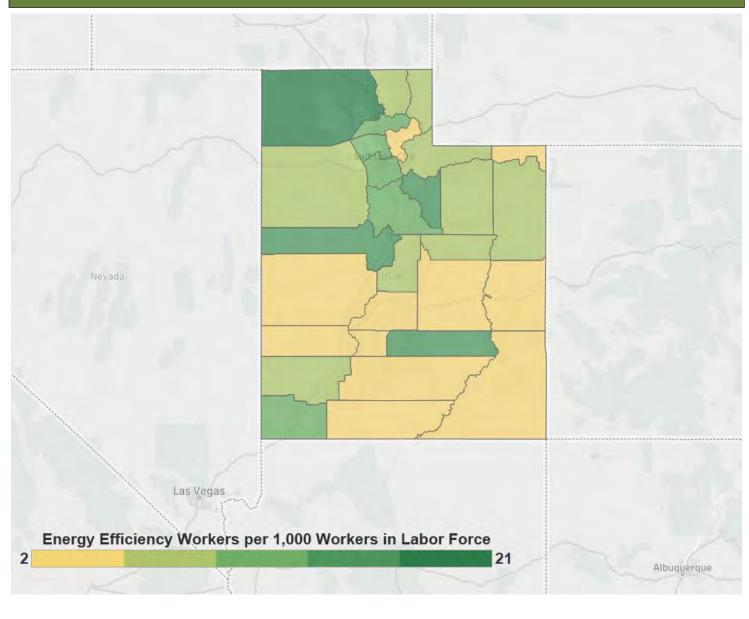






	State Upper House									
District	Jobs	District	Jobs	District	Jobs	District	Jobs			
1	2,197	9	421	17	1,107	25	445			
2	4,050	10	662	18	1,962	26	1,435			
3	2,759	11	1,601	19	1,011	27	509			
4	710	12	277	20	48	28	2,111			
5	96	13	156	21	746	29	107			
6	1,880	14	1,962	22	469					
7	1,698	15	-	23	849					
8	891	16	60	24	855					

	State Lower House									
District	Jobs	District	Jobs	District	Jobs	District	Jobs			
1	518	20	332	39	-	58	289			
2	494	21	277	40	-	59	939			
3	794	22	1,011	41	349	60	-			
4	24	23	824	42	339	61	579			
5	96	24	2,735	43	-	62	1,469			
6	1,156	25	1,606	44	662	63	457			
7	578	26	770	45	229	64	-			
8	1,216	27	987	46	-	65	265			
9	349	28	494	47	-	66	-			
10	-	29	36	48	602	67	24			
11	758	30	-	49	-	68	241			
12	96	31	-	50	-	69	304			
13	- 1	32	1,806	51	-	70	313			
14	-	33	518	52	-	71	618			
15	301	34	1,132	53	1,014	72	24			
16		35	-	54	578	73	241			
17	84	36	1,529	55	12	74	83			
18	903	37	-	56	-	75	24			
19	•	38	-	57	-					





E4TheFuture is dedicated to bringing clean, efficient energy home for every American and promotes energy solutions to advance climate protection and economic fairness. Visit <u>www.E4TheFuture.org</u>

E2 is a national, nonpartisan group of business leaders, investors and others who advocate for smart policies that are good for the environment and good for the economy. Visit <u>www.e2.org</u>

BW Research Partnership is a full-service, economic and workforce research consulting firm with offices in Carlsbad, California and Wrentham, Massachusetts. It is the nation's leading provider of accurate, comprehensive energy and clean energy research studies. Visit <u>www.bwresearch.com</u>

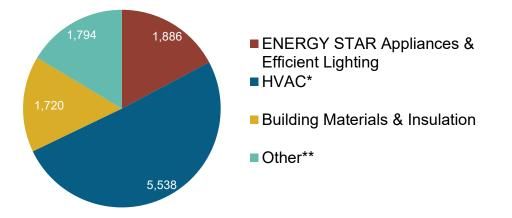
VERMONT Energy Efficiency Jobs in America



What are EE Jobs?

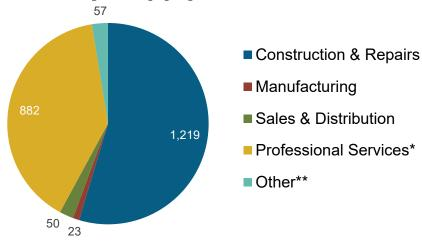
Delivery of goods and services that lower energy use by improving technologies, appliances, buildings, and energy systems.

Jobs by Sector



*Heating, Ventilation, Air Conditioning of higher than standard efficiency/renewable heating & cooling **Other such as energy audits, building certifications, and software services

Firms by Supply Chain



*Professional services includes finance/accounting, architecture, engineering, R&D, etc. **Other such as maintenance, and business and nonprofit organizations

In Vermont, EE Jobs Comprise:

29% of All **Construction** Jobs

50% of All Energy Sector Jobs

14% of Vermont residents employed in EE are **Veterans**

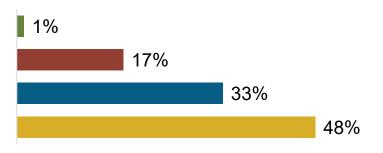
Presented by:



2,232 Energy Efficiency Businesses

Firm Size

- 100 or more employees
 - 20 to 99 employees
 - 6 to 19 employees
 - 1 to 5 employees



Where are EE Jobs?

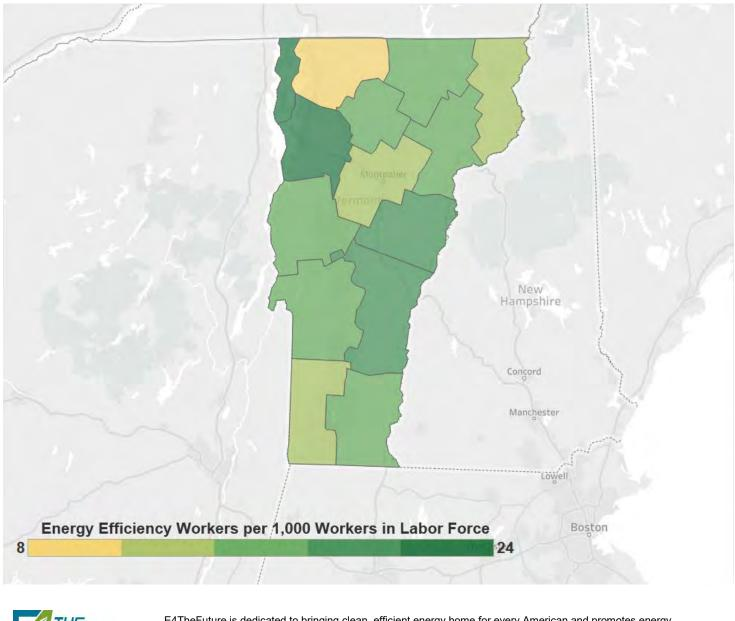
Congressional		Metropolitan Areas		
District	Jobs		Area	Jobs
1	10,939		Burlington-South Burlington	3,389
			Rural	7,550





	State Upper House									
District	Jobs	District	Jobs	District	Jobs	District	Jobs			
ADD	866	CHI	2,176	ORA	368	WSR	944			
BEN	760	E-O	595	RUT	1,055					
CAL	901	FRA	534	WAS	773					
CGI	731	LAM	398	WDM	838					

			State Lowe	er House			
District	Jobs	District	Jobs	District	Jobs	District	Jobs
A-1	178	C71	332	LM2	299	W-1	370
A-2	112	C81	297	LMW	14	W-3	347
A-3	178	C83	21	0-1	218	W-5	66
A-4	280	C91	-	0-2	98	W-6	38
A-R	125	CA1	210	0-C	91	WA1	372
B-1	241	CA2	63	O-L	21	WA5	52
B-3	143	CA4	129	OLC	35	WA6	7
B-4	129	CAW	121	OR1	459	WA7	400
B-R	199	E-C	56	OR2	17	WAC	77
C-1	151	ECO	91	OWA	142	WBW	76
C10	185	F-1	270	R-1	119	WIB	59
C-2	432	F-2	45	R-2	63	Y-1	273
C-3	105	F-4	161	R-3	23	Y-2	185
C41	70	F-5	24	R-4	454	Y31	28
C51	96	F-6	73	R-6	63	Y41	32
C61	70	F-7	10	R-B	75	YO2	96
C62	519	GIC	105	R-W	233	Y-R	133
C67	380	LM1	139	RW2	161		





E4TheFuture is dedicated to bringing clean, efficient energy home for every American and promotes energy solutions to advance climate protection and economic fairness. Visit <u>www.E4TheFuture.org</u>

E2 is a national, nonpartisan group of business leaders, investors and others who advocate for smart policies that are good for the environment and good for the economy. Visit <u>www.e2.org</u>

BW Research Partnership is a full-service, economic and workforce research consulting firm with offices in Carlsbad, California and Wrentham, Massachusetts. It is the nation's leading provider of accurate, comprehensive energy and clean energy research studies. Visit <u>www.bwresearch.com</u>

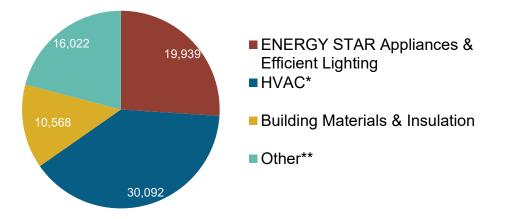
VIRGINIA Energy Efficiency Jobs in America



What are EE Jobs?

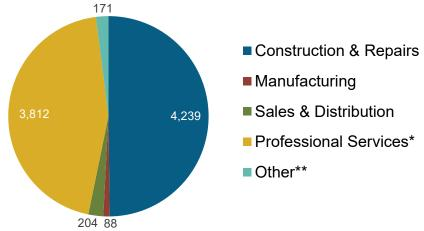
Delivery of goods and services that lower energy use by improving technologies, appliances, buildings, and energy systems.

Jobs by Sector



*Heating, Ventilation, Air Conditioning of higher than standard efficiency/renewable heating & cooling **Other such as energy audits, building certifications, and software services

Firms by Supply Chain



*Professional services includes finance/accounting, architecture, engineering, R&D, etc. **Other such as maintenance, and business and nonprofit organizations In Virginia, EE Jobs Comprise:

of All Construction Jobs

42% of All Energy Sector Jobs

7% of Virginia residents employed in EE are **Veterans**

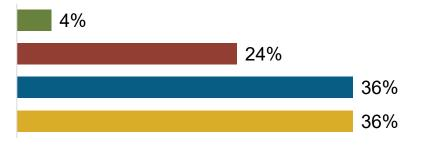
Presented by:



8,513 Energy Efficiency Businesses

Firm Size

- 100 or more employees
 - 20 to 99 employees
 - 6 to 19 employees
 - 1 to 5 employees



Jobs

1,132

2,716

716

1,137

821

2,220 12,773 3,067 14,483

28,780 1,083 7,692

Where are EE Jobs?

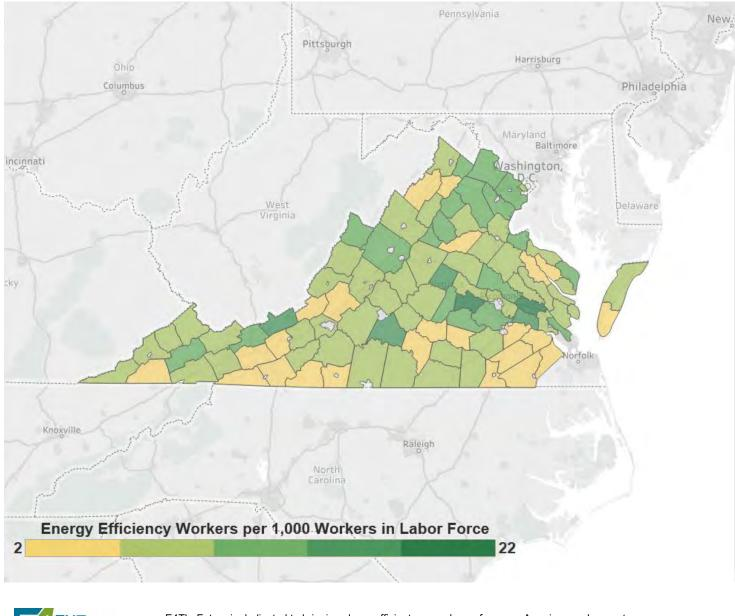
Congr	essional	Metropolitan Areas
District	Jobs	Area
1	8,462	Blacksburg-Christiansburg-Radford
2	7,581	Charlottesville
3	7,269	Danville
4	5,896	Harrisonburg
5	9,459	Kingsport-Bristol-Bristol
6	5,991	Lynchburg
7	5,036	Richmond
8	9,948	Roanoke
9	4,062	Virginia Beach-Norfolk-Newport News
10	11,522	Washington-Arlington-Alexandria
11	1,396	Winchester
		Rural





	State Upper House									
District	Jobs	District	Jobs	District	Jobs	District	Jobs			
1	3,126	11	988	21	1,346	31	5,828			
2	1,047	12	954	22	1,607	32	3,253			
3	1,071	13	4,499	23	443	33	-			
4	2,990	14	1,428	24	2,462	34	3,155			
5	3,377	15	2,464	25	1,975	35	1,374			
6	755	16	11	26	1,034	36	681			
7	2,961	17	2,013	27	2,449	37	404			
8	1,215	18	636	28	1,588	38	1,098			
9	4,492	19	3,745	29	1,023	39	-			
10	3,818	20	579	30	3,643	40	1,090			

State Lower House									
District	Jobs	District	Jobs	District	Jobs	District	Jobs		
1	463	26	35	51	-	76	710		
2	999	27	2,580	52	23	77	114		
3	630	28	808	53	-	78	511		
4	582	29	767	54	821	79	1,578		
5	590	30	388	55	1,635	80	68		
6	431	31	1,057	56	1,107	81	1,215		
7	991	32	1,249	57	1,135	82	-		
8	1,082	33	193	58	284	83	1,185		
9	1,062	34	3,951	59	500	84	-		
10	2,272	35	2,287	60	420	85	-		
11	1,539	36	1,669	61	693	86	-		
12	91	37	562	62	1,303	87	-		
13	1,806	38	1,635	63	261	88	11		
14	636	39	1,641	64	1,057	89	148		
15	976	40	386	65	68	90	-		
16	204	41	170	66	68	91	954		
17	102	42	212	67	899	92	272		
18	1,319	43	454	68	2,184	93	738		
19	783	44	193	69	1,747	94	1,377		
20	1,135	45	2,217	70	-	95	-		
21	3,954	46	-	71	250	96	173		
22	1,106	47	1,700	72	593	97	493		
23	159	48	579	73	-	98	443		
24	388	49	-	74	693	99	631		
25	1,630	50	79	75	250	100	266		





E4TheFuture is dedicated to bringing clean, efficient energy home for every American and promotes energy solutions to advance climate protection and economic fairness. Visit <u>www.E4TheFuture.org</u>

E2 is a national, nonpartisan group of business leaders, investors and others who advocate for smart policies that are good for the environment and good for the economy. Visit <u>www.e2.org</u>

BW Research Partnership is a full-service, economic and workforce research consulting firm with offices in Carlsbad, California and Wrentham, Massachusetts. It is the nation's leading provider of accurate, comprehensive energy and clean energy research studies. Visit <u>www.bwresearch.com</u>

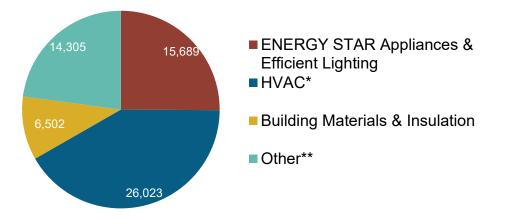
WASHINGTON Energy Efficiency Jobs in America



What are EE Jobs?

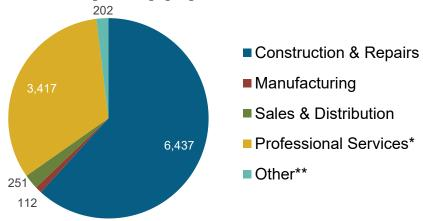
Delivery of goods and services that lower energy use by improving technologies, appliances, buildings, and energy systems.

Jobs by Sector



*Heating, Ventilation, Air Conditioning of higher than standard efficiency/renewable heating & cooling **Other such as energy audits, building certifications, and software services

Firms by Supply Chain



*Professional services includes finance/accounting, architecture, engineering, R&D, etc. **Other such as maintenance, and business and nonprofit organizations

In Washington, EE Jobs Comprise:

of All Construction Jobs

42% of All Energy Sector Jobs

17% of Washington residents employed in EE are **Veterans**

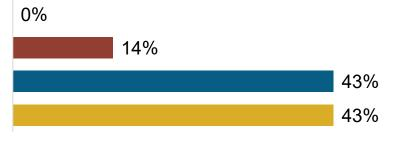
Presented by:



10,420 Energy Efficiency Businesses

Firm Size

- 100 or more employees
 - 20 to 99 employees
 - 6 to 19 employees
 - 1 to 5 employees



Where are EE Jobs?

Congressional						
District	Jobs					
1	10,662		в			
2	5,156		В			
3	6,170		κ			
4	4,650		L			
5	5,820		L			
6	7,249		Μ			
7	11,164		0			
8	6,092		Ρ			
9	2,792		S			
10	2,764		S			
			w			

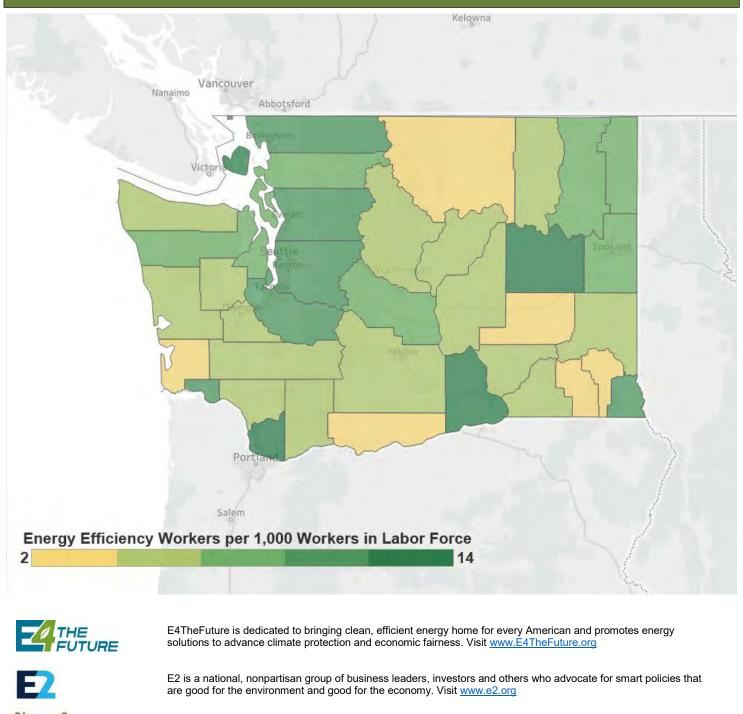
Metropolitan Areas								
Area	Jobs							
Bellingham	2,124							
Bremerton-Silverdale	2,248							
Kennewick-Richland-Pasco	1,707							
Lewiston	144							
Longview	746							
Mount Vernon-Anacortes	1,010							
Olympia	2,270							
Portland-Vancouver-Beaverton	4,105							
Seattle-Tacoma-Bellevue	34,088							
Spokane	4,900							
Wenatchee	1,002							
Yakima	1,545							
Rural	6,629							





			State Uppe	r House				
District	Jobs	District	Jobs	District	Jobs	0	District	Jobs
1	2,850	14	1,606	27	1,587		40	1,788
2	1,530	15	115	28	803		41	3,366
3	3,142	16	191	29	390		42	734
4	1,086	17	2,321	30	1,373		43	1,186
5	2,325	18	719	31	92		44	-
6	467	19	1,538	32	626		45	1,457
7	841	20	1,362	33	337		46	275
8	1,415	21	1,385	34	688		47	-
9	1,120	22	535	35	498		48	-
10	2,371	23	1,981	36	4,666		49	613
11	3,603	24	1,022	37	1,833			
12	1,197	25	1,234	38	1,285			
13	1,025	26	928	39	1,010			

	State Lower House							
District	Jobs	District	Jobs	District	Jobs	District	Jobs	
1	2,868	14	1,617	27	1,597	40	1,800	
2	1,540	15	115	28	808	41	3,387	
3	3,162	16	192	29	-	42	739	
4	1,093	17	2,335	30	1,382	43	1,193	
5	2,339	18	724	31	92	44	-	
6	470	19	1,547	32	630	45	1,466	
7	847	20	1,371	33	339	46	277	
8	1,424	21	1,393	34	693	47	-	
9	1,127	22	539	35	501	48	-	
10	2,386	23	1,994	36	4,696	49	617	
11	3,626	24	1,029	37	1,845			
12	1,204	25	1,242	38	1,293			
13	1,032	26	933	39	1,016			



BW Research Partnership is a full-service, economic and workforce research consulting firm with offices in Carlsbad, California and Wrentham, Massachusetts. It is the nation's leading provider of accurate, comprehensive energy and clean energy research studies. Visit <u>www.bwresearch.com</u>

Data Source: Unless otherwise stated, all data are from the 2018 U.S. Energy and Employment Report, May 2018, by NASEO and EFI (see pages 15-17 for methodology details). This methodology -- adopted by the U.S. Dept. of Energy for its 2017 U.S. Energy and Employment Report, approved by the Office of Management and Budget and grounded on data collected by the Bureau of Labor Statistics -- provides the broadly accepted best accounting of all U.S. energy workers.

RESEARCH

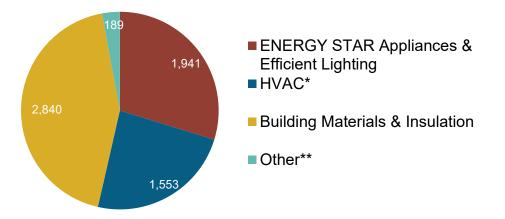
West Virginia Energy Efficiency Jobs in America



What are EE Jobs?

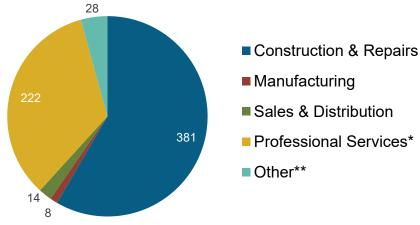
Delivery of goods and services that lower energy use by improving technologies, appliances, buildings, and energy systems.

Jobs by Sector



*Heating, Ventilation, Air Conditioning of higher than standard efficiency/renewable heating & cooling **Other such as energy audits, building certifications, and software services

Firms by Supply Chain



*Professional services includes finance/accounting, architecture, engineering, R&D, etc. **Other such as maintenance, and business and nonprofit organizations In West Virginia, EE Jobs Comprise:

of All Construction Jobs

of All Energy Sector Jobs

17% of West Virginia residents employed in EE are **Veterans**

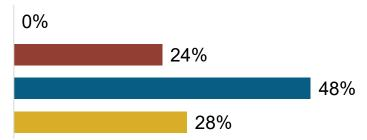
Presented by:



652 Energy Efficiency Businesses

Firm Size

- 100 or more employees
 - 20 to 99 employees
 - 6 to 19 employees
 - 1 to 5 employees



Where are EE Jobs?

Congressional					
District	Jobs				
1	2,576				
2	2,293				
3	1,655				

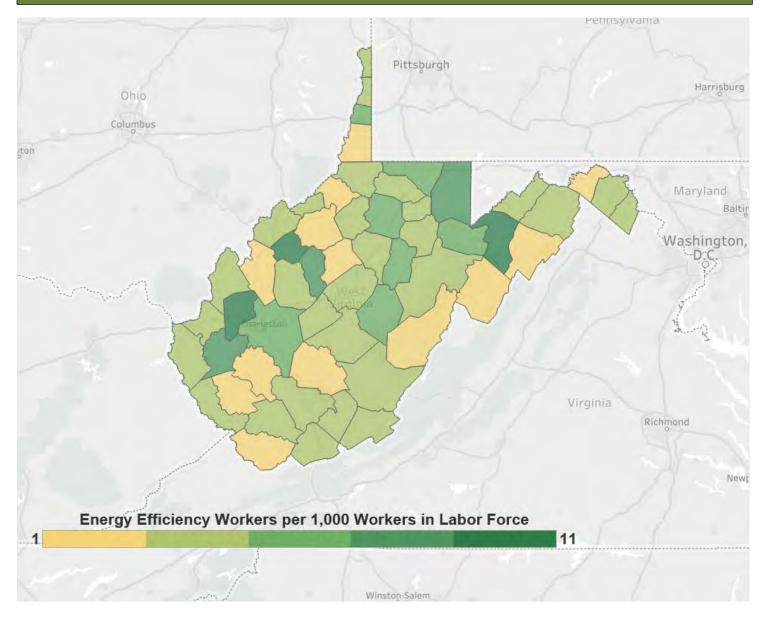
Metropolitan Areas	
Area	Jobs
Charleston	1,056
Cumberland	61
Hagerstown-Martinsburg	339
Huntington-Ashland	380
Morgantown	452
Parkersburg-Marietta-Vienna	364
Washington-Arlington-Alexandria	1,208
Weirton-Steubenville	136
Wheeling	278
Winchester	85
Rural	2,164





State Upper House							
District	Jobs	District	Jobs	District	Jobs	District	Jobs
1	465	11	424	21	-	31	-
2	881	12	464	22	-	32	-
3	482	13	33	23	-	33	-
4	502	14	277	24	-	34	-
5	400	15	426	25	-		
6	292	16	270	26	-		
7	142	17	28	27	-		
8	804	18	-	28	-		
9	372	19	-	29	-		
10	261	20	-	30	-		
-			-	-			

	State Lower House							
District	Jobs	District	Jobs	District	Jobs	District	Jobs	
1	139	28	294	55	58	82	-	
2	257	29	33	56	30	83	-	
3	23	30	-	57	75	84	-	
4	101	31	40	58	122	85	-	
5	31	32	142	59	155	86	-	
6	60	33	40	60	114	87	-	
7	40	34	52	61	27	88	-	
8	158	35	708	62	-	89	-	
9	262	36	134	63	57	90	-	
10	-	37	1	64	-	91	-	
11	159	38	-	65	104	92	-	
12	14	39	11	66	14	93	-	
13	125	40	-	67	1	94	-	
14	169	41	21	68	-	95	-	
15	55	42	131	69	-	96	-	
16	312	43	162	70	-	97	-	
17	58	44	131	71	-	98	-	
18	3	45	1	72	-	99	-	
19	68	46	77	73	-	100	-	
20	83	47	188	74	-			
21	18	48	428	75	-			
22	48	49	183	76	-			
23	16	50	10	77	-			
24	28	51	304	78	-			
25	123	52	80	79	-			
26	91	53	13	80	-			
27	26	54	111	81	-			





RESEARCH

E4TheFuture is dedicated to bringing clean, efficient energy home for every American and promotes energy solutions to advance climate protection and economic fairness. Visit <u>www.E4TheFuture.org</u>

E2 is a national, nonpartisan group of business leaders, investors and others who advocate for smart policies that are good for the environment and good for the economy. Visit <u>www.e2.org</u>

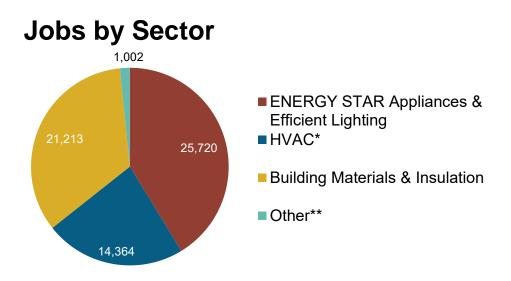
BW Research Partnership is a full-service, economic and workforce research consulting firm with offices in Carlsbad, California and Wrentham, Massachusetts. It is the nation's leading provider of accurate, comprehensive energy and clean energy research studies. Visit <u>www.bwresearch.com</u>

Wisconsin Energy Efficiency Jobs in America



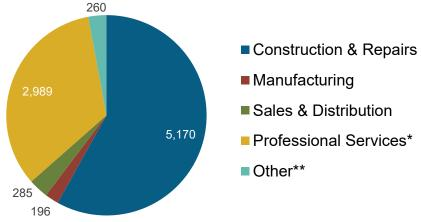
What are EE Jobs?

Delivery of goods and services that lower energy use by improving technologies, appliances, buildings, and energy systems.



*Heating, Ventilation, Air Conditioning of higher than standard efficiency/renewable heating & cooling **Other such as energy audits, building certifications, and software services

Firms by Supply Chain



*Professional services includes finance/accounting, architecture, engineering, R&D, etc. **Other such as maintenance, and business and nonprofit organizations In Wisconsin, EE Jobs Comprise:

25% of All Construction Jobs

42% of All Energy Sector Jobs

3% of Wisconsin residents employed in EE are **Veterans**

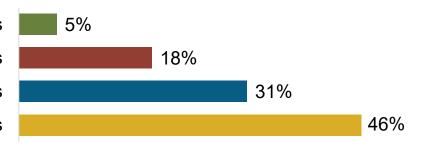
Presented by:



8,900 Energy Efficiency Businesses

Firm Size

- 100 or more employees
 - 20 to 99 employees
 - 6 to 19 employees
 - 1 to 5 employees



Where are EE Jobs?

Congressional					
District	Jobs				
1	9,012				
2	8,873				
3	7,884				
4	7,352				
5	6,438				
6	8,466				
7	8,097				
8	6,177				

Metropolitan Areas	
Area	Jobs
Appleton	2,633
Chicago-Naperville-Joliet	1,657
Duluth	283
Eau Claire	1,737
Fond du Lac	1,031
Green Bay	3,239
Janesville	1,367
La Crosse	1,201
Madison	7,220
Milwaukee-Waukesha-West Allis	16,836
Minneapolis-St. Paul-Bloomington	1,646
Oshkosh-Neenah	1,737
Racine	1,793
Sheboygan	1,082
Wausau	1,423
Rural	17,413

I am the weatherization operations specialist.

Daliska Smith, Social Development Commission, Shorewood, WI

Energy efficiency: America's Job-creation powerhouse

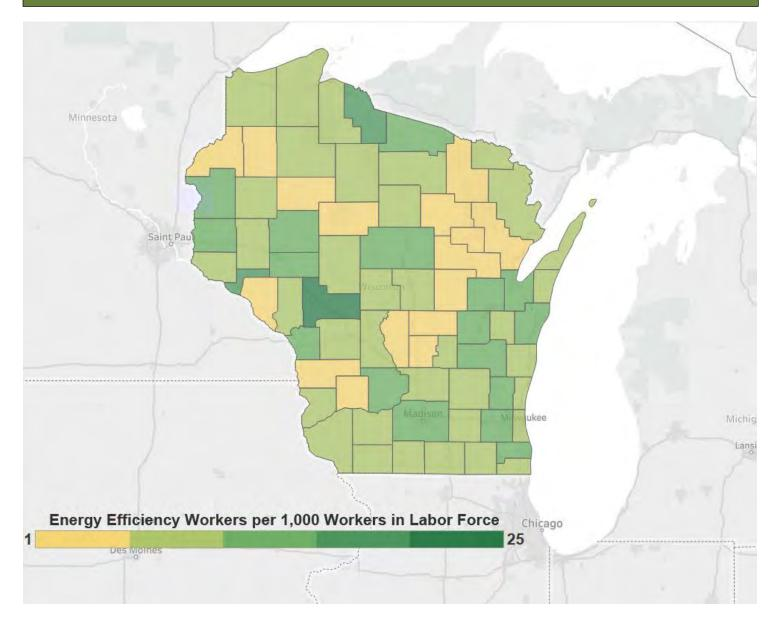




	State Upper House							
District	Jobs	District	Jobs	District	Jobs	District	Jobs	
1	3,838	11	3,508	21	2,501	31	731	
2	2,971	12	3,518	22	274	32	1,624	
3	1,796	13	2,447	23	2,855	33	610	
4	2,193	14	2,240	24	1,649			
5	4,265	15	754	25	2,010	-		
6	1,519	16	2,935	26	2,182	-		
7	891	17	2,218	27	365	-		
8	3,338	18	1,782	28	491			
9	1,308	19	1,371	29	674			
10	2,220	20	971	30	251			

State Lower House	State	Lower	House
-------------------	-------	-------	-------

District	Jobs	District	Jobs	District	Jobs	District	Jobs
1	1,119	28	1,074	55	1,359	82	228
2	1,622	29	712	56	11	83	263
3	1,096	30	434	57	-	84	-
4	1,600	31	2,160	58	560	85	320
5	594	32	720	59	91	86	-
6	777	33	629	60	320	87	354
7	937	34	1,542	61	1,384	88	148
8	860	35	1,371	62	1,106	89	103
9	-	36	605	63	11	90	-
10	1,279	37	1,770	64	274	91	-
11	731	38	300	65	-	92	468
12	183	39	377	66	-	93	263
13	2,887	40	698	67	1,165	94	1,384
14	640	41	777	68	1,142	95	-
15	739	42	765	69	548	96	240
16	1,519	43	331	70	1,283	97	416
17	-	44	-	71	354	98	23
18	-	45	423	72	11	99	171
19	-	46	487	73	651		1
20	480	47	2,242	74	822		
21	411	48	206	75	537		
22	1,519	49	801	76	1,234		
23	1,165	50	709	77	308		
24	654	51	708	78	640		
25	183	52	811	79	80		
26	920	53	971	80	228		
27	206	54	-	81	57		





E4TheFuture is dedicated to bringing clean, efficient energy home for every American and promotes energy solutions to advance climate protection and economic fairness. Visit <u>www.E4TheFuture.org</u>

E2 is a national, nonpartisan group of business leaders, investors and others who advocate for smart policies that are good for the environment and good for the economy. Visit <u>www.e2.org</u>

BW Research Partnership is a full-service, economic and workforce research consulting firm with offices in Carlsbad, California and Wrentham, Massachusetts. It is the nation's leading provider of accurate, comprehensive energy and clean energy research studies. Visit <u>www.bwresearch.com</u>

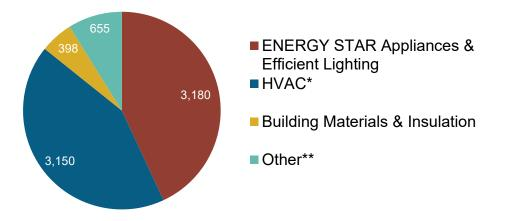
Wyoming Energy Efficiency Jobs in America



What are EE Jobs?

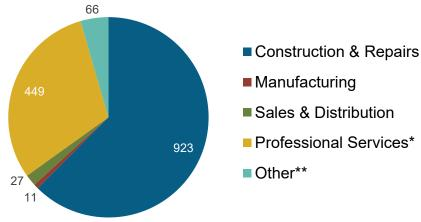
Delivery of goods and services that lower energy use by improving technologies, appliances, buildings, and energy systems.

Jobs by Sector



*Heating, Ventilation, Air Conditioning of higher than standard efficiency/renewable heating & cooling **Other such as energy audits, building certifications, and software services

Firms by Supply Chain



*Professional services includes finance/accounting, architecture, engineering, R&D, etc. **Other such as maintenance, and business and nonprofit organizations In Wyoming, EE Jobs Comprise:

31% of All **Construction** Jobs

17% of All Energy Sector Jobs

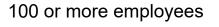
12% of Wyoming residents employed in EE are **Veterans**

Presented by:

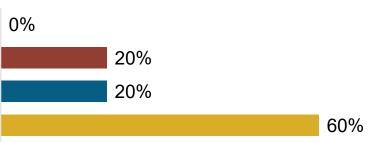


1,476 Energy Efficiency Businesses

Firm Size



- 20 to 99 employees
 - 6 to 19 employees
 - 1 to 5 employees



Where are EE Jobs?

Congressional		Metropolitan Areas		
District	Jobs	Are	a Jobs	
1	7,382	Casper	1,341	
		Cheyenne	9 1,182	
		Rural	4,859	





State Upper House											
District	Jobs	District	Jobs	District	Jobs						
1	605	11	882	21	509						
2	212	12	85	22	93						
3	114	13	-	23	8						
4	958	14	178	24	-						
5	-	15	76	25	161						
6	195	16	694	26	178						
7	-	17	34	27	924						
8	-	18	534	28	-						
9	365	19	85	29	42						
10	8	20	382	30	59						

State Lower House												
District	Jobs	District	Jobs		District	Jobs	District	Jobs				
1	79	16	456		31	-	46	-				
2	215	17	439		32	17	47	84				
3	523	18	42		33	160	48	-				
4	76	19	76		34	-	49	-				
5	-	20	143		35	920	50	17				
6	34	21	118		36	-	51	17				
7	954	22	117		37	338	52	8				
8	-	23	34		38	8	53	177				
9	-	24	338		39	-	54	-				
10	211	25	177		40	93	55	-				
11	-	26	84		41	473	56	-				
12	-	27	68		42	-	57	-				
13	363	28	312		43	-	58	42				
14	8	29	-		44	-	59	-				
15	93	30	68		45	-	60	-				

