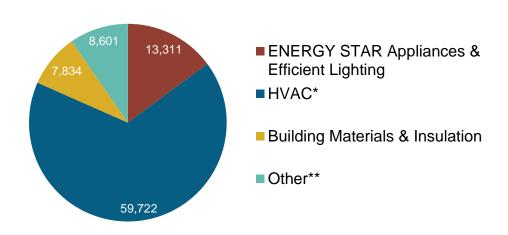
# Illinois Energy Efficiency Jobs in America



### What are EE Jobs?

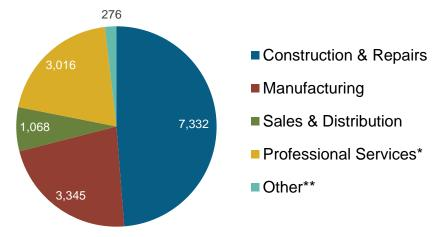
Delivery of goods and services that lower energy use by improving technologies, appliances, buildings, and energy systems.

## **Jobs by Sector**



<sup>\*</sup>Heating, Ventilation, Air Conditioning of higher than standard efficiency/renewable heating & cooling \*\*Other such as energy audits, building certifications, and software services

## Firms by Supply Chain



<sup>\*</sup>Professional services includes finance/accounting, architecture, engineering, R&D, etc.

In Illinois, EE Jobs Comprise:

18% of All Construction Jobs

29% of All Energy Sector Jobs

6%
of Illinois residents
employed in EE are
Veterans

Presented by:

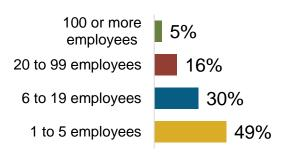


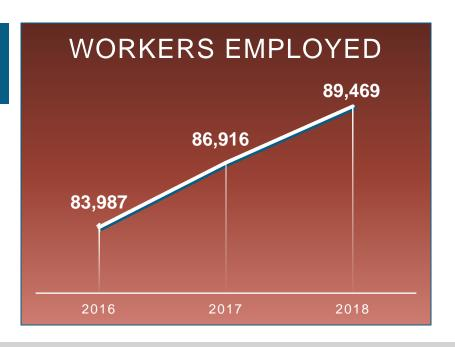


<sup>\*\*</sup>Other such as maintenance, and business and nonprofit organizations

## 15,037 Energy Efficiency Businesses

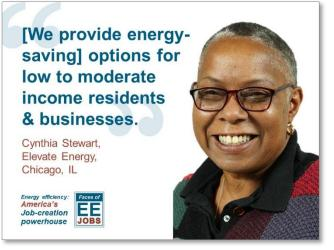
#### Firm Size





#### Where are EE Jobs?

Congressional		Metropolitan Areas	
District	Jobs	Area	Jobs
1	5,197	Bloomington-Normal	930
2	2,148	Cape Girardeau-Jackson	14
3	4,027	Champaign-Urbana	1,438
4	4,179	Chicago-Naperville-Joliet	62,708
5	7,526	Danville	515
6	10,700	Davenport-Moline-Rock Island	1,343
7	12,262	Decatur	717
8	3,049	Kankakee-Bradley	622
9	4,305	Peoria	2,652
10	4,368	Rockford	2,306
11	2,865	Springfield	1,786
12	5,234	St. Louis	4,456
13	5,414	Rural	9,981
14	2,820		





15

16

17

18



3,654

4,803

4,352

2,566