

What are EE Jobs?

Jobs that deliver goods and services that lower energy use by improving energy efficiency – with a focus on appliances, buildings, data systems, financing, new technologies, and more.

What do EE workers do?

- Manufacture and install high efficiency systems, controls, windows, insulation and ENERGY STAR-certified appliances and products in existing and new homes, commercial & industrial buildings.
- **Design and construct** high performance buildings such as those earning LEED certification.
- Upgrade and repair heating, air conditioning and ventilation (HVAC) and water heating equipment.
- Educate property owners and managers on building improvements to unlock savings for businesses, homeowners, schools, states, municipalities, military bases and more.
- Analyze building data using software to maximize energy savings through targeted performance improvements and behavioral changes.
- Review and approve loans to finance energy savings performance contracts to improve the comfort, health and operational costs of buildings.

How does EE compare in Hawaii?

Energy Efficiency is the second largest energy sector in Hawaii.



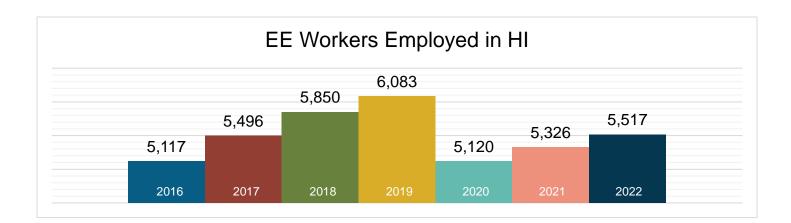
TDS = Transmission, Distribution & Storage EPG = Electric Power Generation

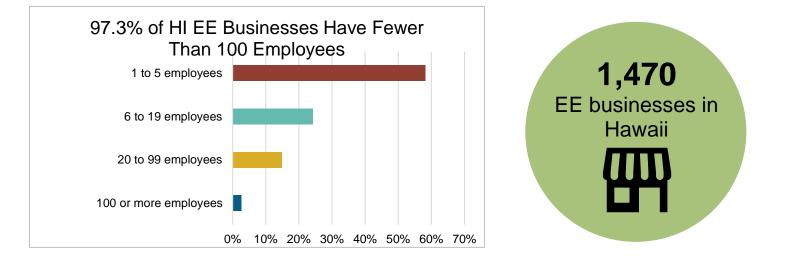
Nuclear (EPG & Fuels) = <10

*Includes other energy subsectors such as corn ethanol, woody biomass, large hydropower, and others.

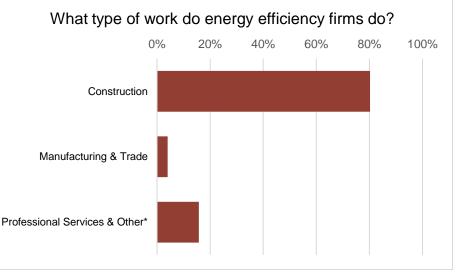


What does EE look like in Hawaii?



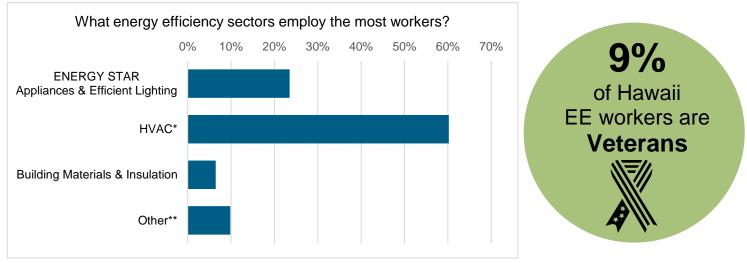






*Professional services include finance/accounting, architecture, engineering, R&D, etc. and other includes maintenance, and business and nonprofit organizations.

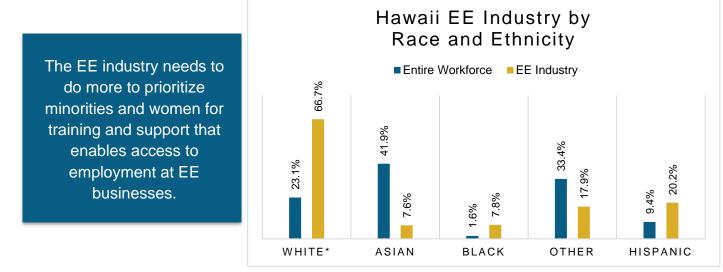




*Heating, Ventilation, Air Conditioning of higher than standard efficiency/renewable heating & cooling **Other such as energy audits, building certifications, and software services

How is EE doing on diversity in Hawaii?

Demographic data is critical to measure progress in expanding the diversity of the EE industry. A more inclusive industry that reflects the communities it serves is a stronger one that better meets the needs of all U.S. residents. Promoting diversity in hiring is key to maintaining a future workforce of qualified professionals and ensuring all Hawaii communities are represented in the EE sector.



*Includes non-Hispanic and Hispanic whites.



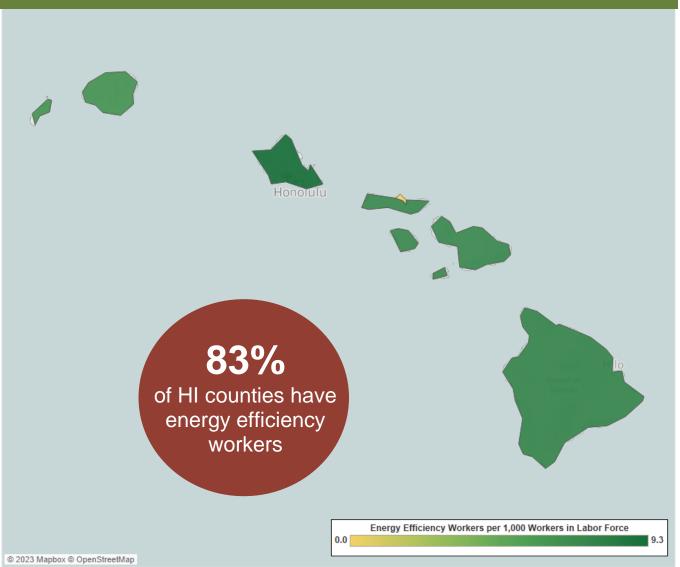
Note: The U.S. Bureau of Labor Statistics (BLS) only includes two genders in their survey. Non-binary gender data is missing from this document due to this limitation.



3

Energy Efficiency Jobs are Everywhere





Congre	essional	Metropolitan Areas			
District	Jobs	Area	Jobs		
1	3,868	Honolulu	4,208		
2	1,649	Rural	1,308		



State Senate								
District	Jobs		District	Jobs		District	Jobs	
1	233		11	925		21	28	
2	41		12	<10		22	25	
3	230		13	167		23	101	
4	125		14	399		24	110	
5	260		15	1,618		25	11	
6	177		16	67				
7	89		17	169				
8	234		18	79				
9	249		19	33				
10	71		20	77				

State House of Representatives								
District	Jobs		District	Jobs		District	Jobs	
1	319		18	121		35	173	
2	<10		19	63	1	36	86	
3	40		20	<10		37	<10	
4	<10		21	70		38	<10	
5	233		22	2,499		39	108	
6	<10		23	29		40	<10	
7	30		24	<10		41	<10	
8	260		25	166		42	<10	
9	<10		26	<10		43	27	
10	160		27	<10		44	<10	
11	14		28	283		45	36	
12	65		29	<10		46	<10	
13	21		30	214		47	88	
14	65		31	<10		48	<10	
15	136		32	<10		49	108	
16	28		33	<10		50	<10	
17	60		34	<10		51	10	





E4TheFuture is dedicated to bringing clean, efficient energy home for every American and promotes energy solutions to advance climate protection and economic fairness. Visit <u>www.E4TheFuture.org.</u>

E2 is a national, nonpartisan group of business leaders, investors and others who advocate for smart policies that are good for the environment and good for the economy. Visit <u>www.e2.org.</u>

BW Research Partnership is a full-service, economic and workforce research consulting firm with offices in Carlsbad, California and Wrentham, Massachusetts. It is the nation's leading provider of accurate, comprehensive energy and clean energy research studies. Visit <u>www.bwresearch.com</u>.

Data Source: Except for county data on page 4, all data are from the U.S. Energy and Employment Report, June 2023, by the U.S. Department of Energy (see Appendix B for methodology details). This methodology -- adopted by the U.S. Dept. of Energy for its 2017 U.S. Energy and Employment Report, approved by the Office of Management and Budget and grounded on data collected by the Bureau of Labor Statistics -- provides the broadly accepted best accounting of all U.S. energy workers.

For questions on E4TheFuture analyses please email: policy@e4thefuture.org



6